

Switch Mode Power Supplies Single Output AC/DC Power Supply with PFC

ABU125-360

Description:

The ABU125-360 is a single output power supply. This power supply is designed for a wide variety applications where high reliability is desired, including applications for the industrial and telecommunications markets. Excellent performance specifications are provided, together with compliance to European EMC (EN55022, Class B and EN61000-3-2), and Low Voltage directive (TUV EN60950).

Specifications (@25C)

Input Characteristics:

Input Voltage: 90-264VAC, 127-373VDC

Input Frequency Range: 47-63Hz

 Input Current:
 1.6A @ 115VAC, 0.8A @ 230VAC typ.

 Max Inrush Current:
 30A@115VAC, 60A@230VAC at cold start

 Power Factor:
 >0.95/230VAC, >0.98/115VAC at full load

Leakage Current: <2.4mA/240Vac

Output Characteristics:

Output Voltage: 36VDC±2.0%Vdc

 Output Current (15CFM FAN):
 0-3.5A

 Output Current (Convection):
 0-2.8A

 Output Power(15CFM FAN):
 126W

 Output Power(Convection):
 100.8W

Adjustable Output Range: 34.2 – 37.8V. Output voltage can be adjusted at VR51

 Ripple & Noise¹:
 200mVp-p

 Load Regulation:
 ±1.0%

 Line Regulation:
 ±0.5%

 Efficiency:
 87.5%

 Start-up Time:
 1500ms/230VAC, 3000ms/115VAC, full load

 Rise-up Time:
 30ms/230VAC, 30ms/115VAC, full load

 Hold-up Time:
 14ms/230VAC, 14ms/115VAC, full load

Over Current Protection: 3.85 – 5.25A. Hiccup mode. Resets automatically once the fault condition is

removed.

Over Voltage Protection: 41.4 – 48.6VDC.

General Specifications:

Dimension (LxWxH): 127(5.0) x 76.2(3.0) x 27.0(1.05) mm (in)

Weight: 300g

Cooling: Natural Convection or FAN at 15CFM

Isolation Resistance: I/P—O/P, I/P—FG, O/P—FG: 500VDC/100M Ohms
Dielectric Strength: I/P—O/P:3KVAC; I/P—FG:1.5KVAC; O/P—FG:0.5KVAC

Warranty: 3 years

MTBF: 200K hrs. min. MIL-HDBK-217F (25°C)

Environmental Specifications:

Operating Temperature: -20° to 50°C at full load (Refer to output load derating curve)

Operating Humidity: 20 to 90% RH, non-condensing

Storage Temperature: -40 to 85°C

Storage Humidity: 10 to 95% RH, non-condensing

Temperature Drift: <0.04%/°C (0-50°C)

Vibration: 10-500Hz, 2G 10min/cycle, period of 60min, each X, Y & Z axis

EMC & Safety Specifications²:

EMI Emissions: Compliance to EN55022,CISPR22 Class B (Conducted & Radiated)

Harmonic Current: Compliance to EN61000-3-2, 3

EMS Immunity: Compliance to EN61000-4-2, 3-6, 8 & 11; EN55024 heavy, light

industry level, criteria A

Safety Approval: UL 60950-1, TUV EN60950-1 (insulation class -1)





Publish Date: December 4, 2013

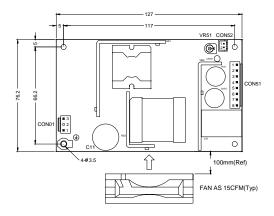
Ripple and noise are measured at 20MHz of bandwidth by using a 12" twisted-pair wire termination with a 0.1uF & 47uF parallel capacitors.

The power supply is considered a component which will be installed into a final equipment. The final equipment must be re-confirmed that it still meets EMC directives



Switch Mode Power Supplies Single Output AC/DC Power Supply with PFC

Outline Dimensions (mm):



NOTE:


- All I/O connection shall
 Follow specified Model Label.
- 2. Temp =+50°C (max) at full load.


20 Kg² 20 Max

Connections:

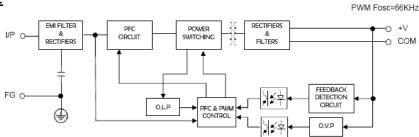
AC Input Connector (CON1)
JST B3P-VH or equivalent

	Assignment
P1	AC/N
Р	(N.C.)
P3	AC/L

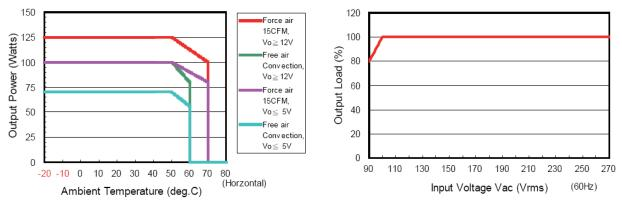




Block Diagram:



Derating Curve:



RoHS Compliance: As of manufacturing date February 2005, all standard products meet the requirements of 2011/65/EU, known as the RoHS initiative.

Web: www.TriadMagnetics.com Phone 951-277-0757 Fax 951-277-2757

460 Harley Knox Blvd. Perris, California 92571

Publish Date: December 4, 2013

^{*} Upon printing, this document is considered "uncontrolled". Please contact Triad Magnetics' website for the most current version.