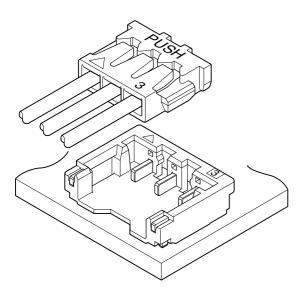


ACH CONNECTOR



1.2mm pitch/Disconnectable Crimp style connectors



This ACH connector is compact and low profile type, height: 1.4mm and width 4.3mm,1.2mm pitch wire-to-board connector.

- Top entry but side feed type
- Connector for DC power supply
- Corresponding to sucking nozzle of pick and place machine

Specifications -

• Current rating: 2A/2, 3-circuit AC, DC (AWG #28)

1.5A/4-circuit AC, DC (AWG #28)

Voltage rating: 50V AC, DC
Temperature range: -25°C to +85°C

(including temperature rise in applying

electrical current)

• Contact resistance: Initial value/10m Ω max.

After environmental testing/20m Ω max.

Insulation resistance: 100M Ω min.
 Withstanding voltage: 500V AC/minute

 Applicable wire: Conductor size/AWG #30 to #28 Insulation O.D./0.5 to 0.63mm

* RoHS compliant products are published.

* Refer to "General Instruction and Notice when using Terminals and Connectors" at the end of this catalog.

* Contact JST for details.

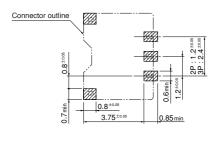
Standards-

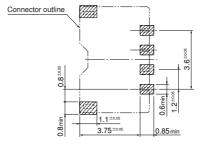
Recognized E60389

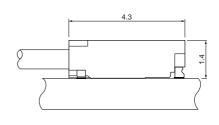
PC board layout (viewed from component side) and Assembly layout

<2, 3 circuits>

<4 circuits>



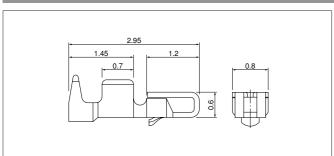




Note: 1. Tolerances are non-cumulative: ± 0.05 mm for all centers.

2. The dimensions above should serve as a guideline. Contact JST for details.

Contact



Model No.	Applicable wire		Insulation O.D. (mm)	O'ty / rool
	mm²	AWG#	ilisulation O.D. (IIIII)	Q ty / leel
SACH-003G-P0.2	0.05~0.08	30~28	0.5~0.63	30,000

Material and Finish

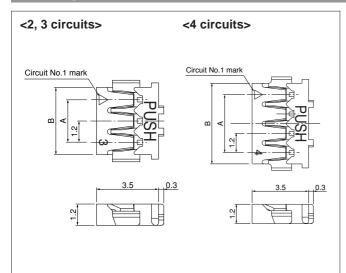
Copper alloy, nickel-undercoated, gold-plated

RoHS compliance

	Crimping	Applicator			
Contact	machine	Crimp applicator	Dies	Crimp applicator with dies	
SACH-003G-P0.2	AP-K2N	MKS-L-10-3	MK/SACH-003-02	APLMK SACH003-02	
		_	_	_	

ACH CONNECTOR

Housing



Oiit-	Model No.	Dimensio	Q'ty	
Circuits		Α	В	/ bag
2	ACHR-02V-S	1.2	2.6	1,000
3	ACHR-03V-S	2.4	3.8	1,000
4	ACHR-04V-A-S	3.6	5.0	1,000

Material

PBT, UL94V-0, natural (white)

RoHS compliance

As the color identification, <For reference>

the following alphabet shall be put in the underlined part.

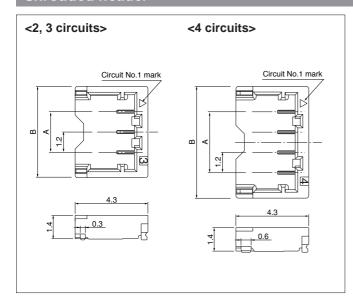
For availability, delivery and minimum order quantity, contact JST.

ACHR-02V-00

S...natural (white)

K…black

Shrouded header



Circuits	Model No.	Dimension	Q'ty		
		Α	В	/ bag	
2	BM02B-ACHSS-GAN-TF	1.2	4.2	4,500	
3	BM03B-ACHSS-GAN-TF	2.4	5.4	4,500	
4	BM04B-ACHSS-A-GAN-TF	3.6	6.6	4,500	

Material and Finish

Contact: Copper alloy, nickel-undercoated, gold-plated (nickel-stripe) Housing: Heat resisting resin, UL94V-0, natural (ivory) Solder tab: Copper alloy, copper-undercoated, tin-plated (reflow treatment)

RoHS compliance This product displays (LF)(SN) on a label. <For reference> As the color identification,

the following alphabet shall be put in the underlined part.
For availability, delivery and minimum order quantity, contact JST.

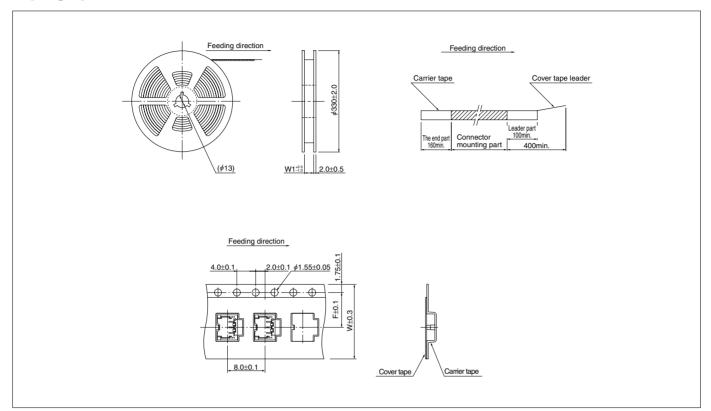
BM02B-ACHSS-GAN-TF

S...natural (ivory)

K...black

ACH CONNECTOR

Taping specifications -



Circuita	Dimensions (mm)		Reel dimensions (mm)	Q'ty /	
Circuits	F	W	W1	reel	
2	5.5	12.0	13.5	4,500	
3, 4	7.5	16.0	17.5	4,500	

Note:

- Specifications conform to JIS C 0806. The tape width, connector loading recess square hole dimensions, etc. are determined by the number of circuits and external shape of the connector to be loaded.
- 2. Specifications are subject to change without prior notice.