

Ferrite Components for the Electronics Industry

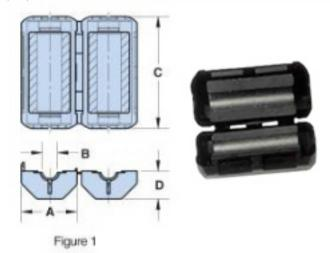
Fair-Rite Products Corp. PO Box J,One Commercial Row, Wallkill, NY 12589-0288 Phone: (888) 324-7748 www.fair-rite.com

Fair-Rite Product's Catalog Part Data Sheet, 0431177081 Printed: 2014-05-13









Part Number: 0431177081

Frequency Range: Lower & Broadband Frequencies 1-300 MHz (31 material)

Description: 31 SPLIT ROUND CABLE ASSEMBLY

Application: Suppression Components

Where Used: Cable Component

Part Type: Round Cable Snap-Its

## **Mechanical Specifications**

Weight: 308.000(g)

## Part Type Information

Round cable snap-its can easily accommodate round cables or bundled wires with diameters from 2.5 mm (.100") to 25.4 mm (1.000"). These assemblies are available in four ferrite material classes to suppress differential or common-mode conducted EMI from 1 MHz into the GHz region. The polypropylene cases are meeting the RoHS restrictions of hazardous substances and have a flammability rating of UL94 V-0.

- -Round cable snap-it assemblies are controlled for impedances only. Minimum impedance values are specified for the + marked frequencies. The minimum impedance is typically the listed impedance less 20%.
- -Single turn impedance tests for the 31, 43, 44 and 46 material are performed on the 4193A Vector Impedance Analyzer. The 61 material parts are tested on the 4291A RF Impedance Analyzer and 75 material parts are tested on the 4285A LCR Meter. Cores are tested with the shortest practical wire length.
- -Many of the snap-it parts have round core equivalents. See Round Cable EMI Suppression Cores section of our catalog.
- -'B' Dimension is the core Dimension.
- -Round Cable Snap-it Kits are available for each of the four suppression materials. 31 Snap-lt Kit (0199000030), 43 Snap-lt Kit (0199000031), 46 Core and Snap-lt Kit (0199000032) and 61 Snap-lt Kit (0199000033).
- -Explanation of Part Numbers: Digits 1 & 2 = product class and 3& 4 = material grade.



Fair-Rite Products Corp. PO Box J,One Commercial Row, Wallkill, NY 12589-0288 Phone: (888) 324-7748 www.fair-rite.com

Fair-Rite Product's Catalog Part Data Sheet, 0431177081 Printed: 2014-05-13









## **Mechanical Specifications**

Dim	mm	mm	nominal	inch
		tol	inch	misc.
А	56.40	-	2.220	-
В	25.65	1	1.010	-
С	42.95	1	1.690	-
D	27.45	1	1.080	-
E	•	1	-	-
F	•	1	-	-
G	•	1	-	-
Н	-		-	-
J	-		-	-
K	-	-	-	-

## **Electrical Specifications**

Typical Impedance ( $\Omega$ )			
1 MHz	45		
5 MHz	90		
10 MHz+	125		
25 MHz+	218		
100 MHz+	375		
250 MHz	340		

Electrical Properties	

### **Land Patterns**

V	W	Х	Υ	Z
-	-	-	-	-
-	-	-	-	-

## Winding Information

Turns	Wire	1st Wire	2nd Wire
Tested	Size	Length	Length
-	-	-	-

## **Reel Information**

Tape Width	Pitch	Parts 7 "	Parts 13 "	Parts 14 "
mm	mm	Reel	Reel	Reel
-	-	-	-	-

# Package Size

Pkg Size
-
(-)

#### Connector Plate

# Holes	# Rows
-	-

#### Legend

+ Test frequency

Preferred parts, the suggested choice for new designs, have shorter lead times and are more readily available.

The column H(Oe) gives for each bead the calculated dc bias field in oersted for 1 turn and 1 ampere direct current. The actual dc H field in the application is this value of H times the actual NI (ampere-turn) product. For the effect of the dc bias on the impedance of the bead material, see figures 18-23 in the application note How to choose Ferrite Components for EMI Suppression.

A 1/2 turn is defined as a single pass through a hole.

∠I/A - Core Constant

A<sub>e</sub>: Effective Cross-Sectional Area

 $A_{l}$  - Inductance Factor  $\left(\frac{L}{N^{2}}\right)$ 

I e: Effective Path Length

Ve: Effective Core Volume

NI - Value of dc Ampere-turns

N/AWG - Number of Turns/Wire Size for Test Coil



Fair-Rite Product's Catalog Part Data Sheet, 0431177081 Printed: 2014-05-13







# **Ferrite Material Constants**

0.25 cal/g/°C Specific Heat ..... 3.5 - 4.5 mW/cm - °C Thermal Conductivity ..... Coefficient of Linear Expansion ..... 8 - 10x10-6/°C Tensile Strength ..... 4.9 kgf/mm<sup>2</sup> Compressive Strength ..... 42 kgf/mm<sup>2</sup> 15x103 kgf/mm2 Young's Modulus ..... Hardness (Knoop)..... 650 Specific Gravity .....  $\approx 4.7 \text{ g/cm}^3$ The above quoted properties are typical for Fair-Rite MnZn and NiZn ferrites.

See next page for further material specifications.

# Fair-Rite Products Corp. Your Signal Solution®

Ferrite Components for the Electronics Industry Fair-Rite Products Corp. PO Box J,One Commercial Row, Wallkill, NY 12589-0288 Phone: (888) 324-7748 www.fair-rite.com

A MnZn ferrite designed specifically for EMI suppression applications from as low as 1 MHz up to 500 MHz. This material does not have the dimensional resonance limitations associated with conventional MnZn ferrite materials.

Round cable EMI suppression cores, round cable snap-its, flat cable EMI suppression cores, and flat cable snap-its are all available in 31 material.

Fair-Rite Product's Catalog Part Data Sheet, 0431177081

Printed: 2014-05-13



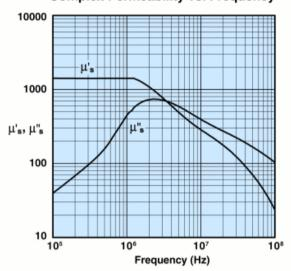




#### 31 Material Characteristics:

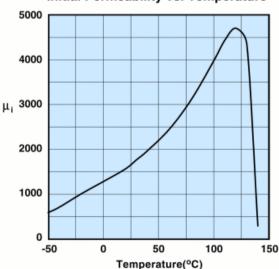
Property	Unit	Symbol	Value
Initial Permeability @ B < 10 gauss		$\mu_{i}$	1500
Flux Density	gauss	В	3400
@ Field Strength	oersted	н	5
Residual Flux Density	gauss	B,	2500
Coercive Force	oersted	H <sub>c</sub>	0.35
Loss Factor	10-6	tan δ/μ,	20
@ Frequency	MHz		0.1
Temperature Coefficient of Initial Permeability (20 -70°C)	%/°C		1.6
Curie Temperature	°C	T <sub>o</sub>	>130
Resistivity	Ωcm	ρ	3x10 <sup>3</sup>

#### Complex Permeability vs. Frequency



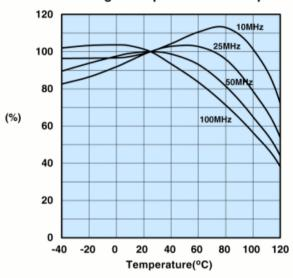
Measured on a 17/10/6mm toroid at 25°C using the HP 4284A and the HP 4291A.

#### Initial Permeability vs. Temperature



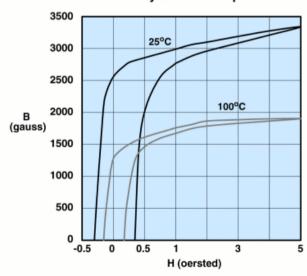
Measured on a 17/10/6mm toroid at 100kHz.

#### Percent of Original Impedance vs. Temperature




Measured on a 2631000301 using the HP4291A.

#### **Hysteresis Loop**



Measured on a 17/10/6mm toroid at 10kHz.



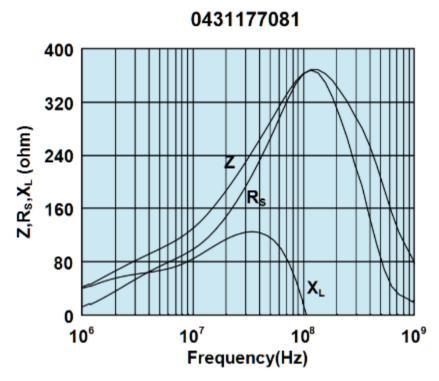
Fair-Rite Products Corp. PO Box J,One Commercial Row, Wallkill, NY 12589-0288 Phone: (888) 324-7748 www.fair-rite.com

Fair-Rite Product's Catalog Part Data Sheet, 0431177081 Printed: 2014-05-13

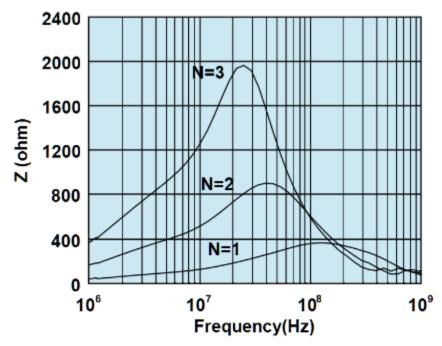








Impedance, reactance, and resistance vs. frequency.



Impedance vs. frequency with one, two, and three turns.