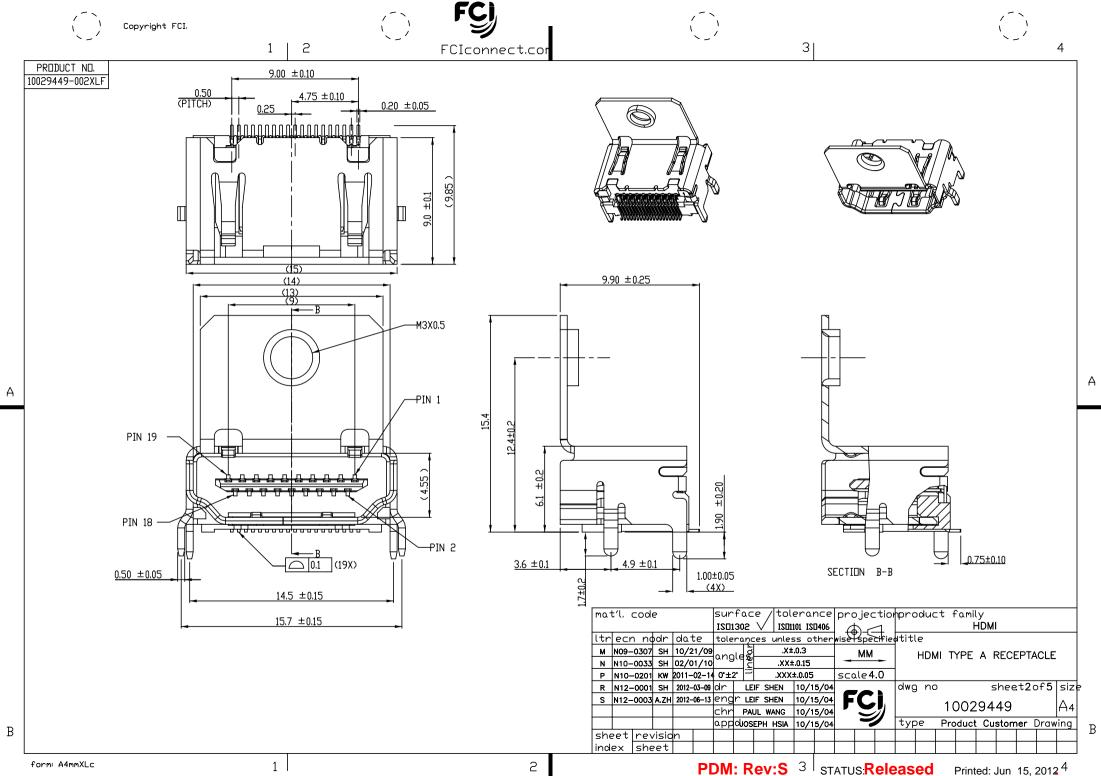


2 PDM: Rev:S 3 | STATUS: Released Printed: Jun 15, 2012 4



Printed: Jun 15, 2012 4

PRODUCT NO.	CONTACT AREA PLATING	SHIELD FIGURE	PACKING
10029449-001TLF	30u" GXT MINIMUM	WITHOUT FLANGE	TRAY
10029449-001RLF	30u'' GXT MINIMUM	WITHOUT FLANGE	TAPE AND REEL
10029449-101TLF	GOLD FLASH 3u" MIN	WITHOUT FLANGE	TRAY
10029449-101RLF	GOLD FLASH 3u" MIN	WITHOUT FLANGE	TAPE AND REEL
10029449-002TLF	30u'' GXT MINIMUM	WITH FLANGE	TRAY
10029449-002RLF	30u'' GXT MINIMUM	WITH FLANGE	TAPE AND REEL
10029449-002FLF	GOLD FLASH 3u" MIN	WITH FLANGE	TAPE AND REEL

14.50 9.00 7.25 4.75 0.50 0.25 0.30 ± 0.03 ◆ 0.08 C D 7.85 15.70

RECOMMENDED PCB PATTERN LAYOUT (t=1.6mm)

NOTES:

1.MATERIAL

1-1 HOUSING: GLASS FIBER HIGH-TEMP, RESIN, (UL94V-0)

1-2 CONTACT: BRASS 1-3 SHELL : STEEL

2 FINISH

2-1 CONTCT : Ni UNDER PLATED ALL OVER 50u" MIN

CONTACT AREA SEE TABLE

2-2 SHELL : Ni 1004" MIN.

3 PACKAGING:

PACKAGING SPECIFICATION GS-14-939.

4. PRODUCT SPEC:

PRODUCT SPECIFICATION GS-12-309.

- 5. RoHS STANDARD SPECIFICATION ACCORDING TO FCI GS-22-008.
- 6. PARTS MEET REFLOW APPLICATION PEAK TEM. 260°C, 10 SECONDS MAX.

mat'l, code						surface / tolerance							projectionproduct family										
					IS□1302 ✓ IS□1101 IS□406 tolerances unless other							HDMI HDMI							l				
	ecr			dα	te	tole	raņ	es	unle	5S 0	ther	wise	Spe	cifie	tit	le							
М	N09-	0307	SH	10/2	1/09	nnc	و ا		£X.	:0.3			ММ			HDI	AL T	YPF	ΔΕ	RECE	∓РТ∆	CLE	
N	N10-	0033	SH	02/0	1/10	urig	2 0	±XX.								HDMI TYPE A RECEPTACLE							
Р	N10-	0201	KW	2011-	02-14	0°±2	2* =		.XXX	±.0.05		sco	le4	.0									
R	N12-	0001	SH	2012-	-0309	dr	LE	IF S	HEN	10/1	5/04	_	_		dwc	nc)		S	hee	:t3c	f5	siz
S	N12-	0003	A.ZH	2012-	-0613	eng	r LE	IF S	HEN	10/1	5/04	F	Ç	, i .			1/	002	0.4	40			١, ,
					chr	PA	PAUL WAN		10/15/0		•		7			1.	JUZ	.94	49			Α4	
						۵рр	dios	EPH	EPH HSIA 10		5/04		<u> </u>	_	typ	oe	Pro	duct	: Cu	stom	ner [Oraw	ing
she	et	rev	/isio	n																			
ind	ex	she	et																				

form: A4mmXLc

PDM: Rev:S 3 | STATUS: Released Printed: Jun 15, 2012 4

В

2

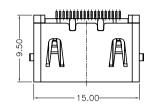
Α

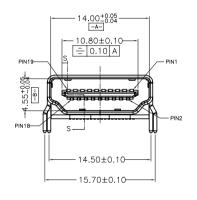
В

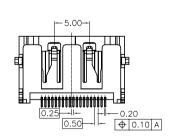
•

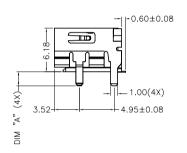
PRODUCT NO.	CONTACT AREA PLATING	SHIELD FIGURE	DIM "A"	PACKING
10029449-111RLF	GOLD FLASH 3u" MIN	WITHOUT FLANGE	2.02±0.20	TAPE AND REEL
10029449-113RLF	GOLD FLASH 3u" MIN	WITHOUT FLANGE	0.90±0.20	TAPE AND REEL

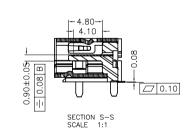
1 | 2











NOTE: 1.MATERIAL:

HOUSING: HIGH TEMP.THERMOPLASTIC, UL 94V-0

COLOR: BLACK.

CONTACT: PHOSPHOR BRONZE

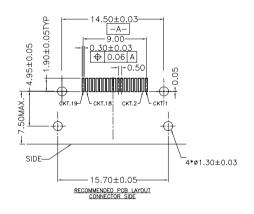
SHIELD: BRASS

2.FINISH:

SEE NOTES.

3.TERMINAL RETENTION FORCE TO BE 0.3kgf MIN.

4.TERMINAL CUT-OFF BURR TO BE 0.05MAX.



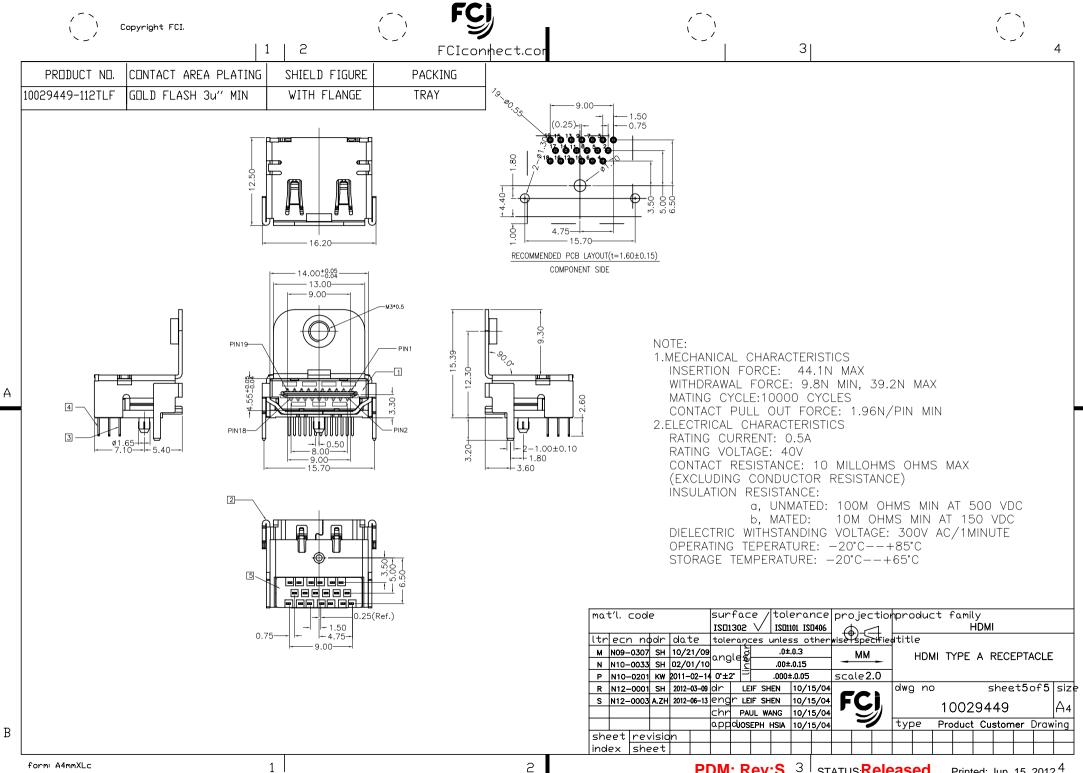
ma	tΊ.	code	е			surface / tolerance							jec	tion	phproduct family									
						IS□1302 ✓ IS□1101 IS□406 tolerances unless otherw						4	2 -	1	HDMI									
ltr	ecr	n no		d۵۰					unles	5S 0	ther	wise	Spe	Hie	utitl	e								
М	N09-	-0307	SH	10/2	1/09	000	وَّامِ		.X±	:0.3			ММ			HDY	AL T	/PF	ΔΕ	RECE	₽Т∆	CLE		
N	N10-	-0033	SH	02/0	1/10	3	2		EXX.	.0.15		-		-					<i>,</i> , ,	LOL	_' '/	·OLL		
Р	N10-	-0201	KW	2011-	02-14	0°±2	<u>, </u>		.XXX	±.0.05	5	sco	ıle2	.0										
R	N12-	-0001	SH	2012-	-0309	d۲	LE	IF SH	IEN	10/	15/04	_	_		dwc	nc)		S	hee	: t4 c	of5	size	
S	N12-	-0003	A.ZH	2012-	-0613	eng	r LE	IF SH	IEN	10/1	15/04	F	C	. i			1.0	100	0.4	40			A4	
						chr	PAI	JL W	ANG	10/	15/04	•		7	10029449					H4				
						αpp	dios	UOSEPH HSIA 10/1			15/04		7		typ	e	Pro	duct	Cu	stom	ier l	Draw	ing	
she	et	rev	/isio	n																				
lind	ex	she	et																					

В

form: A4mmXLc

PDM: Rev:S 3 | STATUS:Released

Printed: Jun 15, 2012 4



form: A4mmXLc

PDM: Rev:S 3 | STATUS: Released Printed: Jun 15, 2012 4