RoHS

COMPLIANT

HALOGEN FREE

www.vishay.com

Vishay Semiconductors

Small Signal Fast Switching Diodes



FEATURES

- Silicon epitaxial planar diode
- · Electrically equivalent diodes: 1N4148 - 1N914
- Material categorization: For definitions of compliance please see www.vishay.com/doc?99912

APPLICATIONS

• Extreme fast switches

MECHANICAL DATA

Case: DO-35 Weight: approx. 105 mg Cathode band color: black Packaging codes/options: TR/10K per 13" reel (52 mm tape), 50K/box

TAP/10K per ammopack (52 mm tape), 50K/box

PARTS TABLE						
PART	ORDERING CODE	TYPE MARKING	INTERNAL CONSTRUCTION	REMARKS		
1N4148	1N4148-TAP or 1N4148TR	V4148	Single diode	Tape and reel/ammopack		

ABSOLUTE MAXIMUM RATINGS (T _{amb} = 25 °C, unless otherwise specified)					
PARAMETER	TEST CONDITION	SYMBOL	VALUE	UNIT	
Repetitive peak reverse voltage		V _{RRM}	100	V	
Reverse voltage		V _R	75	V	
Peak forward surge current	t _p = 1 μs	I _{FSM}	2	А	
Repetitive peak forward current		I _{FRM}	500	mA	
Forward continuous current		I _F	300	mA	
Average forward current	V _R = 0	I _{F(AV)}	150	mA	
Dewer dissinction	l = 4 mm, T _L = 45 °C	P _{tot}	440	mW	
Power dissipation	l = 4 mm, T _L ≤ 25 °C	P _{tot}	500	mW	

THERMAL CHARACTERISTICS (T _{amb} = 25 °C, unless otherwise specified)						
PARAMETER	TEST CONDITION	SYMBOL	VALUE	UNIT		
Thermal resistance junction to ambient air	$I = 4 \text{ mm}, T_L = \text{constant}$	R _{thJA}	350	K/W		
Junction temperature		Tj	175	°C		
Storage temperature range		T _{stg}	- 65 to + 150	°C		

www.vishay.com

Vishay Semiconductors

1N4148

ELECTRICAL CHARACTERISTICS (T _{amb} = 25 °C, unless otherwise specified)						
PARAMETER	TEST CONDITION	SYMBOL	MIN.	TYP.	MAX.	UNIT
Forward voltage	I _F = 10 mA	V _F			1	V
	V _R = 20 V	I _R			25	nA
Reverse current	V _R = 20 V, T _j = 150 °C	I _R			50	μA
	V _R = 75 V	I _R			5	μA
Breakdown voltage	$I_{R} = 100 \ \mu\text{A}, \ t_{p}/T = 0.01, \\ t_{p} = 0.3 \ ms$	V _(BR)	100			V
Diode capacitance	V _R = 0 V, f = 1 MHz, V _{HF} = 50 mV	CD			4	pF
Rectification effiency	V _{HF} = 2 V, f = 100 MHz	η _r	45			%
Povereo recovery time	$I_F = I_R = 10 \text{ mA},$ $i_R = 1 \text{ mA}$	t _{rr}			8	ns
Reverse recovery time	$I_{F} = 10 \text{ mA}, V_{R} = 6 \text{ V},$ $i_{R} = 0.1 \text{ x } I_{R}, R_{L} = 100 \Omega$	t _{rr}			4	ns

TYPICAL CHARACTERISTICS (Tamb = 25 °C, unless otherwise specified)

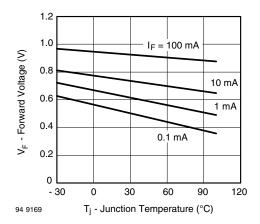


Fig. 1 - Forward Voltage vs. Junction Temperature

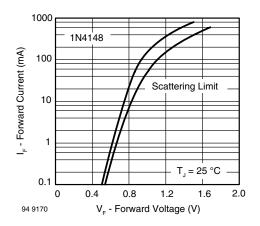


Fig. 2 - Forward Current vs. Forward Voltage

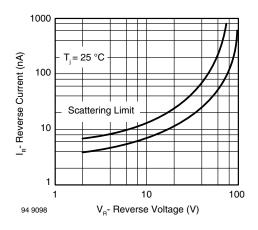


Fig. 3 - Reverse Current vs. Reverse Voltage

Rev. 1.3, 04-Dec-13

2

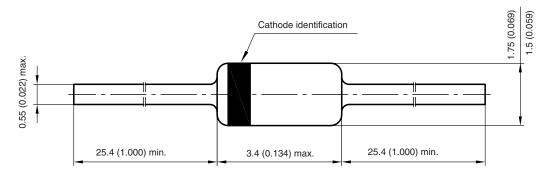
Document Number: 81857

For technical questions within your region: <u>DiodesAmericas@vishay.com</u>, <u>DiodesAsia@vishay.com</u>, <u>DiodesEurope@vishay.com</u> THIS DOCUMENT IS SUBJECT TO CHANGE WITHOUT NOTICE. THE PRODUCTS DESCRIBED HEREIN AND THIS DOCUMENT ARE SUBJECT TO SPECIFIC DISCLAIMERS, SET FORTH AT <u>www.vishay.com/doc?91000</u>



Vishay Semiconductors

PACKAGE DIMENSIONS in millimeters (inches): DO-35_02



Document no.: 6.560-5004.12-4 Created - Date: 17. March 2008 21145

Rev. 1.3, 04-Dec-13 3 Document Number: 81857 For technical questions within your region: DiodesAmericas@vishay.com, DiodesAsia@vishay.com, DiodesEurope@vishay.com THIS DOCUMENT IS SUBJECT TO CHANGE WITHOUT NOTICE. THE PRODUCTS DESCRIBED HEREIN AND THIS DOCUMENT ARE SUBJECT TO SPECIFIC DISCLAIMERS, SET FORTH AT www.vishay.com/doc?91000



Vishay

Disclaimer

ALL PRODUCT, PRODUCT SPECIFICATIONS AND DATA ARE SUBJECT TO CHANGE WITHOUT NOTICE TO IMPROVE RELIABILITY, FUNCTION OR DESIGN OR OTHERWISE.

Vishay Intertechnology, Inc., its affiliates, agents, and employees, and all persons acting on its or their behalf (collectively, "Vishay"), disclaim any and all liability for any errors, inaccuracies or incompleteness contained in any datasheet or in any other disclosure relating to any product.

Vishay makes no warranty, representation or guarantee regarding the suitability of the products for any particular purpose or the continuing production of any product. To the maximum extent permitted by applicable law, Vishay disclaims (i) any and all liability arising out of the application or use of any product, (ii) any and all liability, including without limitation special, consequential or incidental damages, and (iii) any and all implied warranties, including warranties of fitness for particular purpose, non-infringement and merchantability.

Statements regarding the suitability of products for certain types of applications are based on Vishay's knowledge of typical requirements that are often placed on Vishay products in generic applications. Such statements are not binding statements about the suitability of products for a particular application. It is the customer's responsibility to validate that a particular product with the properties described in the product specification is suitable for use in a particular application. Parameters provided in datasheets and/or specifications may vary in different applications and performance may vary over time. All operating parameters, including typical parameters, must be validated for each customer application by the customer's technical experts. Product specifications do not expand or otherwise modify Vishay's terms and conditions of purchase, including but not limited to the warranty expressed therein.

Except as expressly indicated in writing, Vishay products are not designed for use in medical, life-saving, or life-sustaining applications or for any other application in which the failure of the Vishay product could result in personal injury or death. Customers using or selling Vishay products not expressly indicated for use in such applications do so at their own risk. Please contact authorized Vishay personnel to obtain written terms and conditions regarding products designed for such applications.

No license, express or implied, by estoppel or otherwise, to any intellectual property rights is granted by this document or by any conduct of Vishay. Product names and markings noted herein may be trademarks of their respective owners.

Material Category Policy

Vishay Intertechnology, Inc. hereby certifies that all its products that are identified as RoHS-Compliant fulfill the definitions and restrictions defined under Directive 2011/65/EU of The European Parliament and of the Council of June 8, 2011 on the restriction of the use of certain hazardous substances in electrical and electronic equipment (EEE) - recast, unless otherwise specified as non-compliant.

Please note that some Vishay documentation may still make reference to RoHS Directive 2002/95/EC. We confirm that all the products identified as being compliant to Directive 2002/95/EC conform to Directive 2011/65/EU.

Vishay Intertechnology, Inc. hereby certifies that all its products that are identified as Halogen-Free follow Halogen-Free requirements as per JEDEC JS709A standards. Please note that some Vishay documentation may still make reference to the IEC 61249-2-21 definition. We confirm that all the products identified as being compliant to IEC 61249-2-21 conform to JEDEC JS709A standards.