


For Factory Automation and Industrial Controls





# Introduction

3M offers a comprehensive range of interconnect solutions for the electronics industry, with a product portfolio that includes connectors, cables, cable assemblies and assembly tooling for a wide variety of applications.

3M is dedicated to innovation, continually developing new products that become an important part of everyday life across many diverse markets.

A number of 3M solution categories are based on custom-designed products for specialized applications. 3M Interconnect Solutions can help you design, modify and customize your product as well as help you seamlessly integrate our products into your manufacturing process on a global basis.

# Content

1. Mini-Clamp Connectors	3
Mini-Clamp II Wiremount Plug	4
Mini-Clamp II Wiremount Socket	E
Mini-Clamp Boardmount Plug, SMT	6
Mini-Clamp Boardmount Socket, Through Hole	6
Accessories	7
Mating Guide	8
2. Power Clamp Connectors	ç
Power Clamp Wiremount Socket	10
Cables	11
Power Clamp Branch Connector	11
Power Clamp Boardmount Header	12
3.Link Connectors	13
Wiremount, Hemaphroditic	14
Cables	15
Boardmount Connector	15



# **3M<sup>™</sup> Mini-Clamp Connectors**

3M Mini-Clamp Connectors are designed to provide connection reliability and cost performance in I/O applications commonly found in a wide range of sensor control systems, including Factory Automation and Industrial Controls.

Mini-Clamp products use the advantage of 3M's IDC technology which does not require any special tooling or pretreatment of cables, and can be terminated using a standard pair of pliers. Benefits of the Mini-Clamp products include a simple installation process that does not create material debris or waste; a labor saving IDC termination process relative to traditional interconnect alternatives; ease of assembly for system building; and a design that provides for consistent quality and reliability.

## **Typical Applications:**

- Factory Automation and Industrial Controls
- Semiconductor / LCD Manufacturing Machines
- Medical
- · Packaging Systems
- Conveyor Systems
- Motion Test and Measurement Systems
- Traffic Light and Control Systems
- · Elevators / Lift Systems
- Elevator Controls
- LED Lighting
- Pressure Sensors (Air, Water)
- Base Press Control Electronics
- Food and Packaging Industries
- · Automotive and Metal Industries

- Easy, labor saving and reliable IDC termination
- Easy field termination with no special wire preparaton- no stripping, tinning or special tooling
- Design accepts multiple wire diameters 0.8 to 2.0 mm (.031 to .079")
   / conductor sizes (20-26 AWG / 0.14 to 0.5 mm²)
- Integrated wire retention cover design to retain the wires while terminating to the IDC
- Wiring reduction solution when leveraging the complete 3M offering
- Mating latches provide a reliable interconnection in demanding applications
- · Compact design saves board space
- High number of mating cycles (300)
- Current rating (3 Amps)



# **Wiremount Connectors**

# 3M™ Mini-Clamp II Plug

2 mm, IDC, Wiremount Connector



2 mm, IDC, Wiremount Plug

3M Mini-Clamp Connectors can be used as a part of a serial field bus system solution that is designed to reduce the space of sensor wires in factory automation machines when compared to parallel wiring approaches. The total field installation costs (assembly and wiring) can be reduced when Mini-Clamp products are used − especially in combination with the 3M<sup>TM</sup> Link Connector offering. The termination process of traditional connectors (crimp connectors or terminal blocks) is complicated, labor intensive and typically creates debris and waste which may be an issue in clean room environments found in the semiconductor, LCD and medical applications. The Mini-Clamp connector will provide for an easier and debris-free wire termination process.



## **Fast Facts**

- Designed to accommodate typical wiring specifications per Europe and North America suppliers
- Easy, quick and reliable IDC termination
- Integrated cable retention
- Design accepts multiple wire size diameter
- No special tooling needed
- Latches provide reliable interfaces
- Compact design saves board space
- High number of mating cycles
- RoHS compliant

# **Specifications**

**Material:** Glass Reinforced Thermoplastic Body &

Lower Cover, Transparent Thermoplastic

Cover

Flammabillity: UL 94V-0

Wire Accomodation: Copper Alloy, 7-19 Bare and Tinned

Strands, 0.14-0.50 mm<sup>2</sup>, 20-26 AWG

Current Rating: 3.0 Amps
Temperature Rating:  $-20 \, ^{\circ}\text{C}$  to 85  $^{\circ}\text{C}$ 

	Available Part	Numbers		
3M Part Number	Outside Diameter Range of Wire	Wire Gauge [AWG / mm²"]	Color	Tech Sheet
37103-A165-00E MB	1.2 - 1.6 mm	20-24 /	Blue	TS-2233
37104-A165-00E MB	[.063079"]	0.25-0.50		
37103-A206-00E MB	1.6 - 2.0 mm		Gray	
37104-A206-00E MB	[.047063"]			
37103-A124-00E MB	1.0 - 1.2 mm		Green	
37104-A124-00E MB	[.039047"]			
37103-B163-00E MB	1.2 - 1.6 mm	24-26 /	Orange	
37104-B163-00E MB	[.047063"]	0.14-0.25		
37103-B101-00E MB	0.8 - 1.0 mm		Red	
37104-B101-00E MB	[.031039"]			
37103-B122-00E MB	1.0 - 1.2 mm		Yellow	
37104-B122-00E MB	[.039047"]			

# 2 mm, IDC, Wiremount Sockets

The wiremount plug and socket connectors have an integrated guide and retention feature built into the cover, which provides reliable positioning of the individual wires. The semi-transparent cover allows for visual inspection of the wire position prior to the termination of the wire to the IDC. This IDC style connector helps reduce maintenance work by providing higher connection reliability and helps alleviate the need for cable preparation such as stripping and tinning. Polarizing tabs help provide proper mating and latching devices help provide a reliable connection, even under severe conditions such as mechanical stress and vibration in industrial environments.

	Available Part	Numbers		
3M Part Number	Outside Diameter Range of Wire	Wire Gauge [AWG / mm²"]	Color	Tech Sheet
37303-A165-00E MB	1.2 - 1.6 mm	20-24 /	Blue	TS-223
37303-A165-0PE MB	[.063079"]	0.25-0.50		
37304-A165-00E MB				
37304-A165-0PE MB				
37303-A206-00E MB	1.6 - 2.0 mm		Gray	
37303-A206-0PE MB	[.047063"]			
37304-A206-00E MB				
37304-A206-0PE MB				
37303-A124-00E MB	1.0 - 1.2 mm		Green	
37303-A124-0PE MB	[.039047"]			
37304-A124-00E MB				
37304-A124-0PE MB	]			
37303-B163-00E MB	1.2 - 1.6 mm	24-26 /	Orange	
37303-B163-0PE MB	[.047063"]	0.14-0.25		
37304-B163-00E MB				
37304-B163-0PE MB	1			
37303-B101-00E MB	0.8 - 1.0 mm		Red	
37303-B101-0PE MB	[.031039"]			
37304-B101-00E MB	1			
37304-B101-0PE MB	1			
37303-B122-00E MB	1.0 - 1.2 mm	1	Yellow	
37303-B122-0PE MB	[.039047"]			
37304-B122-00E MB	1			
37304-B122-0PE MB	1			

<sup>=</sup> OPE with latch for panel mounting

# 3M™ Mini-Clamp II Socket

2 mm, IDC, Wiremount, Connector



## **Fast Facts**

- Designed to accommodate typical wiring specifications per Europe and North America suppliers.
- Easy, quick and reliable IDC termination
- Integrated cable retention
- Design accepts multiple wire size diameter
- No special tooling needed
- Latches provide reliable interfaces
- Compact design saves board space
- High number of mating cycles
- · RoHS compliant

# **Specifications**

Material: Glass Reinforced Thermoplastic Body &

Lower Cover, Transparent Thermoplastic

Cover

Flammabillity: UL 94V-0

Wire Accomodation: Copper Alloy, 7-19 Bare and Tinned

Strands, 0.14-0.50 mm<sup>2</sup>, 20-26 AWG

Current Rating: 3,0 Amps

Temperature Rating: -20 °C to 85 °C

# **Boardmount Connectors**

# 3M™ Mini-Clamp Socket

2 mm, Surfacemount, Right Angle 2 mm, Through-hole, Straight

The newest addition to the 3M Mini-Clamp Connector product line is the right angle surfacemount socket which has a compact design that retains the reliable dual-wipe, high mating cycle and positive mating latch that provides a reliable interconnect in demanding applications. This socket includes three options for properly placing and locating the component on the PC board, and has a robust PC board retention tab design. Dust caps are also available for use in more harsh and dusty environments.

Mini-Clamp Boardmount Sockets, 372 Series, 2 mm are offered in a 180 degree (straight/vertical) solder tail as mating components for wire-mount plugs. These boardmount sockets are available in single three or four pin configurations, and also in 6 (2 x 3), 8 (2 x 4), 12 (4 x 3) and 16 (4 x 4) position blocks that can accommodate multiple wiremount plugs. Dust caps are also available for use in more harsh and dusty environments.



- Low profile design minimizes overall thickness
- · Compact design saves board space
- Multiple PCB locating post layouts to ensure competitive compatibility
- Solder tab design helps ensures a reliable solder joint
- Mating latch feature provides a reliable interconnection in demanding applications
- High number of mating cycles (300)
- · Maximum current rating of 3 Amps
- · Dust cover available for use in harsh environment
- · Enables easy and simple interconnecting of sensors or other devices
- RoHS compliant
- · SMT Connectors in type & reel packaging



Material: LCP (for SMT) / Nylon (for through-hole)

Flammabillity: UL 94V-0 Current Rating: 3,0 Amps

Temperature Ratings: -20 °C to +85 °C ambient (1.0 A max.)

-20 °C to +75 °C ambient (2.0 A max.) -20 °C to +60 °C ambient (3.0 A max.) (Note: UL rating is 65 °C at 3.0 A, 32 V)





Through-hole, Straight

	Available Part Nur	mbers	
3M Part Number	Number of rows / contacts	Locating Post	Tech Sheet
37203-62M3-003 PL	1 / 03	None	TS-2093
37203-62A3-003 PL		Asymmetric	
37203-62B3-003 PL		Symmetric	
37204-62M3-004 PL	1 / 04	None	
37204-62A3-004 PL		Asymmetric	
37204-62B3-004 PL		Symmetric	
37206-62M3-003 PL	2 / 06	None	
37206-62A3-003 PL		Asymmetric	
37206-62B3-003 PL		Symmetric	
37208-62M3-004 PL	2 / 08	None	
37208-62A3-004 PL		Asymmetric	
37208-62B3-004 PL		Symmetric	
37212-62M3-003 PL	4 / 12	None	
37212-62A3-003 PL		Asymmetric	
37212-62B3-003 PL		Symmetric	
37216-62M3-004 PL	4 / 16	None	


Surfacemount, Right Angle

Available Part Numbers							
3M Part Number	Number of rows / contacts	Locating Post	Tech Sheet				
37203-1AE0-003 PL	1/03	Asymmetric	TS-2271				
37203-1BE0-003 PL		Symmetric					
37203-12E0-003 PL		None					
37204-1AE0-004 PL	1 / 04	Asymmetric					
37204-1BE0-004 PL		Symmetric					
37204-12E0-004 PL		None					



Accessories	Description	3M Part Number
	Dust cover for boardmount sockets	3 pos-37803-1000-00 4 pos-37804-1000-00
20	Pliers	E-9Y
	Pliers	E-9E

 $Tools \ E-9F \ and \ E-9E \ can \ be \ used \ for \ termination \ of \ the \ wires. \ Termination \ works \ also \ with \ simple \ pair \ of \ pliers.$ 



# Mating Guide

						Mini Cla	amp II, W	iremount	Plug Con	nectors (	TS-2233)	_		
	Plug		37103-A165-00E MB	37103-A206-00E MB	37103-A124-00E MB	37103-B163-00E MB	37103-B101-00E MB	37103-B122-00E MB	37104-A165-00E MB	37104-A206-00E MB	37104-A124-00E MB	37104-B163-00E MB	37104-B101-00E MB	37104-B121-00E MB
		37303-A165-00E MB	~	~	~	~	~	~						
		37303-A165-0PE MB	~	~	~	~	~	~						
		37303-A206-00E MB	~	~	~	~	~	~						
		37303-A206-0PE MB	~	~	~	~	~	~						
		37303-A124-00E MB	~	~	~	~	~	~					1	
		37303-A124-0PE MB	~	~	~	~	~	~						
		37303-B163-00E MB	~	~	~	~	~	~		-			-	<u> </u>
2234)		37303-B163-0PE MB	~	~	~	~	~	~		-			-	
s (TS-	Socket	37303-B101-00E MB	-	<b>'</b>	<i>'</i>	~	V	V		-				
Mini Clamp II, Wiremount Socket Connectors (TS-2234)		37303-B101-0PE MB 37303-B122-00E MB	V	V	<i>'</i>	V	V	V		-				-
ot Con	_		V	V	V	V	V	V		-			1	+
Socke		37303-B122-0PE MB 37304-A165-00E MB	V	<b>/</b>	~	<b>'</b>	V	<b>'</b>	_	V	_	~	~	~
mount	The state of the s	37304-A165-0PE MB							V	V	~	V	~	~
, Wire		37304-A206-00E MB							~	v	~	v	V	V
amp	Panelmount Socket	37304-A165-0PE MB							~	~	~	v	V	v
ini Ci	i anomount oockot	37304-A124-00E MB							~	~	~	~	V	~
2		37304-A124-0PE MB							~	~	~	~	~	~
		37304-B163-00E MB							~	~	~	~	~	~
		37304-B163-0PE MB							~	~	~	~	~	~
		37304-B101-00E MB							~	~	~	~	~	~
		37304-B101-0PE MB							~	~	~	~	~	~
		37304-B122-00E MB							~	~	~	~	~	~
		37304-B122-0PE MB							~	~	~	~	~	~
	222	37203-1AE0-003 PL	~	~	~	~	~	~						
		37203-1BE0-003 PL	~	~	~	~	~	~						
	1-Row Boardmount	37203-12E0-003 PL	~	~	~	~	~	~						
(2603)	Socket, Straight	37204-1AE0-004 PL							~	~	~	~	~	~
dTS-2	No.	37204-1BE0-004 PL							~	~	~	~	~	~
71 an	100	37204-12E0-004 PL							~	~	~	~	~	~
rs-22	1-Row Boardmount	37203-62A3-003 PL	~	~	~	~	~	~						
tors (	Socket, Right Angle	37203-62B3-003 PL	~	~	~	~	~	~						
onned		37204-62A3-004 PL							~	~	~	~	~	~
ket C		37204-62B3-004 PL							~	~	~	~	~	~
Int Soc	2-Row Boardmount	37206-62A3-003-PL	~	~	~	~	~	~						
Mini Clamp, Boardmount Socket Connectors (TS-2271 and TS-2093)	Socket, Straight	37206-62B3-003 PL	~	~	~	~	~	~						
o, Boa	<b>A</b>	37208-62A3-004 PL							~	~	~	~	~	~
Clamp		37208-62B3-004 PL							~	~	~	~	~	~
Mini		37212-62M3-003 PL	~	~	~	~	~	~						
	-1	37212-62A3-003 PL	~	~	~	~	~	~						
	4-Row Boardmount Socket, Straight	37212-62B3-003 PL	~	~	~	~	~	~						
	ouchet, duaignt	37216-62M3-004 PL							~	~	~	~	~	~



**3M<sup>™</sup> Power Clamp Connectors** 

3M Power Clamp products use the advantage of 3M's IDC technology and are designed to provide a safe and reliable electrical connection. These connectors do not require any special tooling or pre-treatment of cables, and can be terminated using a standard pair of pliers. Benefits of the Power Clamp products include a simple installation process that does not create material debris or waste; a labor saving IDC termination process relative to traditional interconnect alternatives; ease of assembly for system building; and a design that provides for consistent quality and reliability.

The Power Clamp program consists of wiremount socket connectors for different sizes of wires and applications, branch connectors and throughhole boardmount headers.


## **Typical Applications:**

- Factory Automation
- Industrial Controls
- Semiconductor / LCD Manufacturing Machines
- Medical
- · Elevators/Lift Systems
- Elevator Controls
- Flowmeters
- · Packaging Systems
- Conveyor Systems
- Motion Test and Measurement Systems
- Traffic Light and Control Systems
- · Elevators/Lift Systems
- Elevator Controls
- Flowmeters
- Pressure Sensors (Air, Water)
- Gaming
- · LED Lighting
- Signage
- Semiconductor / LCD Manufacturing Machines
- · Base Press Control Electronics
- · Food and Packaging Industries
- Automotive and Metal Industries

# Power Clamp – Application

The Power Clamp offering is suitable for CLPA's CC-Link open technology field level networking applications and protocols. The applications include integrating a wide range of automation devices, from numerous suppliers, on a single network. They are also used in many other applications, e.g. applications that require easy and fast field termination.

- Design accepts multiple wire diameters 1.6 to 3.0 mm (.063 to .118")
   / conductor sizes (18-20 AWG / 0.5 to 0.75 mm²)
- Simple installation process
- · Avoids material debris and waste
- Integrated wire retention cover design to retain the wires while terminating to the IDC
- Wiring reduction solution when leveraging the complete 3M offering
- Mating latches provide a reliable interconnection in demanding applications
- · High number of mating cycles
- Current rating (10 Amps)
- Polarization ensures proper interconnecting of mated pairs



# **Wiremount Connectors**

# 3M™ Power Clamp Connectors

3 mm, IDC, 5 Position, Wiremount Connector

3M Power Clamp Connectors can be used as a part of a field bus interconnection network that are designed to ensure safe and reliable interface of wires in factory automation machines as well as in other applications. A significant benefit is the low cost of installation for assembling and wiring. Compared with cost and labor intensive, traditional terminating processes like crimping or screwing, the well-known and established IDC technology is low-priced, fast, simple and safe. The well-elaborated product design with semi-transparent and colored covers, integrated strain relief or latching mechanism provides reliability to the users and ensures a durable and failure-free operation. Cost and time exposure for maintenance do not apply.



3 mm, IDC, 5 Position, Wiremount Connector

# **Specifications**

Body Material: Nylon

**Cover Material:** Polycarbonate **Flammabillity:** UL 94V-0

Wire Accomodation: 18 AWG, Stranded, Bare or Tinned Cu

20 AWG, Stranded, Bare or Tinned Cu

(Contact 3M for additional wire accomodat-

ions)

Current Rating: 10 A maximum (1 contact)

7 A maximum (2 or more contacts)

**Temperature Rating:** -20 °C to +75 °C ambient

- Easy, labor saving, and reliable IDC termination
- Easy field termination with no special tooling or wire preparation no stripping or tinning
- Semi-transparent color-coded covers for wire inspection and wire retention
- CC-Link Communication Interconnect Standard
- One-touch latching mechanism maintains a reliable interconnection in demanding field applications and requires only one hand to easily mate and unmate
- Polarization ensures proper interconnecting of mated pairs
- · RoHS compliant

Available Part Numbers						
3M Part Number	Polarization Key	Outside Diameter Range of Wire	Wire Gauge [AWG / mm²]	Color	Tech Sheet	
Socket Connectors						
35505-6080-A00 GF	A (wide)	2.2 - 3.0 mm [.087118"]	18 / 0.75	Clear	TS-2273	
35505-6180-A00 GF		2.0 - 2.3 mm [.079091"]		Blue		
35505-6200-A00 GF		1.6 - 2.0 mm [.063079"]	20 / 0.50	Yellow		
35505-6000-B0M GF*	B (narrow)	For CC-Link Cable		Red		
Plug Connectors			•			
35805-6080-A00 GF	A (wide)	2.2 - 3.0 mm [.087118"]	18 / 0.75	Clear	TS-2285	
35805-6080-AP0 GF		2.2 - 3.0 mm [.087118"]		Clear		
35805-6180-A00 GF		2.0 - 2.3 mm [.079091"]	1	Blue		
35805-6180-AP0 GF		2.0 - 2.3 mm [.079091"]	7	Blue		
35805-6200-A00 GF		1.6 - 2.0 mm [.063079"]	20 / 0.50	Yellow		
35805-6200-AP0 GF		1.6 - 2.0 mm [.063079"]	7	Yellow		
35805-6000-B0M GF*	B (narrow)	2.2 - 3.0 mm [.087118"]		Red		
35805-6000-BPM GF*		2.2 - 3.0 mm [.087118"]	7	Red		

<sup>\*</sup> Connects communication cable with 3 discrete and 1 drain wire.

Twist drain wire 7 or more times to tighten strands and insert into wire position #5.



#### **Cables for Wiremount Connectors**

Compatible cables for CC-Link applications							
3M Part Number	Description	Applicative Connector	Tech Sheet				
79100-110SBH	CC-Link V1.10 Cable	35505-6000-B0M GF	TS-2321				
79100-110SBZ-5	CC-Link V1.10 Cable Flexible Type	35505-6000-B0M GF	TS-2324				



3 mm, 2 Sockets and 2 Plugs, 5 Position x 4

The Branch Connector is a very useful component in many field bus applications. It divides one input line into three output lines and provides significant labor and material cost savings. The positive mating latch provides a reliable interconnect to the 2-row boardmount header in demanding applications. Polarization features ensure accurate mating of boardmount headers and wiremount socket connectors.

Available Part Numbers					
3M Part Number	Polarization Key	Tech Sheet			
35720-L200-A00 AK	A (wide)	TS-2275			
35720-L200-B00 AK	B (narrow)				

# 3M<sup>™</sup> Power Clamp Branch Connector

3 mm, 2 Sockets and 2 Plugs, 5 Position x 4

## **Fast Facts**

- Branch interconnect takes one input and splits it into 3 outputs
- Latching clip retains the Branch Connector to the 2-row header
- · CC-Link Communication Interconnect Standard
- One-touch latching mechanism maintains a reliable interconnection in demanding field applications and requires only one hand to easily mate and unmate
- Polarization ensures proper interconnection of mated pairs
- RoHS compliant.

# **Specifications**

Body Material: Nylon
Latch Material: PBT
Flammabillity: UL 94V-0

Current Rating: 10 A maximum (1 contact)

7 A maximum (2 or more contacts)

Temperature Rating: -20 °C to +75 °C ambient

# **Boardmount Header**

# 3M<sup>™</sup> Power Clamp Header

3 mm, 2 Row, Straight, 10 Position, Boardmount Connector



5 position x 2 Boardmount Connector

The 3M Power Clamp Connector 356 Series product line represents the interface components from wire-to-board. It includes 2-row, 2 x 5 position boardmount headers which have a compact design that retains the reliable contacts, high mating cycle and positive mating latch. This provides a reliable interconnect in demanding applications. These headers include two options for properly placing and locating the component on the PC board, and have a robust PC board retention tab design. Polarization features ensure accurate mating of branch connector and wiremount socket connectors.

# **Specifications**

Material:Nylon / PBTFlammabillity:UL 94V-0

Current Rating: 10 A maximum (1 contact)

7 A maximum (2 or more contacts)

Temperature Rating: -20 °C to +75 °C

Available Part Numbers								
3M Part Number	Number of rows/contacts	Hight of Stand- off	Polarization	Tech Sheet				
35605-6114-A00 PE	1 / 05, Straight		A (wide)	TS-2274				
35605-6114-B00 PE			B (narrow)					
35610-6224-A00 PE	2 / 10, Straight		A (wide)					
35610-6234-B00 PE			B (narrow)					
35605-5153-A00 PE	1 / 05, Right Angle	0.5 mm	A (wide)	TS-2303				
35605-5153-AP0 PE		1.7 mm						
35605-5153-B00 PE		0.5 mm	B (narrow)					
35605-5153-BP0 PE		1.7 mm						
35610-5253-A00 PE	2 / 10, Right Angle		A (wide)					
35610-5253-B00 PE			B (narrow)					



- Accepts two 5-position Power Clamp Wiremount Sockets
- Side-to-side stackable at 9 mm pitch on PCB
- Integrated press-fit board retention pins prevent incorrect mounting and retain the connector to the board during wave soldering
- CC-Link Communication Interconnect Standard
- One-touch latching mechanism maintains a reliable interconnection in demanding field applications
- Polarization ensures proper interconnecting of mated pairs
- RoHS compliant

	Power C	lamp, Wiremount Sockets (TS-	2273)			
Power Clamp, Wiremount Plug (TS-2285)	Socket Standard Plug		35505-6080-A00 GF	35505-6180-A00 GF	35505-6200-A00 GF	35505-6000-A00 GF
nt Plug		35805-6080-A00 GF	~	~	~	
remon	Panalmount Plug	35805-6080-AP0 GF	~	~	~	
p, Wir	Panelmount Plug	35805-6180-A00 GF	~	~	~	
· Clarr		35805-6180-AP0 GF	~	~	~	
Power	1-Row Boardmount	35805-6200-A00 GF	~	~	~	
	Plug, Straight	35805-6200-AP0 GF	~	~	~	
		35805-6000-B0M GF*				~
	1	35805-6000-BPM GF*				~
	2-Row Boardmount	35605-6114-A00 PE	~	~	~	
(202)	Plug, Straight	35605-6114-B00 PE				~
TS-2	1-Row Boardmount Plug, Right Angle	35610-6114-A00 PE	~	~	~	
'4 and		35610-6114-B00 PE				~
S-227		35605-5153-A00 PE	~	~	~	
lug (T		35605-5153-AP0 PE	~	~	~	
unt P		35605-5153-B00 PE				~
Power Clamp, Boarmount Plug (TS-2274 and TS-2303)	2-Row Boardmount	35605-5153-BP0 PE				<
	Plug, Right Angle	35610-5253-A00 PE	~	~	~	
ər Clar		35610-5253-B00 PE				~
Powe	1	35720-L200-A00 AK	~	~	~	
	2-Row Branch Connector	35720-L200-B00 AK				~



## 3M™ Link Connectors

3M Link Connectors are designed to meet the requirements of the CC-Link standard and to enables T-Tab terminations as well as mid-cable terminations. The connectors' hermaphroditic design reduces the number of components required to interconnect; well-approved IDC termination process enables easy field termination and reduces labor cost relative to traditional interconnect alternatives; in combination with Power Clamp or Mini-Clamp products wire reduction up to 70%; suitable for conductor sizes of 18 and 20 AWG of discrete wires or flat ribbon cables.

# **Typical Applications**

- Factory Automation and Process Control
- Industrial Electronics
- Industrial Automation Field Networks
- Building Appliances
- Railway Technology
- Commercial Vehicles
- Automotive Electronics
- Conveying Systems
- · Elevators, Raise and Lowering Equipment
- LED Lighting

## **Link Connector – Application**

3M Link Connector products use the advantages of 3M's IDC technology and are designed to provide a safe and reliable electrical connection in industrial automation field networks or between several components in other applications.





# **Wiremount Connector**

# 3M<sup>™</sup> Link Connector

.100" IDC, Wiremount, Hermaphroditic





.100" IDC, Wiremount, Hermaphroditic

These connectors do not require any special tooling or pre-treatment of cables, and can be terminated using a standard pair of pliers. Benefits of the Link Connector products include: a simple installation process that does not create material debris or waste; a labor saving IDC termination process relative to traditional interconnect alternatives; ease of assembly for system building; and a design that provides for consistent quality and reliability. Features include color-coded covers to allow for the proper wire usage, wire alignment and retention built into the cover all to allow for proper wire termination along with latches and polarization to allow for proper mating of the connectors.

## **Specifications**

Material: Polyester (PBT) body, Nylon cover

Flammabillity: UL 94V-0

Wire Accomodation: 18 AWG [0.75] Tinned stranded

20 AWG [0.50] Tinned stranded

**Current Rating:** 5.0 A

**Temperature Rating:** −20 °C to +70 °C

- CC-Link/LT Industrial Automation Field Network
- Hermaphroditic four-point contact mating structures reduces the number of components required to interconnect and ensures a reliable interconnect
- Easy, labor saving and reliable IDC termination
- T-Tap termination enables mid-cable terminations without special preparation or handling of the cable or wires in order to interconnect field bus and powerlines at any point
- Easy field termination with no special wire preparation no stripping, tinning or special tooling; terminate wires with a common pliers
- Design accepts multiple wire diameters of 1.8 to 2.54 mm (0.071 to 0.100"), conductor sizes of 18 and 20 AWG (0.50 - 0.75 mm²), and discrete wire or flat ribbon cable on 2.54 mm (0.100") pitch
- 5 Amp maximum current carrying capability per contact with all 4 contacts operating
- Latching mechanism maintains a reliable interconnection in demanding field applications
- RoHS compliant

Available Products and Color Code Designation									
Product Number	Cover Shape O.D. /	Wire Size AWG / mm²	Marking /	Color			Tech Sheet		
	Wire Type		Shape	Body	Cover	Code			
38104-0018-000 FL	2.54 Flat Cable	18 / 0.75	/ 0.75 3M	Black	Black	0	TS-2098		
38104-E018-E00 FL	Discrete			Black	Orange	Е			
38104-F018-F00 FL	Discrete			Black	Yellow	F			
38104-0020-100 FL	2.54 Flat Cable	20 / 0.50		Gray	Black	I			
38104-E020-G00 FL	Discrete			Gray	Orange	G			
38104-F020-H00 FL	Discrete			Gray	Yellow	Н			
38104-M018-M0M FL	2.54 Flat Cable	18 / 0.75	CC-Link/LT	Blue	Blue	М			
38104-A018-A0M FL	Discrete			Blue	D. Green	А			
38104-B018-B0M FL	Discrete			Blue	L. Green	В			



#### **Cables for Wiremount Connectors**

Compatible cables for CC-Link applications									
3M Part Number	Description	Applicative Connector	Tech Sheet						
79100-075-4FLT	CC-Link/LT Flat Cable	38104-M018-M0M FL	TS-2322						
79100-075-4ZLT	CC-Link/LT Cable Flexible Type	38104-F018-F00 FL 38104-B018-B0M FL	TS-2325						
79100-075-4F1	4 Wires Flat Cable (Black/Red/ White/Green)	38104-0018-000 FL	TS-2323						



Completions of the 3M Link Connector product portfolio are four variations of boardmount connectors that mates with nine different 3M Link Connectors, wiremount, hermaphroditic style. They are available as a right angle version as well as a straight version, in blue or black color. Specific board retention features provide additional mechanically stability for board thicknesses of 1mm and 1.6mm.

## **Fast Facts**

- Mates with 3M<sup>™</sup> Link Connector, Wiremount 38104
- Vertical or right angle configuration
- · Accepts latch mechanism of Link Connector, Wiremount 38104
- Board retention feature for 1.0 mm and 1.6 mm thick boards
- Unshielded

Available Products and Color Code Designation								
Part Number	Style	Color	Marking	Tech Sheet				
38204-52S3-000 PL	Right Angle	Black	3M	TS-2099				
38204-52S3-M0M PL	Right Angle	Blue	CC-Link/LT					
38204-62S3-000 PL	Straight	Black	3M					
38204-62S3-M0M PL	Straight	Blue	CC-Link/LT					

# 3M<sup>™</sup> Link Connector

.100" Boardmount, Straight and Right Angle



.100" Boardmount, Right Angle

# **Specifications**

Material: Glass-filled Polyester (PBT)

**Flammabillity:** UL 94V-0 **Current Rating:** 5.0 A

Temperature Ratings: -20 °C to +70 °C

### Austria 3M Österreich Ges.m.b.H

Brunner Feldstrasse 63 A-2380 PERCHTOLDSDORF Tel: 00 43 18 66 860 Fax: 00 43 18 66 862 42

Suomen 3M Oy Pl 26, Sinimaentie 6

Finland

02630 ESP00 Tel: 00 358 9 5252 362 Fax: 00 358 9 5252 408

#### Ireland 3M Irland

3M House, Adelphi Center Upper Georges Street Dun Laoghaire, Co. DUBLIN Tel: 00 353 1 280 3555

Fax: 00 353 1 280 3509

## **Poland** 3M Poland Sp z.o.o.

Aleja Katowicka 117 05 830 Nadarzyn Tel: 00 48 22 739 60 00 Fax: 00 48 22 739 60 01

### **SWEDEN** 3M Svenska AB

Bollstanasvagen 3 S-191 89 SOLLENTUNA Tel: 00 46 892 2100 Fax: 00 46 875 45537

## Belgium

3M Belgium N.V/S.A. Hermeslaan 7 B-1831 DIEGEM

Tel: 00 322 722 5284 Fax: 00 322 722 5027

## France 3M France

Boulevard de l'Oise 95006 CERGY PONTOISE Cedex

Tel: 00 331 3031 8015 Fax: 00 331 3031

## Israel

3M Israel Ltd. 91 Medinat Ha. Yehudim Street P.O. Box 2042 HERZLIA 46120, ISRAEL Tel: 00 972 99 561 490

## **Portugal**

Minnesota (3M) de Portugal, Lda Rua Conde de Redondo 98 P-1199 LISBON Codex Tel: 00 351 313 4500 Fax: 00 351 354 9708

### Switzerland 3M (Schweiz) AG Eggstrasse 93

CH-8803 RÜSCHLIKON Tel: 00 41 17 24 90 90 Fax: 00 41 17 24 94 50

## Czech Republic 3M Cesko, spol. s.r.o.

Vyskocilova 1 140 00 Praha 4

Tel: 00 42 0 261 380 111 Fax: 00 42 0 261 380 110

## Germany

3M Deutschland GmbH

Carl-Schurz Strasse 1 D-41453 NEUSS Tel: 00 49 2131 140 Fax: 00 49 2131 142 065

## Italy

3M Italia Spa Via S. Bovio 3 - S. Felice 20090 SEGRATE

Fax: 00 972 99 561 676

MILANO

Tel: 00 39 02 70351 Fax: 00 39 02 7035 3090

## Romania

3M Romania SRL. World Trade Center

Bd. Expozitiei Nr.2, Sector 1 77334 Bucharest, Romania Tel: 00 401 224 3181 Fax: 00 401 224 3184

#### Turkey

3M Sanayi ve Ticaret A.S.

Nisbetive Cad. Akmerkez Blok 3 Kat:5 Etiler 80600 ISTANBUL - Turkey Tel: 90 212 282 23 82 Fax: 90 212 282 17 41/42

### Denmark 3M A/S

Postboks 1393 Fabriksparken 15 DK 2600 GLOSTRUP Tel: 00 45 43 48 01 00 Fax: 00 45 43 96 85 96

### Greece 3M Hellas Limited

Kifissias Avenue 20 151 25 Paradissos MAROUSSI - ATHENS Tel: 00 30 1 684 2902 Fax: 00 30 1 684 3281

## Netherlands

3M Netherlands B.V. (Leiden)

Industrieweg 24 2382 NW Zoeterwoude P.O. Box 193.2300 AD Leiden Tel: 00 31 715 450 364 Fax: 00 31 715 450 378

### Russia 3M Russia

Shausse Enthuziastov, 14 Business Center Meta-Dom (2nd Floor)

111024 Moscow, Russia Tel: 007 095 784 74 74 Fax: 007 095 784 74 75

#### **UK/Ireland Sales Office** 3M LIK PLC

Hudson Road Bedford England MK41 0HR Tel: 00 44 1234 229 463 www.3m.com/uk/electronics

## 3M East AG/3M Trade AG

Grundstrasse 14 CH-6343 Rotkreuz **7UG. SWITZERI AND** Tel: 00 41 44 799 40 40 Fax: 00 41 44 799 44 40

## Hungary 3M Hungaria Kft.

1138 Budapest Vaci ut 178 BUDAPEST

Tel: 00 36 1 270 7777 Fax: 00 36 1 320 0951

### Norway 3M Norge A/S

Hyamyeien 6 Postboks 100 N-2013 SKJETTEN Tel: 00 47 63 84 75 00 Fax: 00 47 63 84 17 88

# Spain

3M España S.A. Apartato Correos 25 28080 MADRID Tel: 00 34 91321 6000 Fax: 00 34 91321 6002

## 3M is a trademark of 3M Company.

#### Important Notice

Before using this product, you must evaluate it and determine if it is suitable for your intended application. You assume all risks and liability associated with such use.

#### Warranty; Limited Remedy; Limited Liability.

3M's product warranty ist stated in its Product Literature aviailable upon request. 3M MAKES NO OTHER WARRANTIES INCLUDING, BUT NOT LIMITED TO, ANY IMPLIED WARRANTY OF MERCHANTABILITY OR FITNESS FOR A PARTICULAR PURPOSE. If this product is defective within the warranty period stated above, your exclusive remedy shall be, at 3M's option, to replace or repair the 3M product or refund the purchase price of the 3M product. Except where prohibited by law, 3M will not be liable for any loss or damage aising from this 3M product, whether direct, indirect, special, incidental or consequential regardless of the legal theory asserted.



3M Deutschland GmbH **Electronic Solutions Division** 

Carl-Schurz-Straße 1 41453 Neuss Deutschland

++49(0)2131/14-5999 Tel.: Fax: ++49(0)2131/14-5998 www.3M.com/electronics.de Internet:

Printed in Germany.

© 3M 2009. All rights reserved. Dr.-Nr.: 07-401-08300/09.2009 Index 0