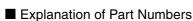
Common mode Noise Filters

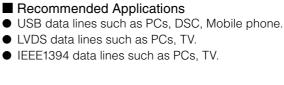
Type: EXC24CE EXC24CF

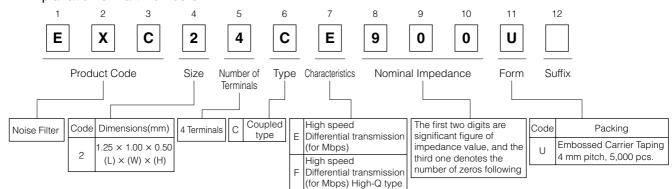


- Reduce the common mode noise and reform the signal wave by high-coupled inductors
- The strong multi-layer structure provides high resistance to reflow soldering heat and a high mounting reliability
- Magnetic shield type
- High-Q impedance : EXC24CF type is also available
- Small size and low-profile
- (L 1.25 mm×W 1.00 mm×H 0.50 mm)
- RoHS compliant

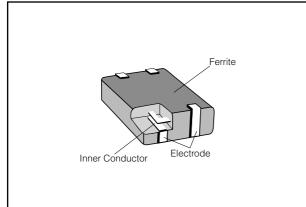




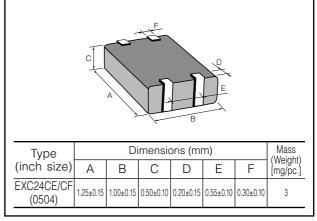




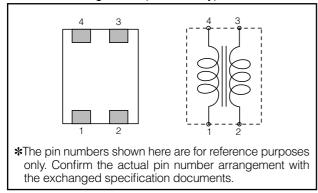
Construction



Dimensions in mm (not to scale)



Circuit Configuration(No Polarity)



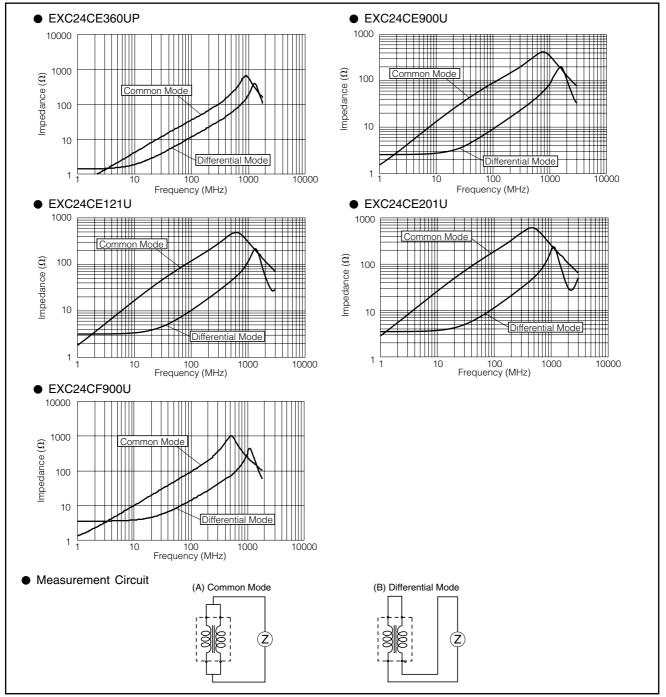
Design and specifications are each subject to change without notice. Ask factory for the current technical specifications before purchase and/or use. Should a safety concern arise regarding this product, please be sure to contact us immediately. 02 Nov. 2012

Ratings

Part Number	Impedance Common Mode	e (Ω) at 100 MHz Differential Mode	Rated Voltage (V DC)	Rated Current (mA DC)	DC Resistance (Ω)max.
EXC24CE360UP	36 Ω±25 %	20 Ω max.	5	200	1.00
EXC24CE900U	90 Ω±25 %	15 Ω max.	5	160	1.75
EXC24CE121U	120 Ω±25 %	18 Ω max.	5	140	2.20
EXC24CE201U	200 Ω±25 %	20 Ω max.	5	130	2.70
EXC24CF900U	90 Ω±25 %	20 Ω max.	5	130	2.50

● Category Temperature Range -40 °C to +85 °C

■ Impedance Characteristics (Typical)



Packaging Methods, Land Pattern, Soldering Conditions and Safety Precautions Please see Related Information

Design and specifications are each subject to change without notice. Ask factory for the current technical specifications before purchase and/or use. Should a safety concern arise regarding this product, please be sure to contact us immediately. 02 Nov. 2012