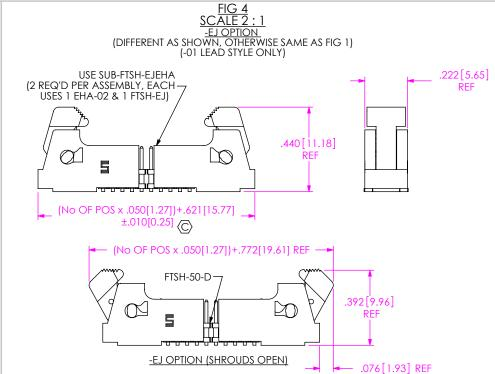
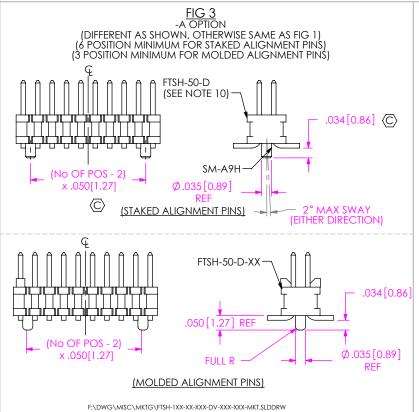
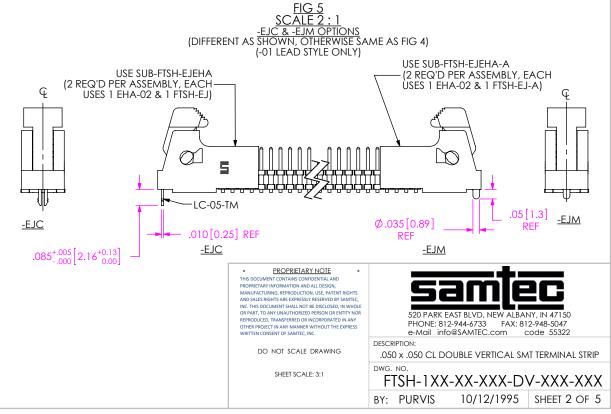
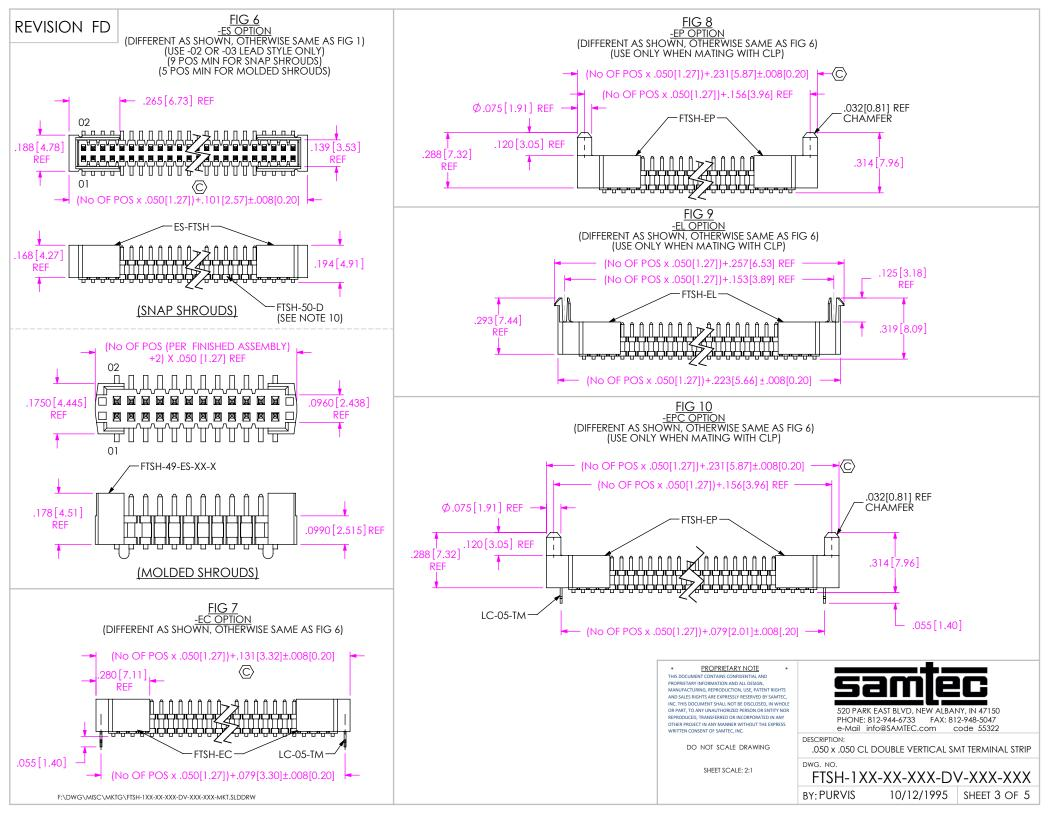


TABLE 3			
No OF POS	BODY	No OF PARTS PER FULL STRIP	
-05	FTSH-50-CN-05	10	
-06	FTSH-50-CN-06	8	
-07	FTSH-50-CN-07	7	
-08	FTSH-50-CN-08	6	
-09	FTSH-50-CN-09	5	
-10	FTSH-50-CN-10	5	
-11	FTSH-50-CN-11	4	
-12	FTSH-50-CN-12	4	
-13	FTSH-50-CN-13	3	
-14	FTSH-50-CN-14	3	
-15	FTSH-50-CN-15	3	
-16	FTSH-50-CN-16	3	
-17	FTSH-50-CN-17	2	
-18	FTSH-50-CN-18	2	
-19	FTSH-50-CN-19	2	
-20	FTSH-50-CN-20	2	
-21	FTSH-50-CN-21	2	
-22	FTSH-50-CN-22	2	
-23	FTSH-50-CN-23	2	
-24	FTSH-50-CN-24	2	
-25	FTSH-50-CN-25	2	









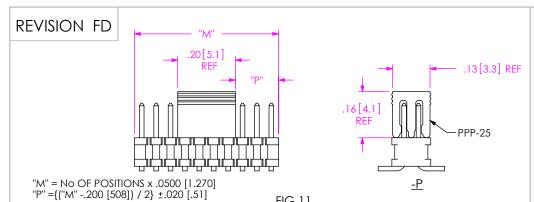


 TABLE 5

 OPTION(S)
 PAD
 MIN. POS

 NONE, -A
 PPP-25**
 4

 -EJ, -EJC, -EJM
 PPP-41
 10

NONE, -A PPP-25** 4

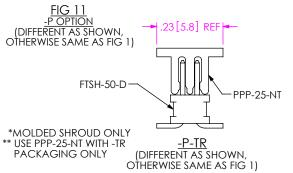
-EJ, -EJC, -EJM PPP-41 10

-ES, -EC, -EP, -EL PPP-25** 9

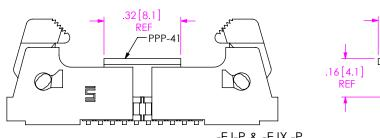
-EPC PPP-25** 5*

-K PPP-25-KT 5

-K-EJ PPP-25-KT 10



.32 [8.1] REF



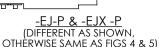
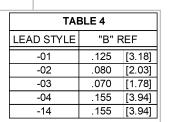
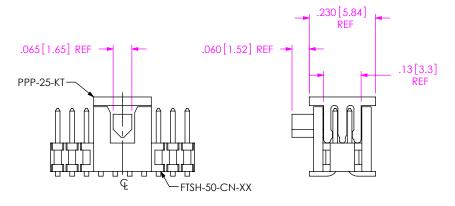


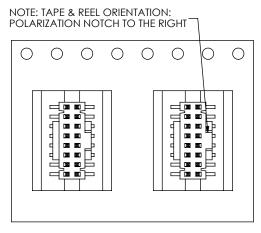
FIG 12

*-M: METAL PICK & PLACE PAD





<u>-K-P-TR</u> (DIFFERENT AS SHOWN, OTHERWISE SAME AS FIG 2)



TAPE & REEL VIEW

USER DIRECTION OF UN-REELING POCKET NOT DETAILED

(DIFFERENT AS SHOWN, OTHERWISE SAME AS FIG 1) (NOT AVAILABLE WITH -K OPTION) (5 POS MIN) * = NOT ENGINEERING APPROVED "M" REF "P" .250 [6.35] MPP-22-5 "B" FTSH-50-D "M" = No OF POSITIONS x .0500[1.270]

"P" = $\{("M" - .250[6.35]) / 2\} \pm .020[0.51]$

THIS DOCUMENT CONTAINS CONFIDENTIAL AND PROPRIETARY INFORMATION AND ALL DESIGN, MANUFACTURING, REPRODUCTION, USE, PATENT RIGHTS AND SALES RIGHTS ARE EXPRESSLY RESERVED BY SAMITE, INC. THIS DOCUMENT SHALL NOT BE DESCLOSED, IN WHOLE OR PART, TO ANY UNAUTHORIZED PERSON OR ENTITY NOR REPRODUCED, TRANSFERRED OR INCOMPORATED IN ANY MANUFE WITHOUT THE EXPRESS WRITTEN CONSENS TO SAMITE, INC.

PROPRIETARY NOTE

DO NOT SCALE DRAWING

SHEET SCALE: 3:1



520 PARK EAST BLVD, NEW ALBANY, IN 47150 PHONE: 812-944-6733 FAX: 812-948-5047 e-Mail info@SAMTEC.com code 55322

DESCRIPTION:

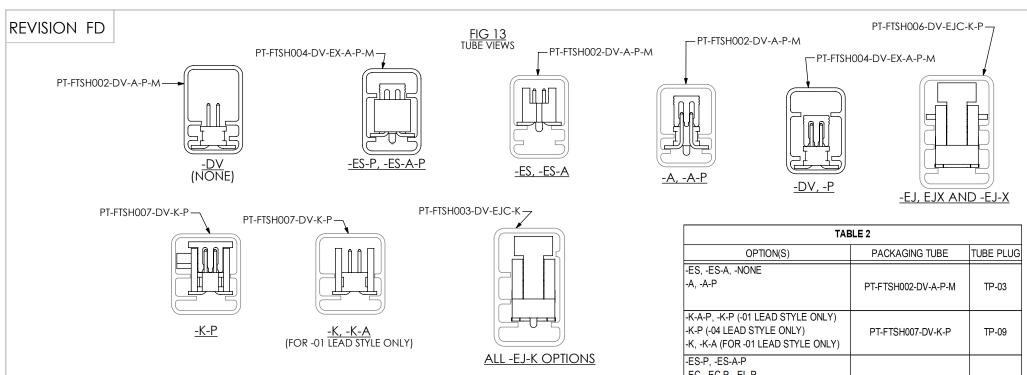
.050 x .050 CL DOUBLE VERTICAL SMT TERMINAL STRIP

WG NO

FTSH-1XX-XX-XXX-DV-XXX-XXX

BY: PURVIS 10/12/1995 SHEET 4 OF 5

F:\DWG\MISC\MKTG\FTSH-1XX-XXX-DV-XXX-XXX-MKT.SLDDRW



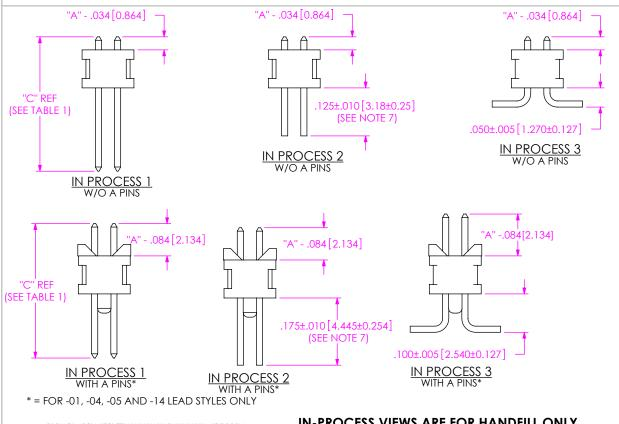


TABLE 2				
OPTION(S)	PACKAGING TUBE	TUBE PLUG		
-ES, -ES-A, -NONE -A, -A-P	PT-FTSH002-DV-A-P-M	TP-03		
-K-A-P, -K-P (-01 LEAD STYLE ONLY) -K-P (-04 LEAD STYLE ONLY) -K, -K-A (FOR -01 LEAD STYLE ONLY)	PT-FTSH007-DV-K-P	TP-09		
-ES-P, -ES-A-P -EC, -EC-P, -EL-P -EP, -EP-A, EP-P, -EP-A-P -EPC, -EPC-D, -EPC-P -EL, -EL-A, -EL-A-P -P (ALL LEAD STYLES)	PT-FTSH004-DV-EX-A-P-M	TP-03		
-EJ-K, -EJ-K-P -EJ-K-A, -EJ-K-A-P	PT-FTSH003-DV-EJC-K	TP-03		
-EJ, -EJ-P, -EJ-A-P, -EJ-A, -EJM, -EJC	PT-FTSH006-DV-EJC-K-P	TP-03		

PROPRIETARY NOTE

THIS DOCUMENT CONTAINS CONFIDENTIAL AND PROPRIETARY INFORMATION AND ALL DESIGN, MANUFACTURING, REPRODUCTION, USE, PATENT RIGHTS AND SALES RIGHTS ARE EXPRESSLY RESERVED BY SAMTEC, INC. THIS DOCUMENT SHALL NOT BE DISCLOSED, IN WHOLE OR PART, TO ANY UNAUTHORIZED PERSON OR ENTITY NOR REPRODUCED, TRANSFERRED OR INCORPORATED IN ANY OTHER PROJECT IN ANY MANNER WITHOUT THE EXPRESS WRITTEN CONSENT OF SAMTEC, INC.

DO NOT SCALE DRAWING

SHEET SCALE: 2:1



520 PARK EAST BLVD, NEW ALBANY, IN 47150 PHONE: 812-944-6733 FAX: 812-948-5047 e-Mail info@SAMTEC.com

DESCRIPTION

.050 x .050 CL DOUBLE VERTICAL SMT TERMINAL STRIP

FTSH-1XX-XX-XXX-DV-XXX-XXX 10/12/1995 SHEET 5 OF 5 BY: PURVIS

F:\DWG\MISC\MKTG\FTSH-1XX-XXX-DV-XXX-XXX-MKT.SLDDRW

IN-PROCESS VIEWS ARE FOR HANDFILL ONLY