
The product information in this catalog is for reference only. Please request the Engineering Drawing for the most current and accurate design information. All non-RoHS products have been discontinued, or will be discontinued soon. Please check the products status on the Hirose website RoHS search at www.hirose-connectors.com, or contact your Hirose sales representative.

2.54mm Pitch Low Profile Connector

HIF3FB and HIF3FC Series



Features

1. Flux Prevention

HIF3FC series straight type takes complete flux tight measures.

2. Low Profile

The pin header is a low profile of height 9.2mm. The board to board clearance is 12.2mm for stacking connection.

Applications

Computers, termination equipment, various kinds of electronic equipment, Office Automation machines and so on

Product Specifications

Rating	Current rating: 1A Voltage rating: 200V AC			Storage Temperature Range: -10 to +60°C (Note 2) Operating Humidity Range: 40 to 70% (Note 2)		
Item	Specification		Condition			
1. Insulation Resistance	1000M ohms		500V DC			
2. Withstanding Voltage	No flashover or insulati	No flashover or insulation breakdown.		650V AC/1 minute.		
3. Contact Resistance	15m ohms max.		0.1A			

4. Vibration	No electrical discontinuity of 1μ s or more	Frequency: 10 to 55 Hz, single amplitude of 0.75 mm, 2 hours in each of the 3 directions.		
5. Humidity (Steady state)	Insulation resistance: 1000M ohms min	96 hours at temperature of $40^\circ\!C$ and humidity of 90% to 95%		
6. Temperature Cycle	No damage, cracks, or parts looseness.	(-55°C: 30 minutes→15 to 35°C: 5 minutes max.→ 85°C: 30 minutes→15 to 35°C: 5 minutes max.) 5 cycles		
7. Durability (Mating/un-mating)	Contact resistance: 15 m ohms max.	500 cycles		
8 Resistance to Soldering heat	No deformation of components affecting performance.	Solder bath: 260°C for 10 seconds		
O. Resistance to Soluening heat	no deformation of components affecting performance.	Manual soldering: 350°C for 3 seconds		

Note 1: Includes temperature rise caused by current flow.

Note 2: The term "storage" refers to products stored for long period of time prior to mounting and use. Operating Temperature Range and Humidity range covers non conducting condition of installed connectors in storage, shipment or during transportation.

Note 3. Information contained in this catalog represents general requirements for this Series. Contact us for the drawings and specifications for a specific part number shown.

Material


Pa	irts	Material	Finish	Remarks
Insu	lator	PBT	Black	UL94V-0
Contact	Pin header	Brass	Contact area : Gold plated	
Contact	Receptacle	Copper alloy	Termination area : Pure tin plated	

Ordering Information

HIF3FC- * P A - 2.54 I	DSA 🚺	Series Name	e : HIF3FB (60, 64 contacts)	A: Selective gold plating
0 2 3 4 5	6		: HIF3FC (10~50 contacts)	Contact pitch: 2.54mm
	•	Number of cor	ntacts: 10, 14, 16, 20, 26, 30, 34, 40, 50, 60, 64	6 Contact type
	•	3 P	: Pin header	DSA : Straight type
		D	: Socket	DS : Right angle type

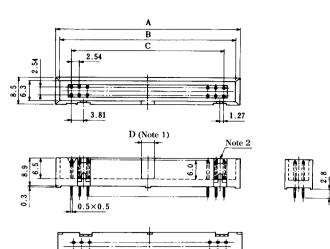
The product information in this catalog is for reference only. Please request the Engineering Drawing for the most current and accurate design information. All non-Roh Supports bave beneficience to support the support of the conduct status on the Hirose website Roh's search at www.hirose-connectors.com, or contact your Hirose sales representative.

Straight Type Pin Header



Note 1: Two types of 50 contacts are available. Please use products according to the table as shown below.

Note 2: The number of polarizing key mounted positions differs according to products. Please refer to the table as shown below. Note 3: The 10 contact type has no standoff at the center. Note 4: * indicates the number of contacts.




HER

Note 4

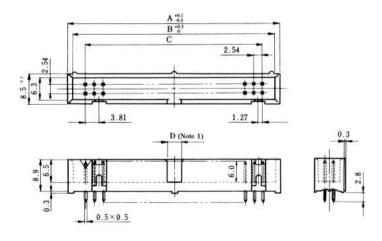
Note 3



Part Number	CL No.	Number of Contacts	А	В	С	D (Note 1)	Polarizing Key Mounted Position(Note 2)	RoHS
HIF3FC -10PA-2.54DSA(71)	616-0161-4-71	10	20.2	17.5	10.16	4.1	None	
HIF3FC -14PA-2.54DSA(71)	616-0162-7-71	14	25.28	22.58	15.24	4.1	1 point on the left side	
HIF3FC -16PA-2.54DSA(71)	616-0163-0-71	16	27.82	25.12	17.78	4.1		
HIF3FC -20PA-2.54DSA(71)	616-0164-2-71	20	32.9	30.2	22.86	4.1		
HIF3FC -26PA-2.54DSA(71)	616-0165-5-71	26	40.52	37.82	30.48	4.1]	YES
HIF3FC -30PA-2.54DSA(71)	616-0166-8-71	30	45.6	42.9	35.56	4.1	1 point on the right and left	TES
HIF3FC -34PA-2.54DSA(71)	616-0167-0-71	34	50.68	47.98	40.64	4.1	sides, respectively	
HIF3FC -40PA-2.54DSA(71)	616-0168-3-71	40	58.30	55.60	48.26	4.1		
HIF3FC -50PA-2.54DSA(71)	616-0169-6-71	50	71.0	68.3	60.96	4.1		
HIF3FCA-50PA-2.54DSA(71)	616-0170-5-71	50	71.0	68.3	60.96	26.96		



Note 1: Two types are available. Please use them according to the table as shown below.






Unit: mm

Part Number	CL No.	Number of Contacts	А	В	С	D (Note 1)	Polarizing Key Mounted Position	RoHS
HIF3FB -60PA-2.54DSA(71)	616-0130-0-71	60	83.7	81.0	73.66	4.1		
HIF3FBA-60PA-2.54DSA(71)	616-0142-0-71	60	83.7	81.0	73.66	26.96	1 point on the right and left	YES
HIF3FB -64PA-2.54DSA(71)	616-0131-3-71	64	88.78	86.1	78.74	4.1	sides, respectively	IE9
HIF3FBA-64PA-2.54DSA(71)	616-0143-2-71	64	88.78	86.1	78.74	26.96		

The product information in this catalog is for reference only. Please request the Engineering Drawing for the most current and accurate design information. All non-RoHS products have been discontinued, or will be discontinued soon. Please check the products status on the Hir**phryserie BHD Hirther wybriesse 20:54 Hirther Constants for the Constant of Constants on the Products status on the Hirphryserie BHD Hirther wybriesse 20:54 Hirther Constants for the Constant of Constants of of Constant**

■Right Angle Type Pin Header

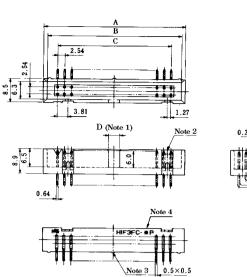


Note 1: Two types of 50 contacts are available. Please use products according to the table as shown below.

Note 2: The number of polarizing key mounted positions differs according to products. Please refer to the table as shown below.

Note 3: The 10 contact type has no standoff at the center.


Note 4: * indicates the number of contacts.



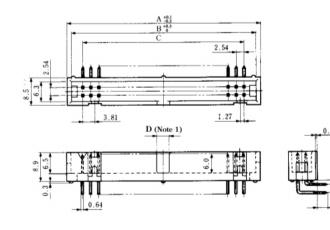


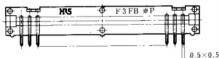
Unit: mm

Part Number	CL No.	Number of Contacts	А	В	С	D (Note 1)	Polarizing Key Mounted Position(Note 2)	RoHS
HIF3FC -10PA-2.54DS(71)	616-0061-0-71	10	20.2	17.5	10.16	4.1	None	
HIF3FC -14PA-2.54DS(71)	616-0062-2-71	14	25.28	22.58	15.24	4.1	1 point on the left side	
HIF3FC -16PA-2.54DS(71)	616-0063-5-71	16	27.82	25.12	17.78	4.1		
HIF3FC -20PA-2.54DS(71)	616-0064-8-71	20	32.9	30.2	22.86	4.1		
HIF3FC -26PA-2.54DS(71)	616-0065-0-71	26	40.52	37.82	30.48	4.1	1 point on the right and left	YES
HIF3FC -30PA-2.54DS(71)	616-0066-3-71	30	45.6	42.9	35.56	4.1		
HIF3FC -34PA-2.54DS(71)	616-0067-6-71	34	50.68	47.98	40.64	4.1	sides, respectively	
HIF3FC -40PA-2.54DS(71)	616-0068-9-71	40	58.30	55.60	48.26	4.1	_	
HIF3FC -50PA-2.54DS(71)	616-0069-1-71	50	71.0	68.3	60.96	4.1		
HIF3FCA-50PA-2.54DS(71)	616-0070-0-71	50	71.0	68.3	60.96	26.96		



Note 1: Two types are available. Please use them according to the table as shown below.






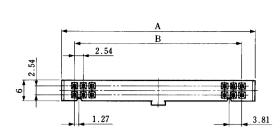
Unit: mm

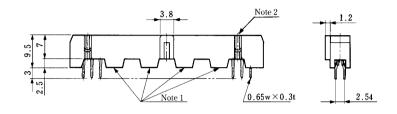
Part Number	CL No.	Number of Contacts	А	В	С	D (Note 1)	Polarizing Key Mounted Position	RoHS
HIF3FB -60PA-2.54DS(71)	616-0030-6-71	60	83.7	81.0	73.66	4.1		
HIF3FBA-60PA-2.54DS(71)	616-0042-5-71	60	83.7	81.0	73.66	26.96	1 point on the right and left	YES
HIF3FB -64PA-2.54DS(71)	616-0031-9-71	64	88.78	86.1	78.74	4.1	sides, respectively	TES
HIF3FBA-64PA-2.54DS(71)	616-0043-8-71	64	88.78	86.1	78.74	26.96		

The product information in this catalog is for reference only. Please request the Engineering Drawing for the most current and accurate design information. All non-Roh Supports bave beneficience to support the support of the conduct status on the Hirose website Roh's search at www.hirose-connectors.com, or contact your Hirose sales representative.

Straight Type Receptacle









					Ur	nit: mm
Part Number	CL No.	Number of Contacts	А	В	Polarizing Key Mounted Position	RoHS
HIF3FB-10DA-2.54DSA(71)	616-0201-7-71	10	17.27	10.16	None	
HIF3FB-16DA-2.54DSA(71)	616-0203-2-71	16	24.89	17.78		
HIF3FB-20DA-2.54DSA(71)	616-0204-5-71	20	29.97	22.86		
HIF3FB-26DA-2.54DSA(71)	616-0205-8-71	26	37.59	30.48		
HIF3FB-30DA-2.54DSA(71)	616-0206-0-71	30	42.67	35.56	1 point on the right and left	YES
HIF3FB-34DA-2.54DSA(71)	616-0207-3-71	34	47.75	40.64	sides, respectively	
HIF3FB-40DA-2.54DSA(71)	616-0208-6-71	40	55.37	48.26		
HIF3FB-50DA-2.54DSA(71)	616-0209-9-71	50	68.07	60.96		
HIF3FB-60DA-2.54DSA(71)	616-0210-8-71	60	80.77	73.66		

Note 1: Standoff number differs according to products.

Note 2: The polarizing key number differs according to products.