General purpose transistor (isolated dual transistors)

IMX25

ROHM

Features

1) Two 2SD2704K chips in a SMT package.

- 2) Mounting possible with SMT3 automatic mounting machine.
- 3) Transistor elements are independent, eliminating interference.

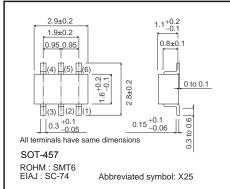
4) Mounting cost and area can be cut in half.

Structure

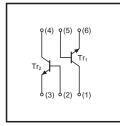
Epitaxial planar type NPN silicon transistor

The following characteristics apply to both Tr1 and Tr2.

•Dimensions (Unit : mm)



Inner circuit



•Absolute maximum ratings (Ta=25°C)

Parameter	Symbol	Limits	Unit
Collector-base voltage	Vсво	50	V
Collector-emitter voltage	Vceo	20	V
Emitter-base voltage	Vebo	25	V
Collector current	lc	300	mA
Power dissipation	Pd	300(TOTAL)	mW *
Junction temperature	Tj	150	°C
Storage temperature	Tstg	-55 to +150	°C

* 200mW per element must not be exceeded.

•Electrical characteristics (Ta=25°C)

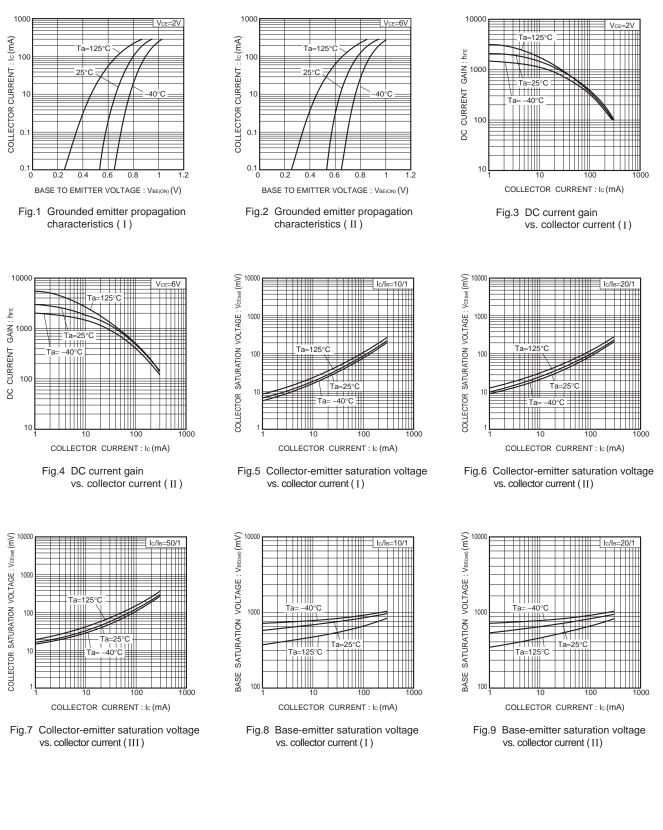
Parameter	Symbol	Min.	Тур.	Max.	Unit	Conditions
Collector-base breakdown voltage	ВУсво	50	-	-	V	Ic=10μA
Collector-emitter breakdown voltage	BVCEO	20	_	-	V	Ic=1mA
Emitter-base breakdown voltage	ВVево	25	_	-	V	Iε=10μA
Collector cutoff current	Ісво	-	_	0.1	μΑ	Vcb=50V
Emitter cutoff current	Іево	-	-	0.1	μΑ	Veb=25V
Collector-emitter saturation voltage	VCE(sat)	-	50	100	mV	Ic/IB=30mA/3mA
DC current transfer ratio	hfe	820	_	2700	-	Vce=2V, Ic=4mA
Transition frequency	fт	-	35	-	MHz	Vce=6V, Ie=-4mA, f=10MHz
Output capacitance	Cob	-	3.9	-	pF	Vcb=10V, IE=0A, f=1MHz
Output On-resistance	Ron	-	0.7	-	Ω	Iв=5mA, V≔100mVrms, f=1kHz

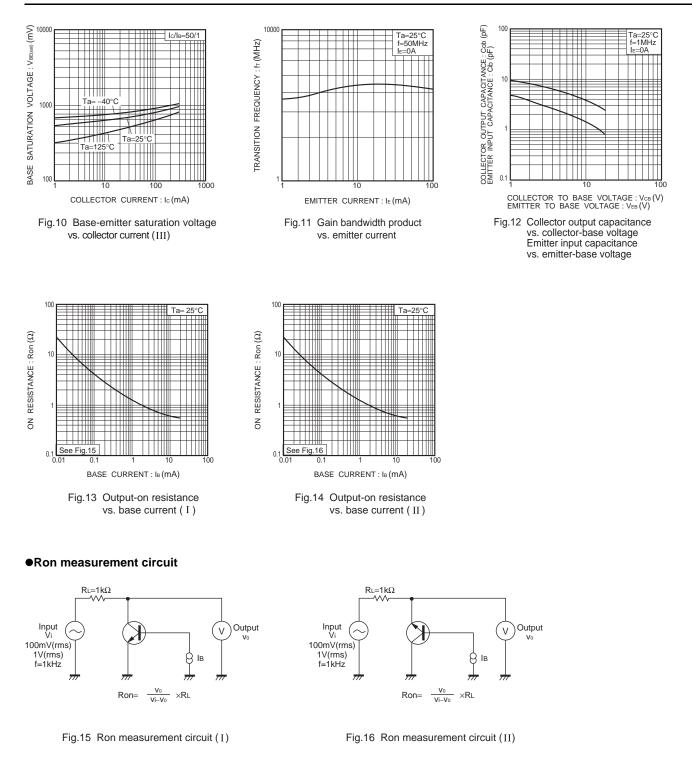
Packaging specifications

	Packaging type	Taping
	Code	T110
Part No.	Basic ordering unit (pieces)	3000
IMX25		0

Data Sheet

•Electrical characteristic curves





This product might cause chip aging and breakdown under the large electrified environment. Please consider to design ESD protection circuit.

	copying or reproduction of this document, in part or in whole, is permitted without the asent of ROHM Co.,Ltd.
The	e content specified herein is subject to change for improvement without notice.
"Pr	e content specified herein is for the purpose of introducing ROHM's products (hereinafte oducts"). If you wish to use any such Product, please be sure to refer to the specifications ich can be obtained from ROHM upon request.
illu	amples of application circuits, circuit constants and any other information contained herein strate the standard usage and operations of the Products. The peripheral conditions mus taken into account when designing circuits for mass production.
Ho	eat care was taken in ensuring the accuracy of the information specified in this document wever, should you incur any damage arising from any inaccuracy or misprint of such prmation, ROHM shall bear no responsibility for such damage.
exa imp oth	e technical information specified herein is intended only to show the typical functions of an imples of application circuits for the Products. ROHM does not grant you, explicitly o plicitly, any license to use or exercise intellectual property or other rights held by ROHM and er parties. ROHM shall bear no responsibility whatsoever for any dispute arising from the of such technical information.
equ	Products specified in this document are intended to be used with general-use electronic upment or devices (such as audio visual equipment, office-automation equipment, commu ation devices, electronic appliances and amusement devices).
The	Products specified in this document are not designed to be radiation tolerant.
	ile ROHM always makes efforts to enhance the quality and reliability of its Products, a duct may fail or malfunction for a variety of reasons.
aga fail sha	ase be sure to implement in your equipment using the Products safety measures to guard ainst the possibility of physical injury, fire or any other damage caused in the event of the ure of any Product, such as derating, redundancy, fire control and fail-safe designs. ROHM all bear no responsibility whatsoever for your use of any Product outside of the prescribed uppe or not in accordance with the instruction manual.
sys ma ins cor of t	e Products are not designed or manufactured to be used with any equipment, device o tem which requires an extremely high level of reliability the failure or malfunction of which y result in a direct threat to human life or create a risk of human injury (such as a medica trument, transportation equipment, aerospace machinery, nuclear-reactor controller, fuel- ntroller or other safety device). ROHM shall bear no responsibility in any way for use of any the Products for the above special purposes. If a Product is intended to be used for any ch special purpose, please contact a ROHM sales representative before purchasing.
be	ou intend to export or ship overseas any Product or technology specified herein that ma controlled under the Foreign Exchange and the Foreign Trade Law, you will be required to ain a license or permit under the Law.



Thank you for your accessing to ROHM product informations. More detail product informations and catalogs are available, please contact us.

ROHM Customer Support System

http://www.rohm.com/contact/