


- High voltage type (2.7V).
- Suitable for quick charge and discharge.
- Wide temperature range (- 25 to +70°C).
- Compliant to the RoHS directive (2002/95/EC).

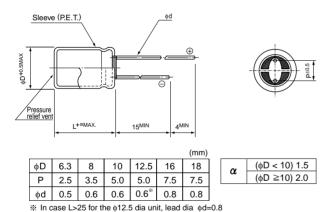




■ Specifications

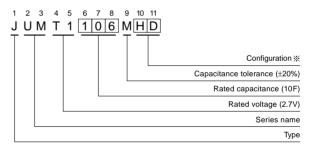
Item	Performance Characteristics						
Category Temperature Range	− 25 to +70°C						
Rated Voltage Range	2.7V						
Rated Capacitance Range	0.47 to 47F See Note						
Capacitance Tolerance	±20%, 20°C						
Leakage Current	0.5C (mA) [C : Rated Capacitance(F)] (After 30 minutes' application of rated voltage, 2.7V)						
Stability at Low Temperature	Capacitance (-25°C) / Capacitance (+20°C) ×100 ≥ 70%						
ESR, DCR*	Refer to the list below (20°C). *DC internal resistance						
Endurance	The specifications listed at right shall be met when the capacitors	Capacitance change	Within ±30% of the initial capacitance value				
	are restored to 20°C after the rated voltage is applied for 1000 hours	ESR	300% or less than the initial specified value				
	at 70°C.	Leakage current	Less than or equal to the initial specified value				
Shelf Life	The specifications listed at right shall be met when the capacitors are restored to 20°C after storing the capacitors under no load	Capacitance change	Within ±30% of the initial capacitance value				
		ESR	300% or less than the initial specified value				
	for 1000 hours at 70°C.	Leakage current	Less than or equal to the initial specified value				
Marking	Printed with white color letter on black sleeve.						

Drawing



• Please refer to page 20 for end seal configulation.

Type numbering system (Example: 2.7V 10F)



Configuration

φD	Pb-free lead finishing Pb-free PET sleeve			
6.3	ED			
8 • 10	PD			
12.5 to 18	HD			

Dimensions

Rated Voltage (Code)	Rated Capacitance (F)	Code	ESR (Ω) (at 1kHz)	DCR (Ω)	Case size φ D × L (mm)
2.7V (T1)	0.47	474	4	9	6.3×9
	1.0	105	2	5	8×11.5
	2.2	225	2	2	8×20
	3.3	335	1	1.5	10×20
	4.7	475	0.4	1	12.5 × 20
	10	106	0.2	0.3	12.5 × 31.5
	22	226	0.2	0.2	16×31.5
	33	336	0.1	0.1	18×31.5
	47	476	0.1	0.1	18×40

Note:

The capacitance calculated from discharge time (ΔT) with constant current (i) after 30minuite charge with rated voltage (2.7V).

The discharge current (i) is $0.01 \times F$ (rated capacitance).

A discharge time ($\Delta T)$ measured between 2V and 1V with constant current.

The capacitance calculated bellow.

Capacitance (F) = $i \times \Delta T$