

#### SUBMINIATURE SOLID STATE LAMP

Part Number: KM2520SGC01 Super Bright Green

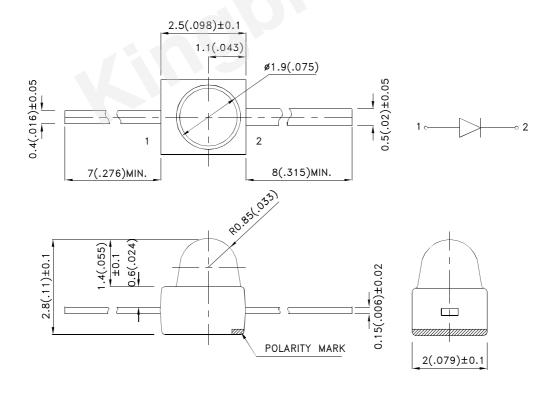
#### **Features**

- Subminiature package.
- Long life solid state reliability.
- Low package profile.
- Moisture sensitivity level : level 3.
- RoHS compliant.

#### **Description**

The Super Bright Green source color devices are made with Gallium Phosphide Green Light Emitting Diode.

## **Package Dimensions**



- 1. All dimensions are in millimeters (inches).
- 2. Tolerance is ±0.25(0.01") unless otherwise noted.
- S. Lead spacing is measured where the leads emerge from the package.
   The specifications, characteristics and technical data described in the datasheet are subject to change without prior notice.

DATE: APR/01/2013 SPEC NO: DSAA9681 **REV NO: V.13B** PAGE: 1 OF 4 CHECKED: Allen Liu APPROVED: WYNEC DRAWN: F.Cui ERP: 1202000628

# Kingbright

### **Selection Guide**

Part No.	Dice	Lens Type	lv (mcd) [2] @ 20mA		Viewing Angle [1]
	7.		Min.	Тур.	201/2
KM2520SGC01	Super Bright Green (GaP)	Water Clear	40	90	20°

#### Notes:

- 1. θ1/2 is the angle from optical centerline where the luminous intensity is 1/2 of the optical peak value.
- 2. Luminous intensity/ luminous Flux: +/-15%.
- 3. Luminous intensity value is traceable to the CIE127-2007 compliant national standards.

### Electrical / Optical Characteristics at TA=25°C

Symbol	Parameter	Device	Тур.	Max.	Units	Test Conditions
λpeak	Peak Wavelength	Super Bright Green	565		nm	IF=20mA
λD [1]	Dominant Wavelength	Super Bright Green	568		nm	IF=20mA
Δλ1/2	Spectral Line Half-width	Super Bright Green	30		nm	IF=20mA
С	Capacitance	Super Bright Green	15		pF	VF=0V;f=1MHz
VF [2]	Forward Voltage	Super Bright Green	2.2	2.5	V	IF=20mA
IR	Reverse Current	Super Bright Green		10	uA	VR = 5V

- 1.Wavelength: +/-1nm.
- Forward Voltage: +/-0.1V.
   Wavelength value is traceable to the CIE127-2007 compliant national standards.

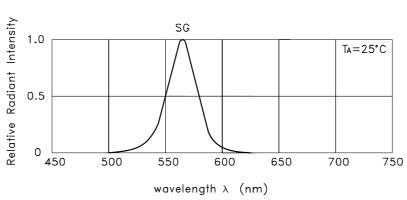
## Absolute Maximum Ratings at TA=25°C

Parameter	Super Bright Green	Units	
Power dissipation	62.5	mW	
DC Forward Current	25	mA	
Peak Forward Current [1]	140	mA	
Reverse Voltage	5	V	
Operating/Storage Temperature	-40°C To +85°C		
Lead Solder Temperature [2]	260°C For 3 Seconds		
Lead Solder Temperature [3]	260°C For 5 Seconds		

- 1. 1/10 Duty Cycle, 0.1ms Pulse Width.
- 2. 2mm below package base.
   3. 5mm below package base.

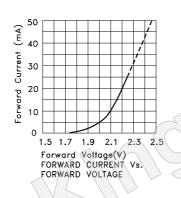
SPEC NO: DSAA9681 **REV NO: V.13B** DATE: APR/01/2013 PAGE: 2 OF 4 **APPROVED: WYNEC CHECKED: Allen Liu** DRAWN: F.Cui ERP: 1202000628

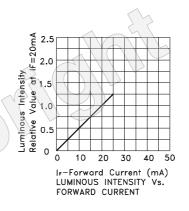
# Kingbright

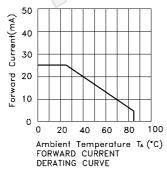


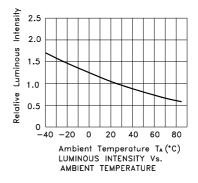
RELATIVE INTENSITY Vs. WAVELENGTH

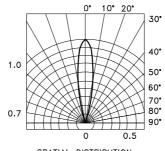
## Super Bright Green KM2520SGC01









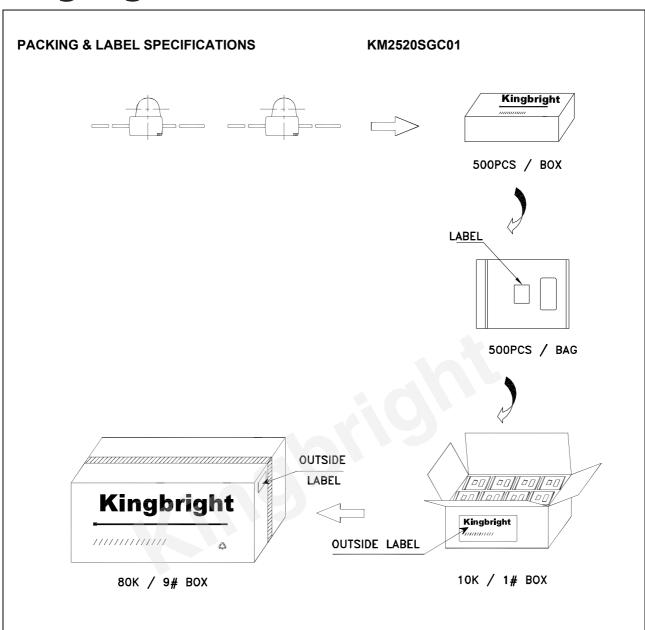


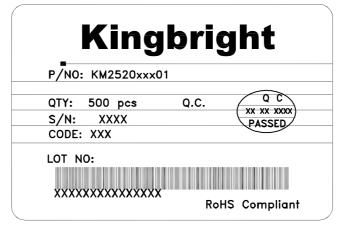
SPATIAL DISTRIBUTION

 SPEC NO: DSAA9681
 REV NO: V.13B
 DATE: APR/01/2013
 PAGE: 3 OF 4

 APPROVED: WYNEC
 CHECKED: Allen Liu
 DRAWN: F.Cui
 ERP: 1202000628

# **Kingbright**





Detailed application notes are listed on our website. http://www.kingbright.com/application\_notes

SPEC NO: DSAA9681 APPROVED: WYNEC REV NO: V.13B CHECKED: Allen Liu DATE: APR/01/2013 DRAWN: F.Cui PAGE: 4 OF 4 ERP: 1202000628