

3.2x1.6mm SMD CHIP LED LAMP

Part Number: KP-3216SRC-PRV

Super Bright Red

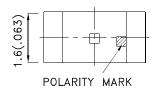
Features

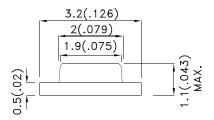
- 3.2mmx1.6mm SMT LED, 1.1mm thickness.
- Low power consumption.
- Wide viewing angle.
- Ideal for backlight and indicator.
- Various colors and lens types available.
- Package: 2000pcs / reel.
- Moisture sensitivity level : level 3.
- RoHS compliant.

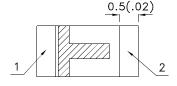
Description

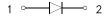
The Super Bright Red source color devices are made with Gallium Aluminum Arsenide Red Light Emitting Diode.

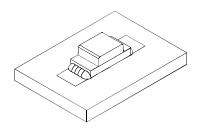
Package Dimensions











SPEC NO: DSAB4968

APPROVED: WYNEC

- 1. All dimensions are in millimeters (inches).
- 2. Tolerance is ±0.2(0.0079") unless otherwise noted.
- 3. The specifications, characteristics and technical data described in the datasheet are subject to change without prior notice. 4.The device has a single mounting surface. The device must be mounted according to the specifications.

REV NO: V.15

CHECKED: Allen Liu

DATE: SEP/18/2010 PAGE: 1 OF 5 ERP: 1203000412

DRAWN: C.H.HAN

Selection Guide

Part No.	Dice	Lens Type	lv (mcd) [2] @ 20mA		Viewing Angle [1]
		,	Min.	Тур.	201/2
KP-3216SRC-PRV	Super Bright Red (GaAlAs)	Water Clear	55	100	120°

- 1. θ1/2 is the angle from optical centerline where the luminous intensity is 1/2 of the optical peak value. 2. Luminous intensity/ luminous Flux: +/-15%.

Electrical / Optical Characteristics at TA=25°C

Symbol	Parameter	Device	Тур.	Max.	Units	Test Conditions
λpeak	Peak Wavelength	Super Bright Red	660		nm	IF=20mA
λD [1]	Dominant Wavelength	Super Bright Red	640		nm	IF=20mA
Δλ1/2	Spectral Line Half-width	Super Bright Red	20		nm	I=20mA
С	Capacitance	Super Bright Red	45		pF	VF=0V;f=1MHz
VF [2]	Forward Voltage	Super Bright Red	1.85	2.5	V	IF=20mA
lR	Reverse Current	Super Bright Red		10	uA	V _R =5V

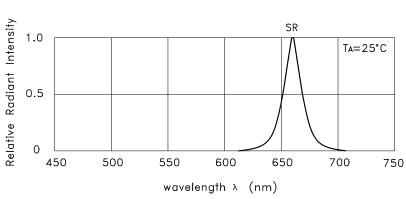
- 1.Wavelength: +/-1nm.
- 2. Forward Voltage: +/-0.1V.

Absolute Maximum Ratings at TA=25°C

Parameter	Super Bright Red	Units	
Power dissipation	75	mW	
DC Forward Current	30	mA	
Peak Forward Current [1]	155	mA	
Reverse Voltage	5	V	
Operating Temperature	-40°C To +85°C		
Storage Temperature	-40°C To +85°C		

1. 1/10 Duty Cycle, 0.1ms Pulse Width.

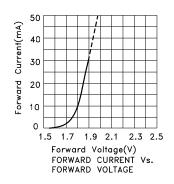
SPEC NO: DSAB4968 **REV NO: V.15** DATE: SEP/18/2010 PAGE: 2 OF 5 APPROVED: WYNEC **CHECKED: Allen Liu** DRAWN: C.H.HAN ERP: 1203000412

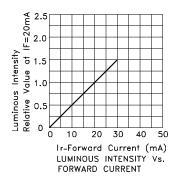


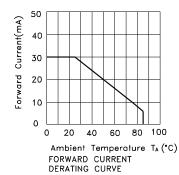
RELATIVE INTENSITY Vs. WAVELENGTH

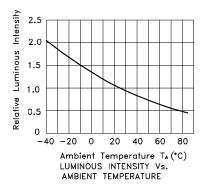
Super Bright Red

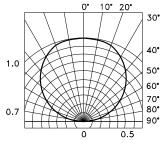
KP-3216SRC-PRV











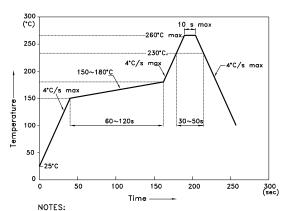
SPATIAL DISTRIBUTION

SPEC NO: DSAB4968 **REV NO: V.15 DATE: SEP/18/2010** PAGE: 3 OF 5 APPROVED: WYNEC **CHECKED: Allen Liu** ERP: 1203000412 DRAWN: C.H.HAN

KP-3216SRC-PRV

Reflow soldering is recommended and the soldering profile is shown below. Other soldering methods are not recommended as they might cause damage to the product.

Reflow Soldering Profile For Lead-free SMT Process.




- NOTES:

 1.We recommend the reflow temperature 245°C(+/-5°C). The maximum soldering temperature should be limited to 260°C.

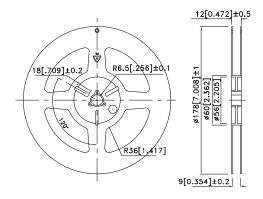
 2.Don't cause stress to the epoxy resin while it is exposed to high temperature.

 3.Number of reflow process shall be 2 times or less.

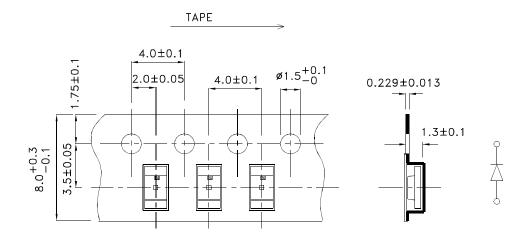
Recommended Soldering Pattern (Units: mm; Tolerance: ± 0.1)



Reel Dimension



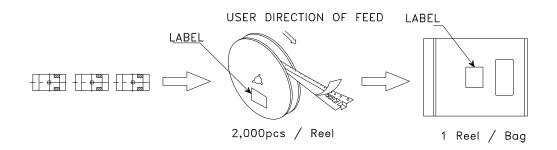
Tape Dimensions (Units: mm)

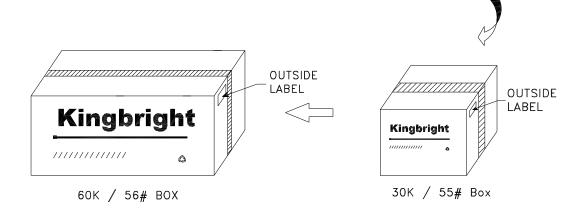


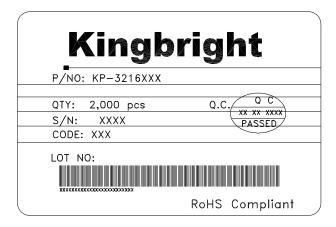
SPEC NO: DSAB4968 **REV NO: V.15 DATE: SEP/18/2010** PAGE: 4 OF 5 APPROVED: WYNEC **CHECKED: Allen Liu** DRAWN: C.H.HAN ERP: 1203000412

PACKING & LABEL SPECIFICATIONS

KP-3216SRC-PRV







SPEC NO: DSAB4968 APPROVED: WYNEC REV NO: V.15 CHECKED: Allen Liu DATE: SEP/18/2010 DRAWN: C.H.HAN PAGE: 5 OF 5 ERP: 1203000412