

#### 3.2x2.4mm SMD CHIP LED LAMP

Part Number: KPD-3224SURCK Hyper Red

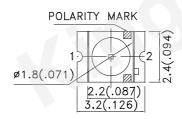
#### **Features**

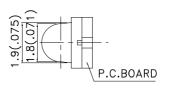
- 3.2x2.4mm SMT LED, 2.4mm thickness.
- Low power consumption.
- Ideal for backlight and indicator.
- Various colors and lens types available.
- Package: 1500pcs / reel.
- Moisture sensitivity level : level 3.
- RoHS compliant.

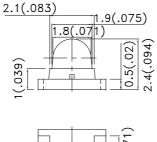
### **Description**

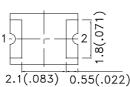
The Hyper Red source color devices are made with Al-GaInP on GaAs substrate Light Emitting Diode.

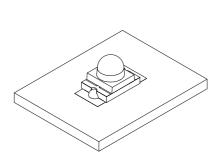
### **Package Dimensions**











- 1. All dimensions are in millimeters (inches).
- 2. Tolerance is ±0.1(0.004") unless otherwise noted.
- The specifications, characteristics and technical data described in the datasheet are subject to change without prior notice.
   The device has a single mounting surface. The device must be mounted according to the specifications.





SPEC NO: DSAB2510 **REV NO: V.16A** DATE: APR/06/2013 PAGE: 1 OF 5 APPROVED: WYNEC **CHECKED: Allen Liu** DRAWN: Q.M.Chen ERP: 1203001083

#### **Selection Guide**

Part No. Dice	Lens Type	lv (mcd) [2] @ 20mA		Viewing Angle [1]	
			Min.	Тур.	201/2
KPD-3224SURCK	Lluman Dad (AlCalaD)	Matan Class	1300	2700	20°
	Hyper Red (AlGaInP)	Water Clear	*700	00 *1500	

#### Notes:

- 1.  $\theta$ 1/2 is the angle from optical centerline where the luminous intensity is 1/2 of the optical peak value.
- 2. Luminous intensity/ luminous Flux: +/-15%.

  \* Luminous intensity value is traceable to the CIE127-2007 compliant national standards.

#### Electrical / Optical Characteristics at TA=25°C

Symbol	Parameter	Device	Тур.	Max.	Units	Test Conditions
λpeak	Peak Wavelength	Hyper Red	645		nm	IF=20mA
λD [1]	Dominant Wavelength	Hyper Red	630		nm	IF=20mA
Δλ1/2	Spectral Line Half-width	Hyper Red	28		nm	IF=20mA
С	Capacitance	Hyper Red	35		pF	VF=0V;f=1MHz
VF [2]	Forward Voltage	Hyper Red	1.95	2.5	V	IF=20mA
lR	Reverse Current	Hyper Red		10	uA	V <sub>R</sub> =5V

#### Notes:

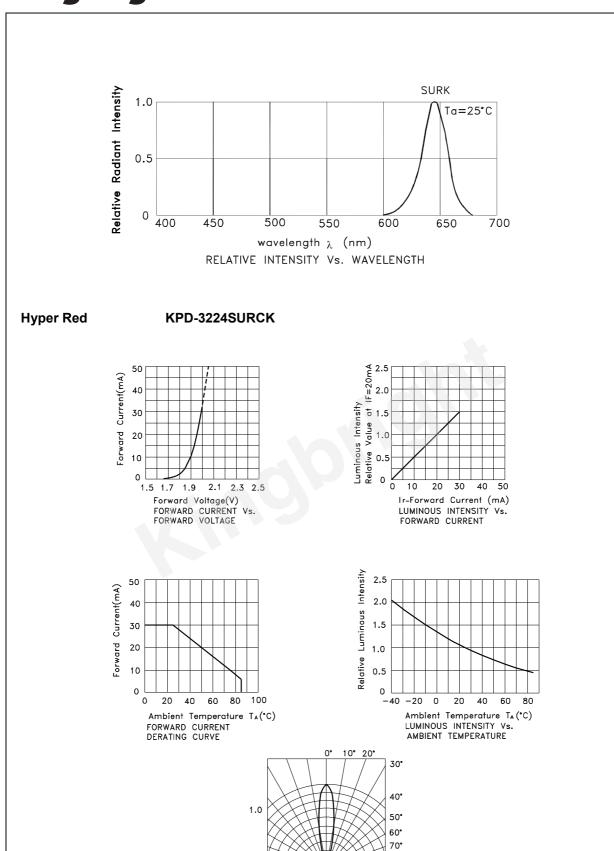
- 1.Wavelength: +/-1nm.
- 2. Forward Voltage: +/-0.1V.
- 3. Wavelength value is traceable to the CIE127-2007 compliant national standards.

#### Absolute Maximum Ratings at TA=25°C

Absolute maximum rutings at 1A 20 0					
Parameter	Hyper Red	Units			
Power dissipation	75	mW			
DC Forward Current	30	mA			
Peak Forward Current [1]	185	mA			
Reverse Voltage	5	V			
Operating Temperature	-40°C To +85°C	-40°C To +85°C			
Storage Temperature	-40°C To +85°C	-40°C To +85°C			

Note: 1. 1/10 Duty Cycle, 0.1ms Pulse Width.

SPEC NO: DSAB2510 **REV NO: V.16A** DATE: APR/06/2013 PAGE: 2 OF 5 **APPROVED: WYNEC CHECKED: Allen Liu** ERP: 1203001083 DRAWN: Q.M.Chen



 SPEC NO: DSAB2510
 REV NO: V.16A
 DATE: APR/06/2013
 PAGE: 3 OF 5

 APPROVED: WYNEC
 CHECKED: Allen Liu
 DRAWN: Q.M.Chen
 ERP: 1203001083

SPATIAL DISTRIBUTION

0.7

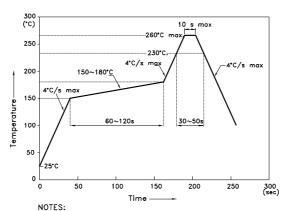
80

90

#### KPD-3224SURCK

Reflow soldering is recommended and the soldering profile is shown below. Other soldering methods are not recommended as they might cause damage to the product.

Reflow Soldering Profile For Lead-free SMT Process.



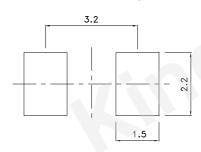
- NOTES:

  1.We recommend the reflow temperature 245°C(+/-5°C). The maximum soldering temperature should be limited to 260°C.

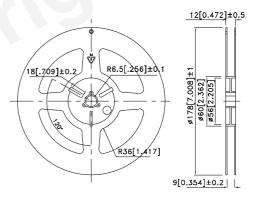
  2.Don't cause stress to the epoxy resin while it is exposed to high temperature.

  3.Number of reflow process shall be 2 times or less.

**Recommended Soldering Pattern** (Units: mm; Tolerance: ± 0.1)

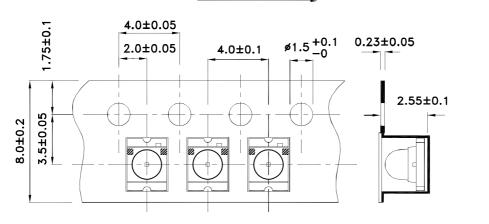


### **Reel Dimension**



**Tape Dimensions** (Units: mm)

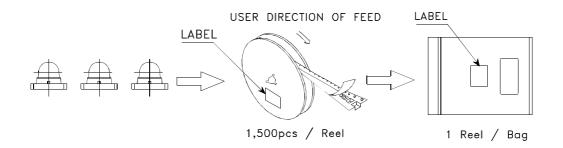
**TAPE** 

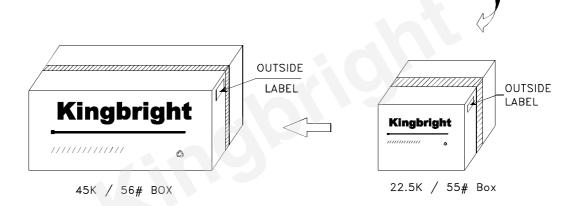


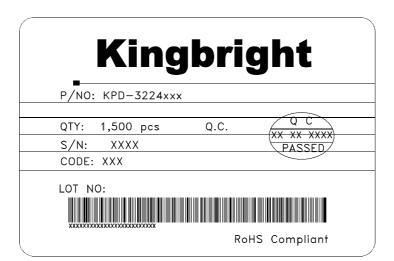
SPEC NO: DSAB2510 **REV NO: V.16A** DATE: APR/06/2013 PAGE: 4 OF 5 **APPROVED: WYNEC CHECKED: Allen Liu** DRAWN: Q.M.Chen ERP: 1203001083

### **PACKING & LABEL SPECIFICATIONS**

#### KPD-3224SURCK







Detailed application notes are listed on our website. http://www.kingbright.com/application\_notes

SPEC NO: DSAB2510 APPROVED: WYNEC REV NO: V.16A CHECKED: Allen Liu DATE: APR/06/2013 DRAWN: Q.M.Chen PAGE: 5 OF 5 ERP: 1203001083