

muRata

Innovator in Electronics

Murata Manufacturing Co., Ltd.

Cat.No.P37E-20

# CONTENTS

PIEZORINGER®, CERAMITONE®, CERAMIPHONE® and "PIEZORINGER" in this catalog are the trademarks of Murata Manufacturing Co., Ltd.

Part Numbering 2 Application Matrix Piezoelectric Diaphragms ———— 6 External Drive Type ———— 6 7 Self Drive Type — Piezoelectric Diaphragms Notice 8 Piezoelectric Sounders External Drive Pin Type — 9 Piezoelectric Sounders External Drive Pin Type Taping —— Piezoelectric Sounders External Drive Lead Wire Type ——— 16 Piezoelectric Sounders External Drive SMD Type ———— 18 Piezoelectric Sounders (External Drive) Circuit/Notice 19 Piezoelectric Ringers (PIEZORINGER®) 20 Pin Type — 20 Lead Wire Type — 20 22 ● Piezoelectric Ringers (PIEZORINGER®) Notice ——— Piezoelectric Sounders Self Drive Pin Type ————— 23 Piezoelectric Sounders (Self Drive) Notice 24 Piezoelectric Buzzers —— 25 25 Pin Type —— Lead Wire Type — 25 27 Piezoelectric Buzzers Notice — Piezoelectric Receiver (CERAMIPHONE®) 28 29 Piezoelectric Receiver Circuit/Notice Piezoelectric Speakers (CERAMITONE®) 30 32 Piezoelectric Sound Components Notice | — 33 Package 34

1

2

3

4

6

7

8

\_

10

<sup>•</sup> The RoHS compliance means that we judge from EU Directive 2002/95/EC the products do not contain lead, cadmium, mercury, hexavalent chromium, PBB and PBDE, except exemptions stated in EU Directive 2002/95/EC annex and impurities existing in natural world.

This statement does not insure the compliance of any of the listed parts with any laws or legal imperatives developed by any EU members individually with regards to the RoHS Directive.

#### Part Numbering

Piezoelectric Sounders/Piezoelectric Buzzers/Piezoelectric Ringers (PIEZORINGER®)

PK | M | 13 | E | P | YH | 40 | 00 | P | -A0 (Part Number)

#### Product ID

Product ID	
PK	Piezoelectric Sound Components

#### 2Product

Code	Product
М	Sounder, Ringer
В	Buzzer

#### **3**Outer Dimensions

Expressed by two figures in mm.

Ex.)	Code	Outer Dimensions
	13	ø12.6mm

#### 4 Drive

Code	Drive
E	External-Drive
s	Self-Drive

#### **5**Outer Electrode Style

Code	Outer Electrode Style
Р	Pin Type
W	Lead Wire Type

#### **6**Structure

Code	Structure
T□	Standing Type
P□	Flat Type Auto-assemble
Υ□	Flat Type/Available for Taping
C	Flat Type/Semi-auto-assemble
	Exclude above mentioned

<sup>☐</sup> means specification of outer electrode.

#### Oscillating Frequency Type

Code	Oscillating Frequency Type
40	Expressed resonant frequency by two-digit alphanumerics. The unit is in 100 hertz (Hz). In case of 4kHz (4000Hz), expressed as "40".

#### 8 Individual Specification Code

Code	Individual Specification Code
00	Two digits express custom specification in characteristics.

#### Special Quality Guarantee

Code	Special Quality Guarantee
Р	Post Plated Terminal
_	Blank

#### Packaging

Code	Packaging
-B0	Bulk
-A0	Radial Taping
-MO	Magazine

Radial taping or magazines are not available for all types. Please contact us.

Packaging Code is blank in the case of types for which radial taping or magazines are not available.



#### Piezoelectric Speakers (CERAMITONE®)

VS B 35 E W H 07 01 B (Part Number)

#### Product ID

Product ID	
vs	Piezoelectric Speakers

#### 2Product

Code	Product
В	Piezoelectric Diaphragms

#### **3**Outer Dimensions

Code	Outer Dimensions
35	ø35mm
50	ø50mm

#### 4 Drive

Code	Drive
E	External Drive

#### **5**Outer Electrode Style

Code	Outer Electrode Style
W	Lead Wire Type

#### **6**Specification of Outer Electrode

Code	Specification of Outer Electrode
Н	available for RoHS

#### Resonant Frequency Type

Code	Resonant Frequency
03	1st Resonant Frequency: 300Hz
07	1st Resonant Frequency: 700Hz

#### 8 Individual Specification Code

Code	Individual Specification Code
01	Characteristics, Style, others

#### 

Code	Numbers of Ceramic
В	Two Elements (The code is omitted when there is only one element.)

#### Piezoelectric Diaphragms

7 N B -31R2 DM -1R5 (Part Number)

#### Product ID

Product ID	
7	Ceramic Material

#### 2Material

Code	Metal Plate Material
В	Brass
N	Nickel Alloy
М	Ni Plated Iron
s	SUS

#### 3Product

Code	Product
В	Piezoelectric Diaphragms

#### **4**Metal Plate Diameter

Code	Metal Plate Diameter
-31R2	A hyphen (-) plus four digits alphanumerics express metal plate outer dimensions. A decimal point is expressed by the capital letter " <b>R</b> ".

If there is no decimal point, the decimal point code is omitted.

#### **5**Form of Piezoelectric Style

Code	Form of Piezoelectric Style
DM	Two digits express shape of ceramics.

For an Ag electrode, this digit remains blank, the corresponding code is omitted.

#### **6**Resonant Frequency Type

Code	Resonant Frequency (kHz)					
-1R5	A hyphen (-) and three digits alphanumerics express resonant frequency. A decimal point is expressed by the capital letter "R".					

If there is no decimal point, the decimal point is omitted.

#### With Feedback Electrode

Code	With Feedback Electrode
С	With Feedback Electrode
_	Without Feedback Electrode

#### 8 Product Specification

Code	Product Specification
L	With lead (available for RoHS)
_	No lead (omitted)

#### Individual Specification Code

Code	Individual Specification Code
10	These digits express a lead length, lead number, and presence/absence of a connector.

If the product has no individual specification, the corresponding code is omitted.



#### **Application Matrix**

		Application Part Number	Tele- phone	Watch	Clock	Medical Equip- ment	Gas Alarm	Digital Camera	Toy	Bar Code Scanner	Printer	Note- PC PDA	DVD- Player	Micro- wave Oven	Air Condi- tioner	Fan Heater	Instru- ment Cluster
		7BB-12-9		•	•	•		•	•			•					
		7BB-15-6			•	•		•	•			•					1
		7BB-20-3	•	•	•	•			•	•							
	l e	7BB-20-6			•	•		•	•	<b>-</b>		•					
	External Drive Type	7BB-20-6L0			•				÷			•					
	š.	7BB-20-0L0 7BB-27-4	•		•	•			•	•							
	ے ا	7BB-27-4L0			•				÷	•							
Ε	lau	7BB-35-3							÷	•							
Piezoelectric Diaphragm	Ĝ		_		_												
abh	ш	7BB-35-3L0	•		•				•	•							
ä		7BB-41-2	•														
Ë		7BB-41-2L0	•														
<u> </u>		7NB-31R2-1				•	•										
zoe		7BB-20-6C	•					•	•								
oje:		7BB-20-6CL0	•					•	•								
	ф	7BB-27-4C	•				•		•	•							
	Self Drive Type	7BB-27-4CL0	•				•		•	•							
	rive	7BB-35-3C	•				•			•							
	l Q	7BB-35-3CL0	•				•			•							
	Sel	7BB-41-2C	•														
		7BB-41-2CL0	•														
		7SB-34R7-3C					•										
		PKM13EPYH4000-A0	•		•	•		•	•	•	•	•	•		•	•	•
		PKM13EPYH4002-B0			•	•		•	•	•	•	•	•	•	•	•	•
		PKM17EPP-2002-B0	•		•	•			•	•	•		•	•	•	•	•
		PKM17EPPH4001-B0	_		•	•			•	•	•			•	•	•	•
	l e	PKM17EWH2001	•		•	•		•	•	•	•	•	•		•		
<u>_</u>	½	PKM22EPH2001							•	_	•		•	•	•	•	•
Piezoelectric Sounder	External Drive Type	PKM22EPPH2001-B0									_		-	-		-	
no	- in				•	•			•		•		•	•	•	•	-
00	nal	PKM22EPPH4001-B0			•	•			•		•		•	•	•	•	_
cŧ	ter	PKM22EPPH4005-B0			•	•			•		•		•	•	•	•	
e e	<u>~</u>	PKM22EPPH4007-B0			•	•			•		•		•	•	•	•	•
ezc		PKM22EPTH2001-B0							•		•		•	•	•	•	
ā		PKM17EWH4000	•		•	•		•	•	•	•	•	•		•		
		PKLCS1212E4001-R1	•			•		•	•	•	•	•			•		
		PKLCS1212E40A1-R1															•
	ه ب	PKM24SPH3805	•				•		•					•	•	•	
	Self Drive Type	PKM30SPTH2001-B0							•		•	•		•			
		PKM30SPTH2501-B0							•		•	•					
		PKB24SPCH3601-B0	•			•			•		•	•	•		•	•	
Piez	oelectric	PKB24SWH3301	•		•				•		•	•		•	•	•	
	Buzzer	PKB30SPCH2001-B0	•				•		•		•	•		•	•	•	
		PKB30SPCH3001-B0	•				•		•		•	•		•	•	•	
		PKM33EPH1201C	•														
Dia-	oelectric	PKM34EWH1101C	•														
	zoeiectric Ringer	PKM34EWH1201C	•														
	J	PKM44EWH1001C	•														
	zoelectric eceiver	PKLCD1212R1000-R1	•														
	oelectric peaker	VSB35EWH0701B	•						•								
3	peakei	VSB50EWH0301B	•						•								

There are various applications besides those listed in the above table, including:

Fire Alarm, Burglar Alarm, Laundry Machine, Bath, Interphone, Chime, Pager, Back Buzzer, ME Instruments, Measuring Instruments, Vending Machine, Calculator, Automobile, Communication Radio, Hemadynamometer, Thermometer, Running Meter, Facsimile, Audio Timer, Automatic Controlling Devices.





## **Piezoelectric Sounders External Drive Pin Type**

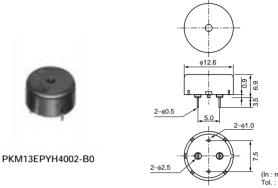
Now microcomputers are widely used for microwave ovens, air conditioners, cars, toys, timers, and other alarm equipment. Externally driven piezoelectric sounders are used in digital watches, electronic calculators, telephones and other equipment. They are driven by a signal (ex.: 2048Hz or 4096Hz) from an LSI and provide melodious sound.

#### ■ Features

- 1. Low power consumption
- 2. No contacts therefore, no noise and highly reliable

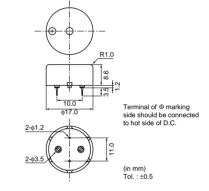
#### ■ Applications

- 1. Telephone ringers
- Various office equipment such as PPCs, printers and keyboards
- 3. Various home appliances such as microwave ovens
- 4. Confirmation sound of various audio equipment



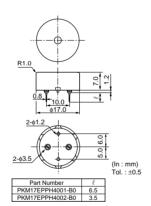


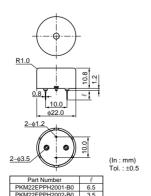
PKM17EPP-2002-B0





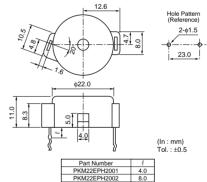
PKM17EPPH4001-B0





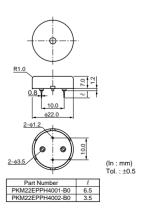


PKM22EPH2001





PKM22EPPH4001-B0



Continued on the following page.

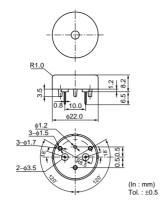


PKM22EPPH2001-B0

Continued from the preceding page.

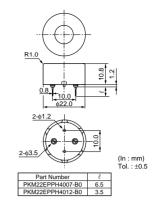


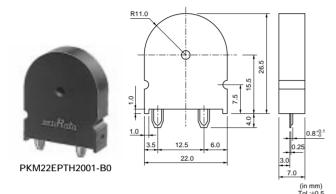
PKM22EPPH4005-B0





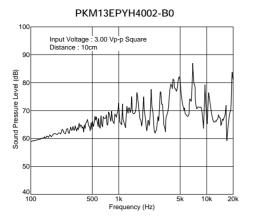
PKM22EPPH4007-B0

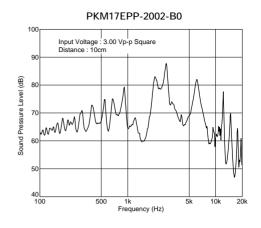


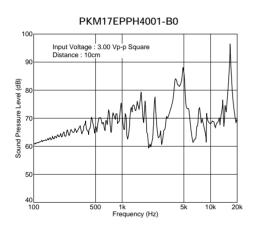


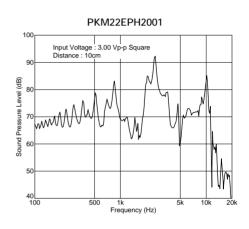
Part Number	Sound Pressure Level (dB)	Sound Pressure Level (Ref. only) (dB)	Operating Voltage Range	Capacitance (nF)	Operating Temp. Range (°C)	Storage Temp. Range (°C)
PKM13EPYH4002-B0	70 min. [3Vp-p,4kHz,square wave,10cm]	70 min. [1Vrms,4kHz,sine wave,10cm]	30 Vp-p max.	5.5 ±30% [1kHz]	-40 to +85	-40 to +85
PKM17EPP-2002-B0	70 min. [3Vo-p,2kHz,square wave,10cm]	70 min. [1Vrms,2kHz,sine wave,10cm]	25 Vo-p max. [with polarity]	34 ±30% [120Hz]	-20 to +70	-30 to +80
PKM17EPPH4001-B0	72 min. [3Vp-p,4kHz,square wave,10cm]	72 min. [1Vrms,4kHz,sine wave,10cm]	25 Vp-p max.	7 ±30% [1kHz]	-20 to +70	-30 to +80
PKM22EPH2001	75 min. [3Vp-p,2kHz,square wave,10cm]	75 min. [1Vrms,2kHz,sine wave,10cm]	25 Vp-p max.	17 ±30% [120Hz]	-20 to +70	-30 to +80
PKM22EPPH2001-B0	70 min. [3Vp-p,2kHz,square wave,10cm]	70 min. [1Vrms,2kHz,sine wave,10cm]	25 Vp-p max.	19 ±30% [120Hz]	-20 to +70	-30 to +80
PKM22EPPH4001-B0	75 min. [3Vp-p,4kHz,square wave,10cm]	75 min. [1Vrms,4kHz,sine wave,10cm]	25 Vp-p max.	12 ±30% [1kHz]	-20 to +70	-30 to +80
PKM22EPPH4005-B0	75 min. [3Vp-p,4kHz,square wave,10cm]	75 min. [1Vrms,4kHz,sine wave,10cm]	25 Vp-p max.	12 ±30% [1kHz]	-20 to +70	-30 to +80
PKM22EPPH4007-B0	85 min. [3Vp-p,4kHz,square wave,10cm]	85 min. [1Vrms,4kHz,sine wave,10cm]	25 Vp-p max.	12 ±30% [1kHz]	-20 to +70	-30 to +80
PKM22EPTH2001-B0	70 min. [3Vp-p,2kHz,square wave,10cm]	70 min. [1Vrms,2kHz,sine wave,10cm]	25 Vp-p max.	19 ±30% [120Hz]	-20 to +70	-30 to +80

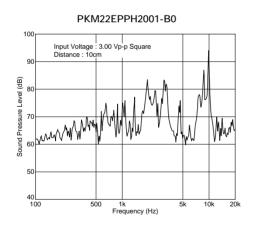
#### ■ Freq. Response (Square Wave 3Vp-p, 10cm)

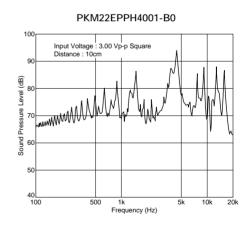


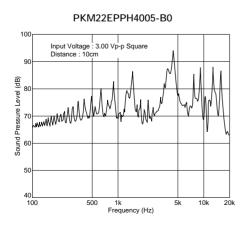


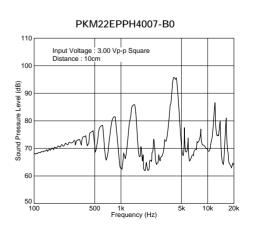






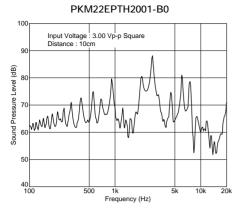




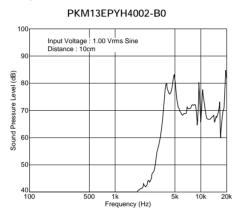


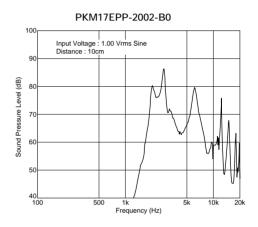


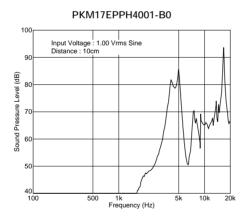
#### ■ Freq. Response (Square Wave 3Vp-p, 10cm)

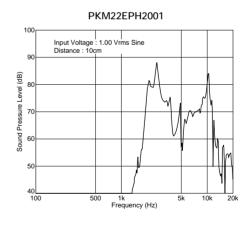


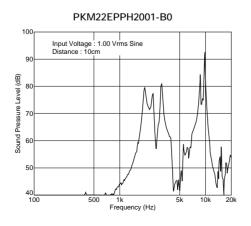
#### ■ Freq. Response (Sine Wave 1Vrms, 10cm)

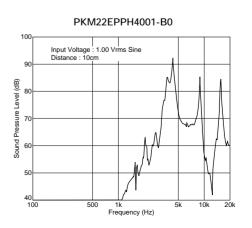












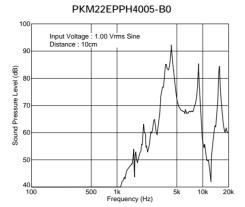
muRata

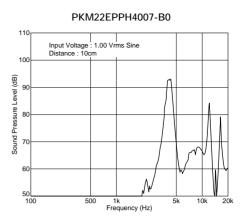
Note • This PDF catalog is downloaded from the website of Murata Manufacturing co., ltd. Therefore, it's specifications are subject to change or our products in it may be discontinued without advance notice. Please check with our sales representatives or product engineers before ordering.

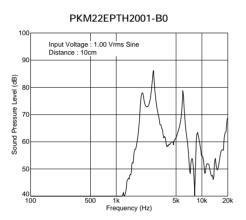
• This PDF catalog has only typical specifications because there is no space for detailed specifications. Therefore, please approve our product specifications or transact the approval sheet for product specifications before ordering.

Continued from the preceding page.

#### ■ Freq. Response (Sine Wave 1Vrms, 10cm)





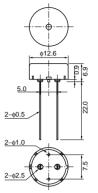




## Piezoelectric Sounders External Drive Pin Type Taping

Taking advantage of extensive automatic insertion design technology and materials experience, Murata has developed standard taping type piezoelectric

This Murata technology supports labor and cost saving activities.

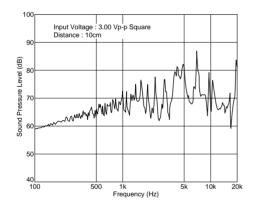


#### ■ Features

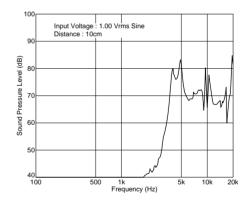
- 1. High and stable mountability
- 2. Ammo packaging
- 3. Minimum quantity (order in sets only): 500 pcs.

Part Number	Sound Pressure Level (dB)	Sound Pressure Level (Ref. only) (dB)	Operating Voltage Range	Capacitance (nF)	Operating Temp. Range (°C)	Storage Temp. Range (°C)
PKM13EPYH4000-A0	70 min. [3Vp-p,4kHz,square wave,10cm]	70 min. [1Vrms,4kHz,sine wave,10cm]	30 Vp-p max.	5.5 ±30% [1kHz]	-40 to +85	-40 to +85

#### ■ Freq. Response (Square Wave 3Vp-p, 10cm)



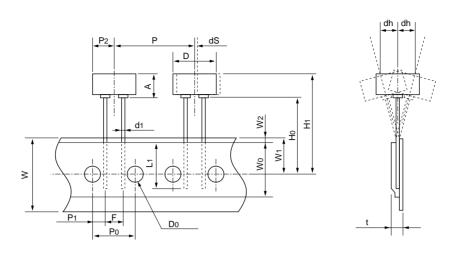
#### ■ Freq. Response (Sine Wave 1Vrms, 10cm)



Continued on the following page.



#### ■ Taping Dimension



Item	Code	Nominal Value	Tol.	Remarks
Width of diameter	D	ø12.6	±0.5	
Height of component	A	6.9	±0.5	
Dimensions of terminal	d1	ø0.5	±0.1	
Lead length under the hold down tape	L1	8.0 min.	_	
Pitch of component	Р	25.4	±0.5	
Pitch of sprocket	P0	12.7	±0.2	Tolerance for Pitches 10XP0=127±2mm
Length from hole center to lead	P1	3.85	±0.7	
Length from hole center to component center	P2	6.35	±0.7	
Lead spacing	F	5.0	±0.5	
Slant forward or backward	dh	0	±1.0	360°: 1mm max.
Width of carrier tape	W	18.0	±0.5	
Width of hold down tape	Wo	12.5 min.	_	Hold down tape does not exceed the carrier tape.
Position of sprocket hole	W1	9.0	±0.5	
Gap of hold down tape and carrier tape	W2	2.0 max.	_	
Distance between the center of sprocket hole and lead stopper	Ho	18.0	±0.5	
Total height of component	H1	26.0 max.	_	
Diameter of sprocket hole	D <sub>0</sub>	ø4.0	±0.2	
Total thickness of tape	t	0.6	±0.2	
Body tilt	dS	0	±1.0	

(in mm)

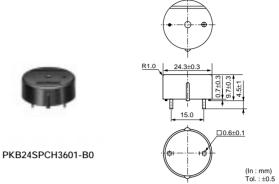


#### **Piezoelectric Buzzers**

This is a unified piezoelectric sounder which has a piezoelectric diaphragm of 3 terminals connected to a self drive circuit, and it easily generates sound with only a DC power supply (DC3.0-20V). Using suitably designed resonant system, this type can be used where large sound volumes are needed.

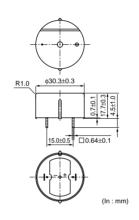
#### Applications

- 1. Gas alarms, burglar alarms
- 2. Air conditioners, microwave ovens and various types of microcomputer controlled home-electronic appliances
- 3. Toys, games, and other simple electronic devices such as teaching aids

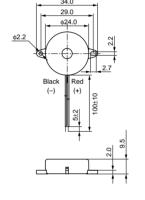




PKB30SPCH2001/3001-B0







#### Pin Type

Part Number	Sound Pressure Level (dB)	evel Frequency Consumption Operating		Operating Voltage Range	Operating Temp. Range (°C)	Storage Temp. Range (°C)
PKB24SPCH3601-B0	90 min. [12Vdc,10cm]	3.6 ±0.5kHz [12Vdc]	16 max. [12Vdc]	3.0Vdc to 15.0 Vdc	-20 to +70	-30 to +80
PKB30SPCH2001-B0	92 min. [12Vdc,10cm]	2.0 ±0.4kHz [12Vdc]	15 max. [12Vdc]	3.0Vdc to 15.0 Vdc	-20 to +70	-30 to +80
PKB30SPCH3001-B0	92 min. [12Vdc,10cm]	2.7 ±0.4kHz [12Vdc]	15 max. [12Vdc]	3.0Vdc to 15.0 Vdc	-20 to +70	-30 to +80

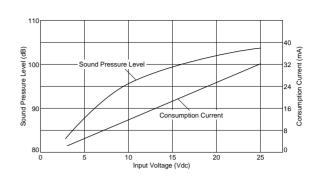
## **Lead Wire Type**

Part Number	Sound Oscillating Current r Pressure Level Frequency Consumption (dB) (kHz) (mA)		Consumption	Operating Voltage Range	Operating Temp. Range (°C)	Storage Temp. Range (°C)
PKB24SWH3301	80 min. [12Vdc,10cm]	3.3 ±0.5kHz [12Vdc]	12 max. [12Vdc]	3.0Vdc to 20.0 Vdc	-20 to +70	-30 to +80

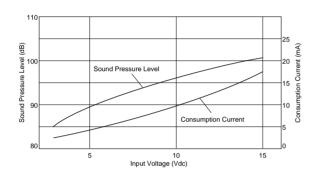
#### PKB24SPCH3601-B0

#### Sound Pressure Level (dB) 00 Consumption Current (mA) Sound Pressure Leve 10 Consumption Current 80 10 Input Voltage (Vdc) 15 20

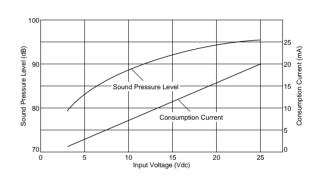
#### PKB30SPCH2001-B0



#### PKB30SPCH3001-B0



#### PKB24SW-3301



26

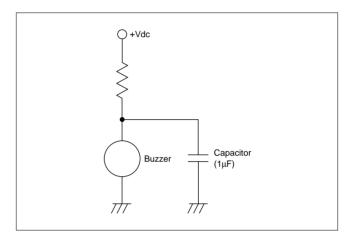
#### **Piezoelectric Buzzers Notice**

#### ■ Notice (Soldering and Mounting)

- 1. Washing of the component is not acceptable, because it is not sealed.
- 2. Please do not cover the hole with tape or other obstacle as this will produce irregular oscillation.
- 3. There should not be any obstacle within 15mm from top of the component as this will produce irregular oscillation.

#### ■ Notice (Handling)

- 1. The component may be damaged if mechanical stress over this specification is applied.
- 2. Resistors should not be connected in series to the power supply as this will produce irregular oscillation. When resistor is necessary to control sound volume, use capacitor ( $1\mu F$ ) parallel with the buzzer together.
- 3. Please pay enough attention not to pull lead wire too much because wire may be broken or soldering point may come off.



sales representatives or product engineers before ordering.

• This PDF catalog has only typical specifications because there is no space for detailed specifications. Therefore, please approve our product specifications or transact the approval sheet for product specifications before ordering.

## **Piezoelectric Sound Components**

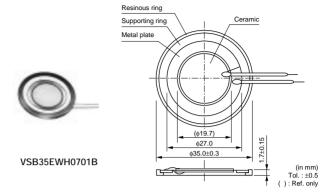


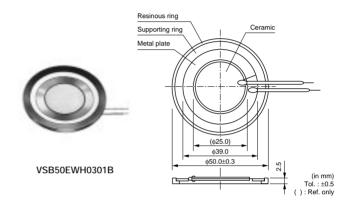
## Piezoelectric Speakers (CERAMITONE®)

As voice synthesizing techniques with ICs and LSIs are rapidly progressing, human voice synthesizing devices are put into practical use for portable calculators, clocks, vending machines, translating machines and so forth. In order to meet the demand, Murata has developed Piezoelectric Speakers best suited for making synthesized voices or melodies.

#### ■ Features

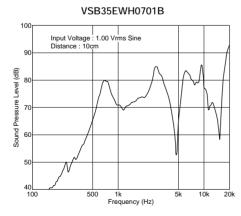
- 1. High efficiency compared with conventional electromagnetic type speakers
- 2. Ultra-thin and lightweight
- 3. High impedance with less power consumption
- 4. No electric noise, because they have no mechanical contacts.
- 5. Direct drive by IC is available.

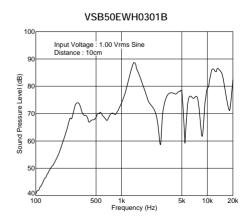




Part Number	Oscillating Frequency Range	Resonant Frequency (Hz) [Lowest]	Impedance (ohm)	Capacitance (nF)	Maximum Input (mW)	Operating Temp. Range (°C)	Storage Temp. Range (°C)
VSB35EWH0701B	600Hz to 20kHz	950 ±150Hz	600[1kHz]	340 ±35%[120Hz]	75	-20 to +70	-30 to +80
VSB50EWH0301B	250Hz to 20kHz	400 ±150Hz	300[1kHz]	600 ±35%[120Hz]	150	-20 to +70	-30 to +80

#### ■ Freq. Response (Sine Wave 1Vrms, 10cm)





Continued on the following page.



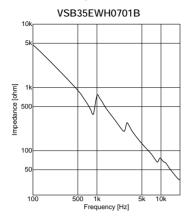
Note • This PDF catalog is downloaded from the website of Murata Manufacturing co., ltd. Therefore, it's specifications are subject to change or our products in it may be discontinued without advance notice. Please check with our sales representatives or product engineers before ordering.

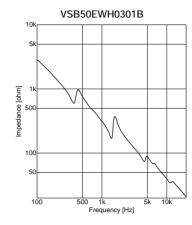
• This PDF catalog is downloaded from the website of Murata Manufacturing co., ltd. Therefore, it's specifications are subject to change or our products in it may be discontinued without advance notice. Please check with our sales representatives or product any sales are proved in it may be discontinued without advance notice. Please check with our sales representatives or product specifications before ordering.

• This PDF catalog is downloaded from the website of Murata Manufacturing co., ltd. Therefore, it's specifications are subject to change or our products in it may be discontinued without advance notice. Please check with our sales representatives or product advance notice. Please check with our sales representatives or product advance notice. Please check with our sales representatives or product advance notice. Please check with our sales representatives or product advance notice. Please check with our sales representatives or product specifications before ordering.

Continued from the preceding page.

#### ■ Impedance-Frequency Characteristics





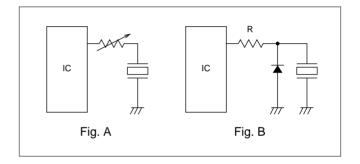
### Piezoelectric Speakers (CERAMITONE®) Notice

#### ■ Notice (Soldering and Mounting)

- Applying load on the center area of the speaker may cause cracking in the ceramic element. When the speaker is supported by the edge, the load should be only applied around the edge.
- 2. Washing of the component is not acceptable, because it is not sealed.

#### ■ Notice (Handling)

- 1. Please do not touch the component with bare hand because electrode may be corroded.
- 2. The component may be damaged if mechanical stress exceeding specifications is applied.
- Take care to protect operating circuit from surge voltage resulting from excessive force, falling, shock or temperature change.
- 4. If DC voltage is applied to the component, silver migration may occur. Please pay full attention to avoid subjecting the component to DC voltage for long periods.
- 5. The resistor should be used as shown in Fig. A. A suitable resistance value should be chosen, preferably  $1k\Omega$  to  $2k\Omega$ . Instead of this measure, a diode may also be applied as shown in Fig. B.



6. Avoid excessive pulling of lead wire because wire may break or soldering point may come off.



#### **Piezoelectric Sound Components Notice**

#### ■ Notice (Storage and Operating Condition)

Product Storage Condition
 Please store the products in room where the temperature/humidity is stable. And avoid such places where there are large temperature changes. Please store the products under the following conditions:

Temperature: -10 to + 40 degree C Humidity: 15 to 85% R.H.

- 2. Expire Date on Storage
  Expire date (Shelf life) of the products is six
  months after delivery under the conditions of a
  sealed and an unopened package. Please use the
  products within six months after delivery. If you
  store the products for a long time (more than six
  months), use caution because the products may
  be degraded in the solderability and/or rusty.
  Please confirm solderability and characteristics
  for the products regularly.
- 3. Notice on Product Storage
- (1) Please do not store the products in a chemical atmosphere (Acids, Alkali, Bases, Organic gas, Sulfides and so on), because the characteristics may be reduced in quality, and/or be degraded in the solderability due to the storage in a chemical atmosphere.

- (2) Please do not put the products directly on the floor without anything under them to avoid damp places and/or dusty places.
- (3) Please do not store the products in the places such as: in a damp headed place, in a place where direct sunlight comes in, in place applying vibrations.
- (4) Please use the products immediately after the package is opened, because the characteristics may be reduced in quality, and/or be degraded in the solderability due to storage under the poor condition.
- (5) Please do not drop the products to avoid cracking of ceramic element.
- 4. Others

Please be sure to consult with our sales representative or engineer whenever and prior to using the products.



sales representatives or product engineers before ordering.

• This PDF catalog has only typical specifications because there is no space for detailed specifications. Therefore, please approve our product specifications or transact the approval sheet for product specifications before ordering.

#### ♠ Note:

1. Export Control

Murata products should not be used or sold for use in the development, production, stockpiling or utilization of any conventional weapons or mass-destructive weapons (nuclear weapons, chemical or biological weapons, or missiles), or any other weapons.

For products which are controlled items subject to the "Foreign Exchange and Foreign Trade Law" of Japan, the export license specified by the law is required for export.

- 2. Please contact our sales representatives or product engineers before using the products in this catalog for the applications listed below, which require especially high reliability for the prevention of defects which might directly damage to a third party's life, body or property, or when one of our products is intended for use in applications other than those specified in this catalog.
  - 1 Aircraft equipment 3 Undersea equipment
- 2 Aerospace equipment 4 Power plant equipment
- (5) Medical equipment
- 6 Transportation equipment (vehicles, trains, ships, etc.)
- 7 Traffic signal equipment
- 8 Disaster prevention / crime prevention equipment

- Data-processing equipment
- (1) Application of similar complexity and/or reliability requirements to the applications listed in the above
- 3. Product specifications in this catalog are as of May 2005. They are subject to change or our products in it may be discontinued without advance notice. Please check with our sales representatives or product engineers before ordering. If there are any questions, please contact our sales representatives or product
- 4. Please read rating and ACAUTION (for storage, operating, rating, soldering, mounting and handling) in this catalog to prevent smoking and/or burning, etc.
- 5. This catalog has only typical specifications because there is no space for detailed specifications. Therefore, please approve our product specifications or transact the approval sheet for product specifications before ordering.
- 6. Please note that unless otherwise specified, we shall assume no responsibility whatsoever for any conflict or dispute that may occur in connection with the effect of our and/or a third party's intellectual property rights and other related rights in consideration of your use of our products and/or information described or contained in our catalogs. In this connection, no representation shall be made to the effect that any third parties are authorized to use the rights mentioned above under licenses without our consent.
- 7. No ozone depleting substances (ODS) under the Montreal Protocol are used in our manufacturing process.



http://www.murata.com/