# **Features**

# Switching Regulator

- Low cost switching regulator
- High start-up current capability
- Efficiency up to 95%
- Short circuit protection
- Pin compatible with 78 series regulators
- Non isolated DC-DC converter
- IEC/EN60950-1+ AM2 certified

# **Description**

The R-78E series is a switching regulator module that has been designed to offer all the advantages of a switching regulator (high efficiency, wide input range, accurate output voltage regulation) but with a low cost for production quantities. Due to the R-78E's high efficiency of up to 95% no heat-sink is required. The compact T0-220 compatible SIP3 package measures only  $11.6 \times 8.5 \times 10.4$ mm, so it saves precious board space.

Selection Guide						
Part Number	Input Voltage Range [VDC]	Output Voltage [VDC]	Output Current [A]	Efficie @ min Vin [%]	ency <sup>(1)</sup> @max. Vin [%]	Max. Capacitive Load <sup>(2)</sup> [μF]
R-78E3.3-0.5	6-28	3.3	0.5	75	88	220
R-78E5.0-0.5	7-28	5	0.5	82	92	220
R-78E9.0-0.5	12-28	9	0.5	89	94	220
R-78E12-0.5	15-28	12	0.5	92	95	220
R-78E15-0.5	18-28	15	0.5	93	95	220

### Notes:

Note1: Efficiency is tested at nom. input voltage and full load

Note2: Max. Cap Load is tested by nominal input and full resistive load

# SIP3 Single Output

R-78E-0.5

**0.5** Amp



RECOM

DC/DC Converter

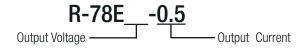






IEC60950-1 certified EN60950-1 certified

### **Model Numbering**



# Specifications (measured @ Ta= 25°C, full load, nominal input voltage and after warm-up)

BASIC CHARACTERISTICS						
Parameter	Condition		Min.	Тур.	Max.	
Input Voltage Range	nom. Vin = 24VDC		6VDC	24VDC	28VDC	
Quiescent Current				1.5mA		
Minimum Load (3)			2%			
Internal Operating Frequency				570kHz		
Output Ripple and Noise (4)	20MHz BW 3.3, 5, 9Vout 12, 15Vout			50mVp-p 70mVp-p		

### Notes:

Note3: recommend to use with more than 2% load, if not, the ripple of the product may exceeds the specification, but doesn't affect the reliability of the product

Note4: Measurements are made with a 100nF MLCC across output (low ESR)

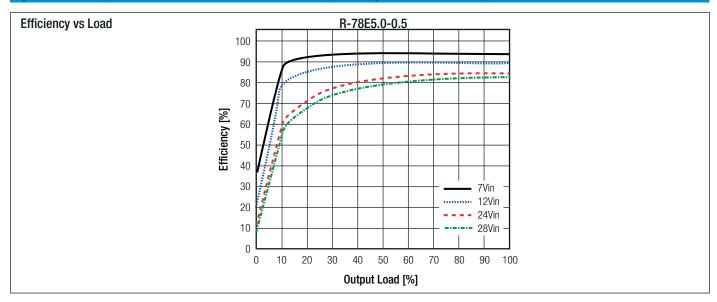
continued on next page



# R-78E-0.5

**Series** 

# Specifications (measured @ Ta= 25°C, full load, nominal input voltage and after warm-up)

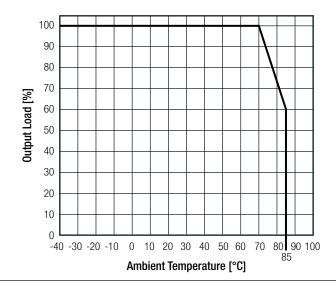


REGULATIONS			
Parameter	Condition	Value	
Output Accuracy		±3.0% typ.	
Line Regulation	low line to high line, full load	±0.5% typ.	
Load Regulation	10% to 100% load	±1.0% typ.	

PROTECTIONS		
Parameter	Condition	Value
Short Circuit Protection (SCP)		continuous, automatic recovery

ENVIRONMENTAL				
Parameter	Condition		Value	
Operating Temperature Range	natural convection and with derating (	see graph)	-40°C to +85°C	
Maximum Case Temperature			100°C	
Vibration			10-55Hz, 2G, 30min along X,Y,Z	
MTBF	according to MIL-HDBK-217F, G.B.	+25°C	7976 x 10 <sup>3</sup> hours	
IVITOF	according to Mile-HDBN-2171, d.b.	+70°C	2182 x 10 <sup>3</sup> hours	

### **Derating Graph**





# R-78E-0.5

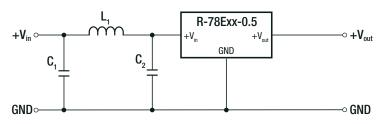
# **Series**

# Specifications (measured @ Ta= 25°C, full load, nominal input voltage and after warm-up)

SAFETY AND CERTIFICATIONS				
Certificate Type (Safety)	Report / File Number	Standard		
Information Technology Equipment, General Requirements for Safety	1603123	IEC60950-1:2005, 2nd Edition + AM 2:2013		
information recrimology Equipment, denotal nequirements for outery	1003123	EN60950-1:2006 + AM2:2013		
EAC	RU-AT.49.09571	TP TC 004/2011		
RoHs 2+		RoHS 2011/65/EU + AM2015/863		
		·		

EMC Compliance	Condition	Standard / Criterion
Electromagnetic compatibility of multimedia equipment -	with external filter	ENEEOGO Close A and D
Emission requirements	(see filter suggestion below)	EN55032, Class A and B

# **EMC Filter Suggestion according to EN55032**



# Component List Class A

MODEL	C1	L1
R-78E3.3-0.5	4.7µF	3.9µH choke
R-78E15-0.5	50V MLCC	RLS-397

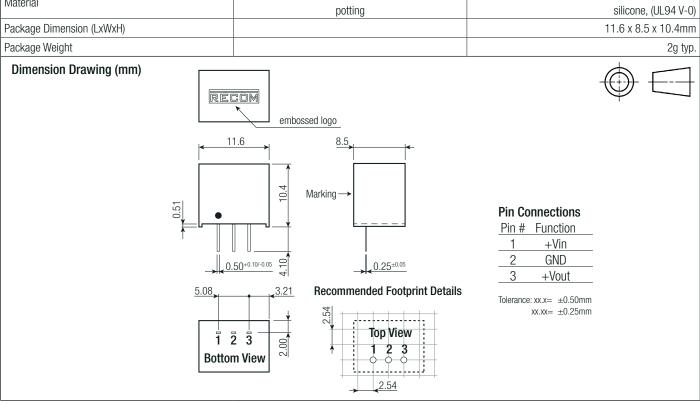
### Component List Class B

MODEL	C1	C2	L1
R-78E3.3-0.5	10µF	4.7µF	12µH choke
R-78E15-0.5	100V MLCC	50V MLCC	RLS-126

### Notes

Note5: Filter suggestions are valid for indicated part numbers only. For other part numbers, please contact RECOM tech support for advice

DIMENSION and PHYSICAL CHARACTERISTICS			
Parameter	Condition	Value	
Material	case	non-conductive black plastic, (UL94 V-0)	
Material	potting	silicone, (UL94 V-0)	
Package Dimension (LxWxH)		11.6 x 8.5 x 10.4mm	
Package Weight		2g typ.	





# R-78E-0.5

**Series** 

# **Specifications** (measured @ Ta= 25°C, full load, nominal input voltage and after warm-up)

# Standard Application +V<sub>IN</sub> - R-78Exx-0.5 +V<sub>OUT</sub> C1 10,IF MLCC (optional) GND - GND Notes: Note6: The R-78Exx-0.5 can not be used as positive to negative converter

PACKAGING INFORMATION			
Parameter	Туре	Value	
Packaging Dimension (LxWxH)	tube	520.0 x 11.2 x 18.2mm	
Packaging Quantity		42pcs	
Storage Temperature Range		-55°C to +125°C	

The product information and specifications may be subject to changes even without prior written notice. The product has been designed for various applications; its suitability lies in the responsibility of each customer. The products are not authorized for use in safety-critical applications without RECOM's explicit written consent. A safety-critical application is an application where a failure may reasonably be expected to endanger or cause loss of life, inflict bodily harm or damage property. The applicant shall indemnify and hold harmless RECOM, its affiliated companies and its representatives against any damage claims in connection with the unauthorized use of RECOM products in such safety-critical applications.

www.recom-power.com REV.: 5/2019 I-4