# Reflective photosensor (photoreflector)

### Absolute maximum ratings (Ta=25°C)

	Parameter	Symbol	Limits	Unit
Input (LED)	Forward current	lF	50	mA
	Reverse voltage	VR	5	V
	Power dissipation	P⊳	80	mW
Output (photo- (transistor)	Collector-emitter voltage	Vceo	30	V
	Emitter-collector voltage	Veco	4.5	V
	Collector current	lc	30	mA
	Collector power dissipation	Pc	80	mW
	Operating temperature	Topr	-25 to +85	°C
	Storage temperature	Tstg	-30 to +85	°C

#### Electrical and optical characteristics (Ta=25°C)

	Parameter	Symbol	Min.	Тур.	Max.	Unit	Conditions	
Input charac- teristics	Forward voltage	VF	-	1.34	1.6	V	Ir=50mA	
	Reverse current	IR	-	-	10	μA	V <sub>R</sub> =5V	
Output charac- teristics	Dark current	ICEO	-	-	0.5	μΑ	Vce=10V	
	Peak sensitivity wavelength	λр	-	800	-	nm	-	Reflector d = 6mm Reflective photointerrupter
Transfer charac- teristics	Collector current	lc	0.08	0.3	0.8	mA	Vce=2V, IF=10mA *	
	Collector-emitter saturation voltage	Vce(sat)	-	0.1	0.3	v	I==20mA, Ic=0.1mA *	
	Response time	tr-tf	-	10	-	μs	Vce=5V, IF=20mA, RL=100Ω *	
– Pe≣teraj	Cut-off frequency	fc	-	1	-	MHz	Ir=50mA * Non-coherent Infrared light emitting diode used.	
	Peak light emitting wavelength	λр	-	940	-	nm		
insis	Response time	tr∙tf	-	10	_	μs	$\label{eq:Vcc=5V, lc=1mA, RL=100\Omega} $$ * This product is not designed to be protected against electromagnetic wave. $$$	
	Maximum sensitivity wavelength	λP	_	800	_	nm	_	

\* Reflector object : Standard white paper. (Reflection ratio = 90%)

#### Electrical and optical characteristics curves

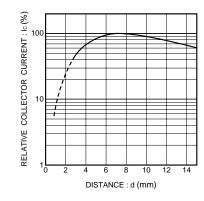
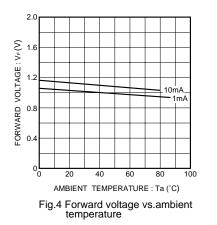


Fig.1 Relative output vs. distance



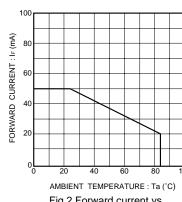
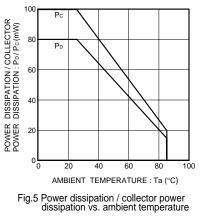
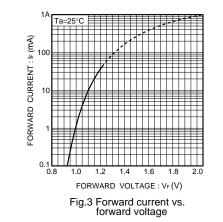


Fig.2 Forward current vs. ambient temperature





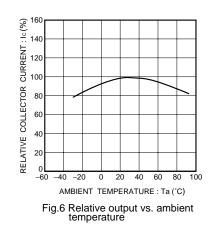
Applications

Game machines

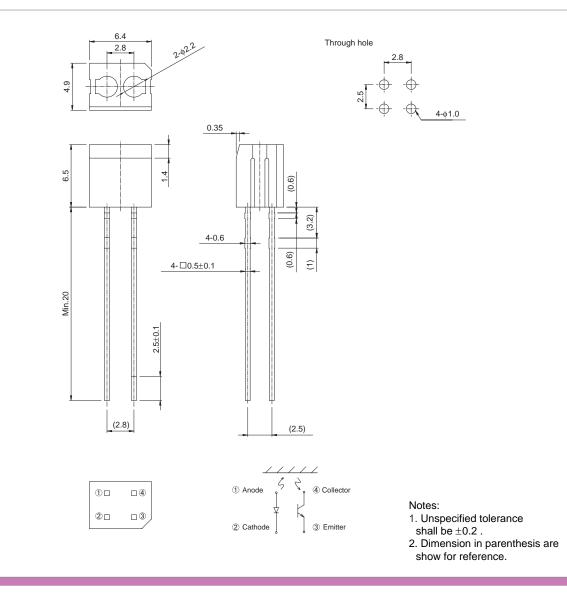
Features

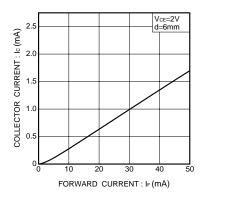
Compact disc players

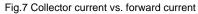
A plastic lens is used for high sensitivity.
A built-in visible light filter minimizes the influence of stray light.
Lightweight and compact.



## External dimensions (Unit : mm)







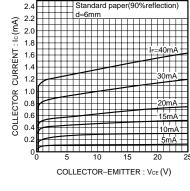
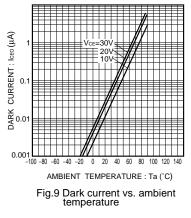


Fig.8 Output characteristics



#### Notes

- No technical content pages of this document may be reproduced in any form or transmitted by any means without prior permission of ROHM CO.,LTD.
- The contents described herein are subject to change without notice. The specifications for the product described in this document are for reference only. Upon actual use, therefore, please request that specifications to be separately delivered.
- Application circuit diagrams and circuit constants contained herein are shown as examples of standard use and operation. Please pay careful attention to the peripheral conditions when designing circuits and deciding upon circuit constants in the set.
- Any data, including, but not limited to application circuit diagrams information, described herein are intended only as illustrations of such devices and not as the specifications for such devices. ROHM CO.,LTD. disclaims any warranty that any use of such devices shall be free from infringement of any third party's intellectual property rights or other proprietary rights, and further, assumes no liability of whatsoever nature in the event of any such infringement, or arising from or connected with or related to the use of such devices.
- Upon the sale of any such devices, other than for buyer's right to use such devices itself, resell or otherwise dispose of the same, no express or implied right or license to practice or commercially exploit any intellectual property rights or other proprietary rights owned or controlled by
- ROHM CO., LTD. is granted to any such buyer.
- Products listed in this document are no antiradiation design.

The products listed in this document are designed to be used with ordinary electronic equipment or devices (such as audio visual equipment, office-automation equipment, communications devices, electrical appliances and electronic toys).

Should you intend to use these products with equipment or devices which require an extremely high level of reliability and the malfunction of with would directly endanger human life (such as medical instruments, transportation equipment, aerospace machinery, nuclear-reactor controllers, fuel controllers and other safety devices), please be sure to consult with our sales representative in advance.

About Export Control Order in Japan

Products described herein are the objects of controlled goods in Annex 1 (Item 16) of Export Trade Control Order in Japan.

In case of export from Japan, please confirm if it applies to "objective" criteria or an "informed" (by MITI clause) on the basis of "catch all controls for Non-Proliferation of Weapons of Mass Destruction.

ROHM



# RPR-220 - Web Page

**Distribution Inventory** 

Part Number	RPR-220		
Package	DIP		
Unit Quantity	500		
Minimum Package Quantity	500		
Packing Type	Bulk		
Constitution Materials List	inquiry		
RoHS	Yes		