
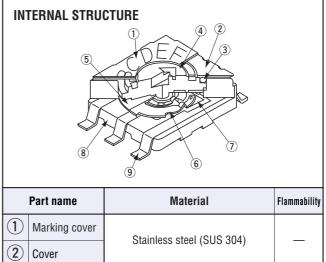
COPAL ELECTRONICS

ROTARY CODED SWITCHES (SMD) SA-7000



FEATURES

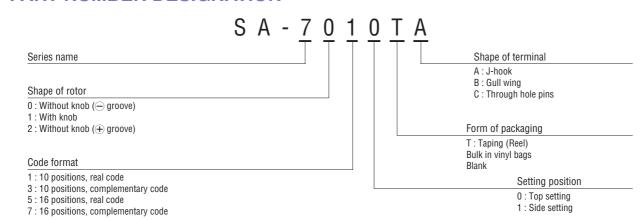
- Low profile of 3.0 mm
- Wide variety (top or side setting, 10 or 16 positions, J-hook or gull wing) to choose from
- Easy to recognize
- Lead-free soldering



(3) "0" ring Silicone rubber UL-94HB **(4)** UL-94V-0 Rotor PPS (Polyphenylenesulphide) **(5)** Spacer Stainless steel (SUS 304) **(6)** Moving contact Copper alloy, Gold-plated Fixed contact (8) Housing UL-94V-0 PPS (Polyphenylenesulphide) **9** Terminal pin Copper alloy, Gold-plated

CFCs, Halon, Carbon tetrachloride and designated bromic flame retardant PBBOs and PBBs are not used in our products.

■ PART NUMBER DESIGNATION



* Please refer to the LIST OF PART NUMBERS when placing orders.

■ LIST OF PART NUMBERS

0.111	Shape of	Shape of		Binary cod	led decimal	Binary code	Pieces in		
Setting position	rotor	terminal	Form of packaging	Real code	Complementary code	Real code	Complementary code	package	
		A / I I I I I	Taping	SA-7010TA	SA-7030TA	SA-7050TA	SA-7070TA	500 pcs./reel	
		A (J-hook)	Vinyl pack	SA-7010A	SA-7030A	SA-7050A	SA-7070A	50 pcs./pack	
		- /a	Taping	SA-7010TB	SA-7030TB	SA-7050TB	SA-7070TB	500 pcs./reel	
	groove	B (Gull wing)	Vinyl pack	SA-7010B	SA-7030B	SA-7050B	SA-7070B	50 pcs./pack	
		С	Taping						
		(Through hole pins)	Vinyl pack	SA-7010C	SA-7030C	SA-7050C	SA-7070C	50 pcs./pack	
			Taping	SA-7110TA	SA-7130TA	SA-7150TA	SA-7170TA	500 pcs./ree	
		A (J-hook)	Vinyl pack	SA-7110A	SA-7130A	SA-7150A	SA-7170A	50 pcs./pacl	
T	MCHI Lucale		Taping	SA-7110TB	SA-7130TB	SA-7150TB	SA-7170TB	500 pcs./ree	
Top setting	With knob	B (Gull wing)	Vinyl pack			SA-7170B	50 pcs./pack		
		С	Taping						
		(Through hole pins)	Vinyl pack	SA-7110C	SA-7130C	SA-7150C	SA-7170C	50 pcs./pacl	
			Taping	SA-7210TA	SA-7230TA	SA-7250TA	SA-7270TA	500 pcs./ree	
		A (J-hook)	Vinyl pack	SA-7210A	SA-7230A	SA-7250A	SA-7270A	50 pcs./pacl	
	(+) groove		Taping	SA-7210TB	SA-7230TB	SA-7250TB	SA-7270TB	500 pcs./ree	
		B (Gull wing)	Vinyl pack	SA-7210B	SA-7230B	SA-7250B	SA-7270B	50 pcs./pac	
		С	Taping						
		(Through hole pins)	Vinyl pack	SA-7210C	SA-7230C	SA-7250C	SA-7270C	50 pcs./pacl	
		A / I I I I I I	Taping	SA-7011TA	SA-7031TA	SA-7051TA	SA-7071TA	500 pcs./ree	
	⊕ groove	A (J-hook)	Vinyl pack	SA-7011A	SA-7031A	SA-7051A	SA-7071A	50 pcs./pac	
		- /2	Taping	SA-7011TB	SA-7031TB	SA-7051TB	SA-7071TB	500 pcs./ree	
		B (Gull wing)	Vinyl pack	SA-7011B	SA-7031B	SA-7051B	SA-7071B	50 pcs./pacl	
		С	Taping						
		(Through hole pins)	Vinyl pack	SA-7011C	SA-7031C	SA-7051C	SA-7071C	50 pcs./pacl	
			Taping	SA-7111TA	SA-7131TA	SA-7151TA	SA-7171TA	500 pcs./ree	
		A (J-hook)	Vinyl pack	SA-7111A	SA-7131A	SA-7151A	SA-7171A	50 pcs./pacl	
Cido collina	With knob	D (0 II .)	Taping	SA-7111TB	SA-7131TB	SA-7151TB	SA-7171TB	500 pcs./ree	
Side setting		B (Gull wing)	Vinyl pack	SA-7111B	SA-7131B	SA-7151B	SA-7171B	50 pcs./pac	
		С	Taping						
		(Through hole pins)	Vinyl pack	SA-7111C	SA-7131C	SA-7151C	SA-7171C	50 pcs./pac	
		A / L la = = L \	Taping	SA-7211TA	SA-7231TA	SA-7251TA	SA-7271TA	500 pcs./ree	
		A (J-hook)	Vinyl pack	SA-7211A	SA-7231A	SA-7251A	SA-7271A	50 pcs./pacl	
	(I) are sur	D (OII)	Taping	SA-7211TB	SA-7231TB	SA-7251TB	SA-7271TB	500 pcs./ree	
	(+) groove	B (Gull wing)	Vinyl pack	SA-7211B	SA-7231B	SA-7251B	SA-7271B	50 pcs./pac	
		С	Taping						
		(Through hole pins)	Vinyl pack	SA-7211C	SA-7231C	SA-7251C	SA-7271C	50 pcs./pacl	

: Not manufactured

Taping version can be supplied only in reel unit.

^{*} Verify the above part numbers when placing orders.

■ STANDARD SPECIFICATIONS

Circuit type	BCD (Real code, complementary code) BCH (Real code, complementary code)					
Operating temperature range	−25 ~ 70 °C					
Storage temperature range	-25 ~ 10 0					
Sealing	Non Washable					
Net weight	Approx. 0.32 g (Top setting type without knob) Approx. 0.34 g (Top setting type with knob) Approx. 0.69 g (Side setting type without knob) Approx. 0.71 g (Side setting type with knob)					

■ ELECTRICAL CHARACTERISTICS

Contact rating Non-switching Switching Minimum	DC50 V 100 mA DC5 V 100 mA DC20 mV 1 μA					
Contact resistance	100 mΩ maximum					
Insulation resistance	100 MΩ (DC100 V) minimum					
Dielectric strength	AC250 V, 50 Hz, 60 s					

■ MECHANICAL CHARACTERISTICS

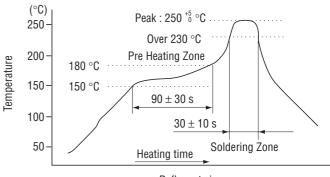
No. of positions	10, 16					
Adjustment torque	20 mN·m {204 gf·cm} maximum					
Stepping angle	36° (10 positions) 22.5° (16 positions)					
Rotational life	10000 steps minimum					
Solderability	245 ± 3 °C, 2 ~ 3 s					
Soldering heat	Reflow : 255 °C (Peak temperature) (Please refer to the profile below)					
	Manual soldering : 350 ± 10 °C, 3 ~ 4 s					
Shear (adhesion)	5 N {0.51 kgf} 10 s					
Substrate bending	Width 90 mm, bend 3 mm, 5 s, 1 time					
Pull-off strength	5 N {0.51 kgf} 10s					
Stop strength (With knob only)	5 N {0.51 kgf} 10s					

{ }: Reference only

■ ENVIRONMENTAL CHARACTERISTICS

Vibration	Amplitude 1.5 mm or Acceleration 98 m/s², 10-500-10 Hz, 3 directions for 2 h each					
Shock	490 m/s², 11 ms 6 directions for 3 times each					
Humidity (Steady state)	40 °C, Relative humidity 90 ~ 95 %, 240 h					
High temperature exposure	70 °C, 96 h					
Low temperature exposure	−25 °C, 96 h					
Thermal shock	-25 (0.5 h) ~ 70 °C (0.5 h), 5 cycles					

<Reflow profile for soldering heat evaluation>



Reflow: twice

■ CODE FORMAT

No. of positions			16 positions															
			10 positions															
Position			0	1	2	3	4	5	6	7	8	9	Α	В	С	D	Е	F
	Real code	8									•	•	•	•	•	•	•	•
		4					•	•	•	•					•	•	•	•
Code		2			•	•			•	•			•	•			•	•
		1		•		•		•		•		•		•		•		•
	Complemen- tary code	8	•	•	•	•	•	•	•	•								
		4	•	•	•	•					•	•	•	•				
		2	•	•			•	•			•	•			•	•		
		1	•		•		•		•		•		•		•		•	

• ···Contact closed

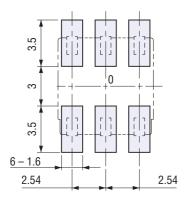
■ RECOMMENDED P.C.B. PAD OUTLINE DIMENSIONS

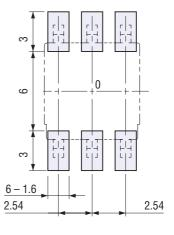
<Top setting>

A type

B type

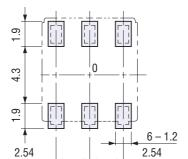
(Unit: mm)



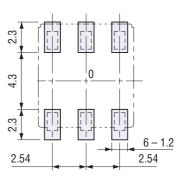


<Side setting>

A type



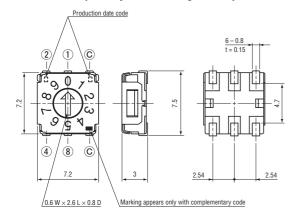
B type



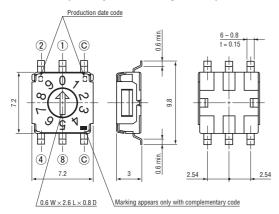
Note) The zero point is the center of mounting.

OUTLINE DIMESIONS

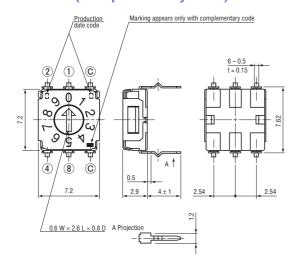
- <Top setting>
- SA-7010A (Real code)
- SA-7030A (Complementary code)



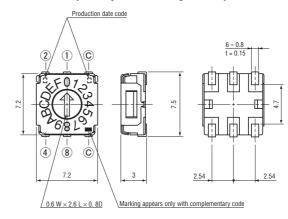
- SA-7010B (Real code)
- SA-7030B (Complementary code)



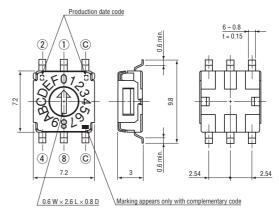
- SA-7010C (Real code)
- SA-7030C (Complementary code)



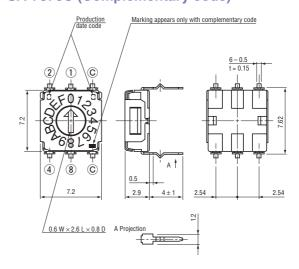
- SA-7050A (Real code)
- SA-7070A (Complementary code)



- SA-7050B (Real code)
- SA-7070B (Complementary code)

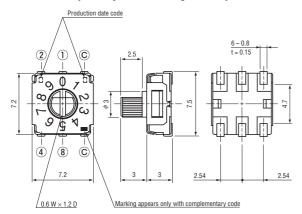


- SA-7050C (Real code)
- SA-7070C (Complementary code)

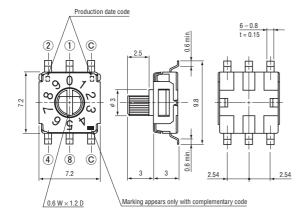


■ OUTLINE DIMESIONS

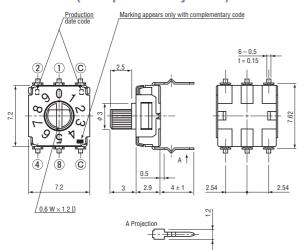
- <Top setting>
- SA-7110A (Real code)
- SA-7130A (Complementary code)



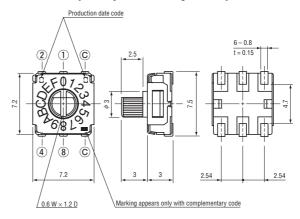
- SA-7110B (Real code)
- SA-7130B (Complementary code)



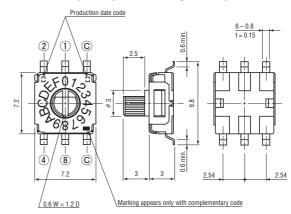
- SA-7110C (Real code)
- SA-7130C (Complementary code)



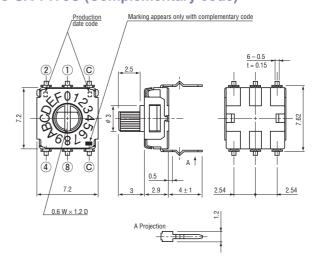
- SA-7150A (Real code)
- SA-7170A (Complementary code)



- SA-7150B (Real code)
- SA-7170B (Complementary code)



- SA-7150C (Real code)
- SA-7170C (Complementary code)

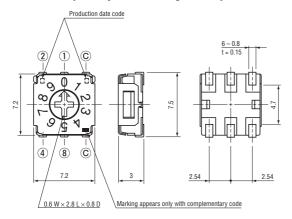


SA-7000

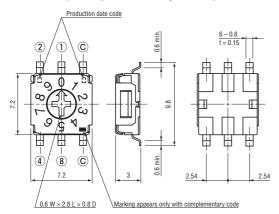
ROTARY CODED SWITCHES (SMD)

OUTLINE DIMESIONS

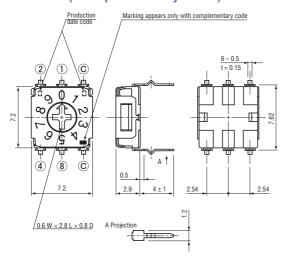
- <Top setting>
- SA-7210A (Real code)
- SA-7230A (Complementary code)



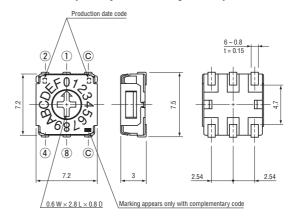
- SA-7210B (Real code)
- SA-7230B (Complementary code)



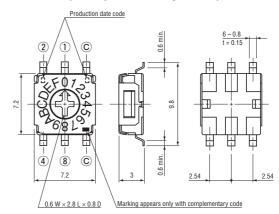
- SA-7210C (Real code)
- SA-7230C (Complementary code)



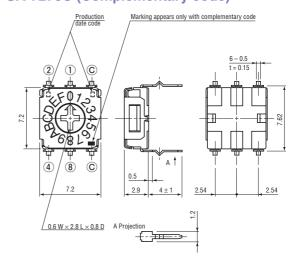
- SA-7250A (Real code)
- SA-7270A (Complementary code)



- SA-7250B (Real code)
- SA-7270B (Complementary code)



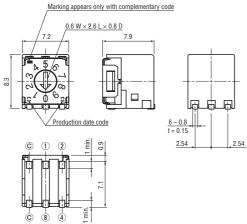
- SA-7250C (Real code)
- SA-7270C (Complementary code)



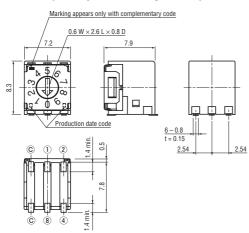
■ OUTLINE DIMESIONS

<Side setting>

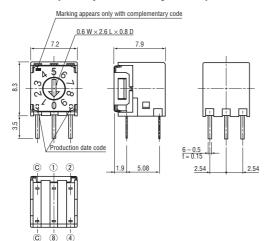
- SA-7011A (Real code)
- SA-7031A (Complementary code)



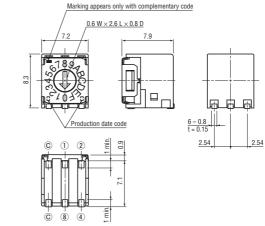
- SA-7011B (Real code)
- SA-7031B (Complementary code)



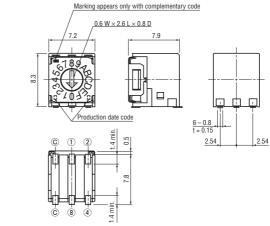
- SA-7011C (Real code)
- SA-7031C (Complementary code)



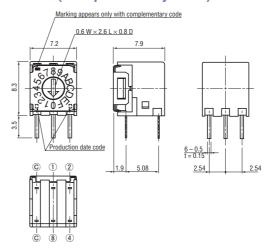
- SA-7051A (Real code)
- SA-7071A (Complementary code)



- SA-7051B (Real code)
- SA-7071B (Complementary code)



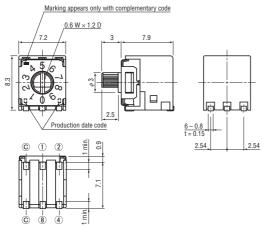
- SA-7051C (Real code)
- SA-7071C (Complementary code)



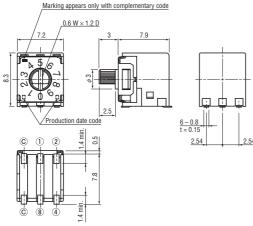
OUTLINE DIMESIONS

<Side setting>

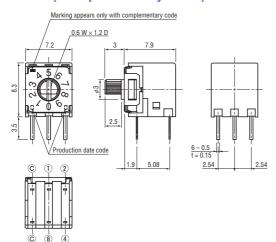
- SA-7111A (Real code)
- SA-7131A (Complementary code)



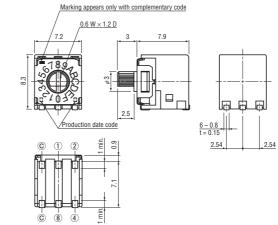
- SA-7111B (Real code)
- SA-7131B (Complementary code)



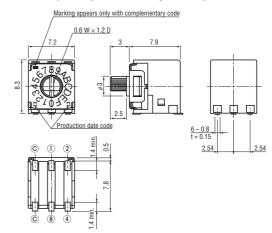
- SA-7111C (Real code)
- SA-7131C (Complementary code)



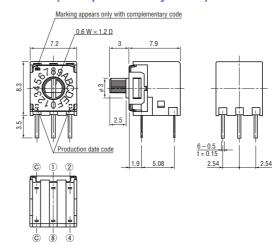
- SA-7151A (Real code)
- SA-7171A (Complementary code)



- SA-7151B (Real code)
- SA-7171B (Complementary code)



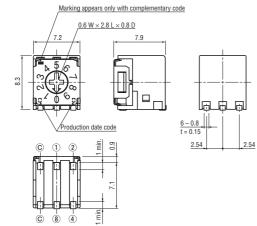
- SA-7151C (Real code)
- SA-7171C (Complementary code)



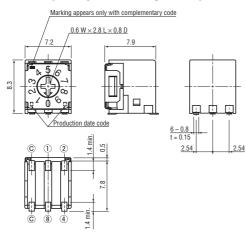
■ OUTLINE DIMESIONS

<Side setting>

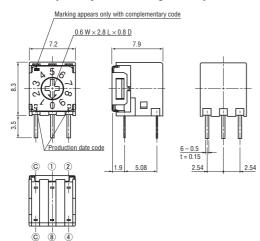
- SA-7211A (Real code)
- SA-7231A (Complementary code)



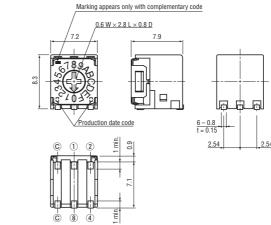
- SA-7211B (Real code)
- SA-7231B (Complementary code)



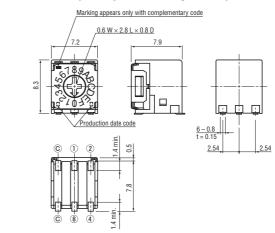
- SA-7211C (Real code)
- SA-7231C (Complementary code)



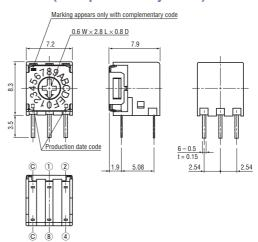
- SA-7251A (Real code)
- SA-7271A (Complementary code)



- SA-7251B (Real code)
- SA-7271B (Complementary code)



- SA-7251C (Real code)
- SA-7271C (Complementary code)



■ PACKAGING SPECIFICATIONS

<Taping packaging specifications>

- Taping version is packaged in 500 pcs. per reel.
 Orders will be accepted for units of 500 pcs., i.e., 500, 1000, 1500, pcs., etc.
- Taping version is boxed with one reel (500 pcs.).

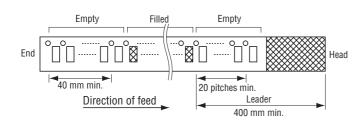
Maximum number of consecutive missing pieces=2 Leader length and reel dimension are shown in the diagrams below:

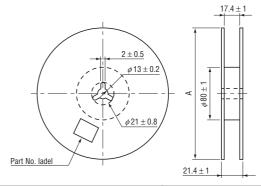
Embossed tape dimensions

Reel dimensions

(Unit: mm)

(Conforms to JIS C 0806-3) (In accordance with EIAJ ET-7200A)





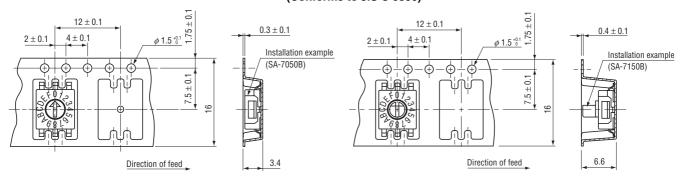
Part number	Mark A
SA-70□0 • SA-72□0TA/TB	φ 254 ± 2
SA-71□0TA/TB	φ 330 ± 2
SA-70□1 • SA-72□1TA/TB	φ 330 ± 2
SA-71□1TA/TB	φ 330 ± 2

- SA-70□0T□
- SA-72 OT
- <Top setting without knob>

● SA-71□0T□ <Top setting with knob>

(Unit: mm)

(Conforms to JIS C 0806)



COPAL ELECTRONICS

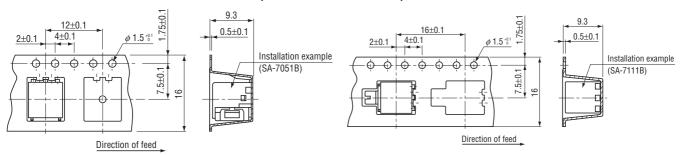
SA-7000 ROTARY CODED SWITCHES (SMD)

● SA-70□1T□ ● SA-72□1T□

<Side setting without knob>

● SA-71□1T□ <Side setting with knob> (Unit: mm)

(Conforms to JIS C 0806-3)



<Vinyl pack specifications>

- The smallest unit of bulk in vinyl bag packaging is 10 pcs. per pack. Orders will be accepted for unit of minimum 10 pcs., i.e., 10, 20, 30 pcs., etc.
- Boxing of bulk in vinyl bags is performed with 50 pcs. (Top setting type is 200 pcs., side setting type is 100 pcs.) per box.