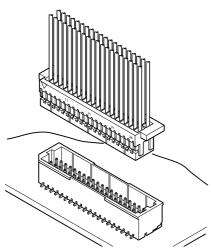


SHD CONNECTOR



1.0mm pitch/Disconnectable Crimp style connectors



The SHD connector is compact with a mounting height of 6.3mm for top entry type and 5.5mm for side entry type, and a width of 5.0mm for top entry type and 5.1mm for side entry type.

- · Compact, low profile design
- Anti-misinsertion feature
- Receptacles with protrusions
- Header designed for vacuum pick and place robotics

Specifications —

- Current rating: 1.0 A AC, DC (AWG #28)
- Voltage rating: 50 V AC, DC
- Temperature range: -25°C to +85°C
 - (including temperature rise in applying
 - electrical current)
- Contact resistance: Initial value/ 20 m Ω max.
 - After environmental tests/ 40 m Ω max.
- Insulation resistance: 100 M Ω min.
- Withstanding voltage: 500 VAC/minute
- Applicable wire: Conductor size/ AWG #32 to #28
 - Insulation O.D./ 0.4 to 0.8 mm
- * Refer to "General Instruction and Notice when using Terminals and Connectors" at the end of this catalog.
- * Contact JST for details.
- * Compliant with RoHS.

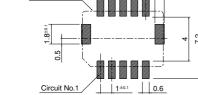
Standards -

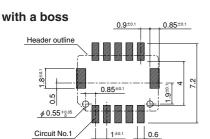
Recognized E60389

Certified LR20812

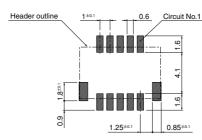
Side entry type

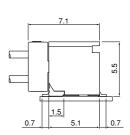
Top entry type Output Description: Header outline





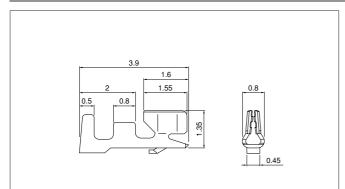
0.7 5 0.7





- Note: 1. The above figure is the figure viewed from the connector mounting side.
 - 2. Tolerances are non-cumulative: ± 0.05 mm for all centers.
 - 3. The dimensions above should serve as a guideline. Contact JST for details.

Contact



Madal Na	Applicable wire			
Model No.	mm ²	AWG#	Insulation O.D. (mm)	reel
SSH-003GA-P0.2	0.032~0.08	32~28	0.4~0.8	23,000

Material and Finish

Phosphor bronze, nickel-undercoated, Mating part; gold-plated

RoHS compliance

Note: Contact JST for tin-plated products.

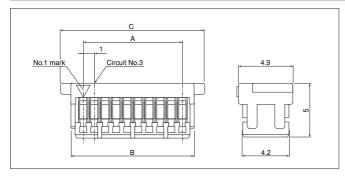
	Crimping	Applicator				
Contact	machine	Crimp applicator	Dies	Crimp applicator with dies		
0011 0000 4 00 0	4 D 1 (01)	MKS-L-10-3	MK/SSH/L-003-02	APLMK SSH/L003-02		
SSH-003GA-P0.2	AP-K2N	*MKS-SC	SC/SSH/L-003-02	APLSC SSH/L003-02		

Note: *Strip-crimp applicator

Contact JST for applicable wires in case that it is not usable due to wire size.

SHD CONNECTOR

Housing



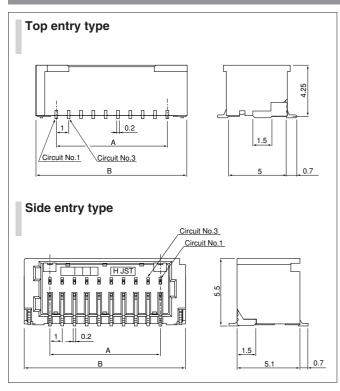
<u> </u>	Model No.	D	O		
Circuits		Α	В	С	Q'ty / box
20	SHDR-20V-S-B	9.0	11.2	13.0	4,000
30	SHDR-30V-S-B	14.0	16.2	18.0	4,000
40	SHDR-40V-S-B	19.0	21.2	23.0	2,000
50	SHDR-50V-S-B	24.0	26.2	28.0	2,000

Material

PBT, UL94V-0, natural (white)

RoHS compliance

Shrouded header



Circuits	Model No.	Dimensions (mm)		O'ty / rool
	Top entry type	Α	В	Q'ty / reel
20	BM20B-SRDS-G-TF	9.0	12.3	1,500
30	BM30B-SRDS-G-TF	14.0	17.3	1,500
40	BM40B-SRDS-G-TF	19.0	22.3	1,500
50	BM50B-SRDS-G-TF	24.0	27.3	1.500

Circuits	Model No.	Dimensions (mm)		Q'ty / reel	
	Side entry type	Α	В	Q ty / Teel	
20	SM20B-SRDS-G-TF	9.0	13.1	1,250	
30	SM30B-SRDS-G-TF	14.0	18.1	1,250	
40	SM40B-SRDS-G-TF	19.0	23.1	1,250	
50	SM50B-SRDS-G-TF	24.0	28.1	1,250	

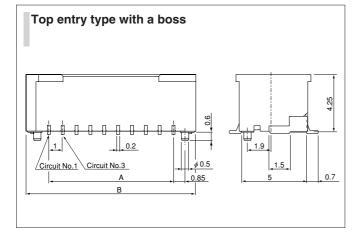
Material and Finish

Header contact: Phosphor bronze, nickel-undercoated, gold-plated Wafer: PA, UL94V-0, natural (ivory)
Solder tab: Brass, copper-undercoated, tin-plated (reflow treatment)

RoHS compliance This product displays (LF)(SN) on a label.

Note: 1. The products listed above are supplied on embossed-tape.

- 2. Contact JST for the headers with tin-plated pins.
- 3. Contact JST for the top entry type headers with suction cap.



Circuits	Model No.	Dimensions (mm)		Oltre / rool
		Α	В	Q'ty / reel
20	BM20B-SRDS-A-G-TF	9.0	12.3	1,250
30	BM30B-SRDS-A-G-TF	14.0	17.3	1,250
40	BM40B-SRDS-A-G-TF	19.0	22.3	1,250
50	BM50B-SRDS-A-G-TF	24.0	27.3	1,250

Material and Finish

Header contact: Phosphor bronze, nickel-undercoated, gold-plated Wafer: PA, UL94V-0, natural (ivory)
Solder tab: Brass, copper-undercoated, tin-plated (reflow treatment)

RoHS compliance This product displays (LF)(SN) on a label.

- Note: 1. The products listed above are supplied on embossed-tape.
 - 2. Contact JST for the headers with tin-plated pins.