Infrared light emitting diode, top view type SIR-341ST3F

The SIR-341ST3F is a GaAs infrared light emitting diode housed in clear plastic. This device has a high luminous efficiency and a 940nm peak wavelength suitable for silicon detectors. It is small and at the same time has a wide radiation angle, marking it ideal for compact optical control equipment.

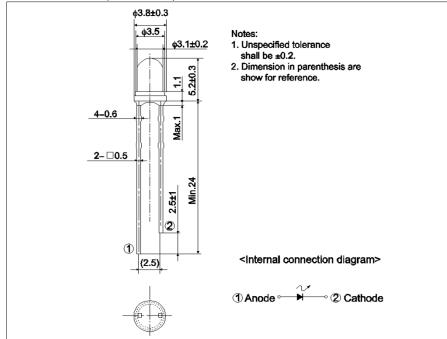
Applications

- Optical control equipment
- · Light source for remote control devices

Features

- 1) Compact (\$3.1mm).
- 2) High efficiency, high output $P_0=8.4mW$ (I_F=50mA).
- 3) Wide radiation angle $\theta 1/2=1\pm 16$ deg.
- 4) Peak wavelength well suited to silicon detectors (λ_P =940nm).
- 5) Good current-optical output linearity.
- 6) Long life, high reliability.

•Dimensions (Unit : mm)



●Absolute maximum ratings (T_a = 25°C)

O (a ,			
Parameter	Symbol	Value	Unit
Forward current	١ _F	75	mA
Reverse voltage	V _R	5	V
Power dissipation	P _D	100	mW
Pulse forward current	I _{FP} *	500	mA
Operating temperature	T _{opr}	-25 to +85	°C
Storage temperature	T _{stg}	-40 to +85	°C
	-		Ē

*Pulse width = 0.1 msec, duty ratio 1%

1/4



•Electrical and optical characteristics ($T_a = 25^{\circ}C$)

Deverseter	Symbol	Conditions	Values			L Loc it
Parameter			Min.	Тур.	Max.	Unit
Optical output	Po	I _F =50mA	-	8.4	-	mW
Emitting strength	Ι _Ε	I _F =50mA	5.6	18.1	-	mW/sr
Forward voltage	V _F	I _F =50mA	-	1.3	1.5	V
Reverse current	I _R	V _R =3V	-	-	10	μA
Peak light emitting wavelength	λ _p	I _F =50mA	-	940	-	nm
Spectral line half width	Δλ	I _F =50mA	-	40	-	nm
Half-viewing angle	$\theta_{1/2}$	I _F =50mA	-	±16	-	deg
Response time	tr∙tf	I _F =50mA	-	1.0	-	μS
Cut-off frequency	f _C	I _F =50mA	-	1.0	-	MHz

•Classified table of rank

Item	Emitting Strength : I_E	Unit
L	5.6 to 11.7	mW / sr
М	8.2 to 17.6	mW / sr
N	12.3 to 25.8	mW / sr
Р	18.0 to 38.8	mW / sr

 \bigcirc Condition I_F=50mA

•Electrical and optical characteristics curves

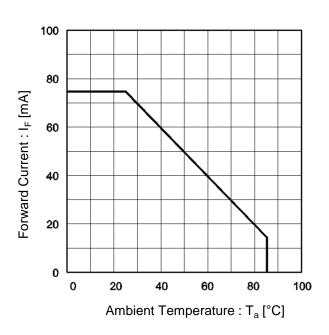




Fig.2 Forward Current vs. Forward Voltage

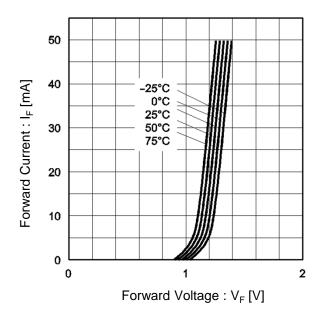
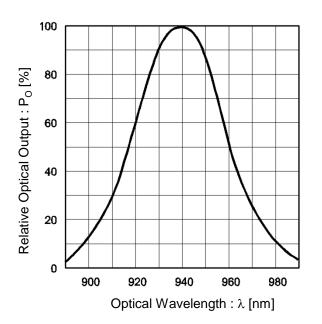
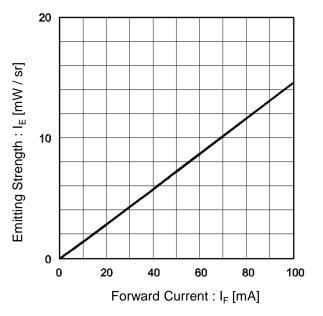


Fig.3 Wavelength

Fig.4 Emitting Strength vs. Forward Current





3/4

•Electrical and optical characteristics curves

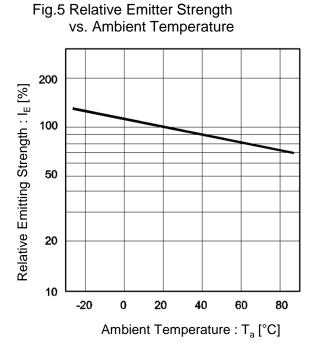
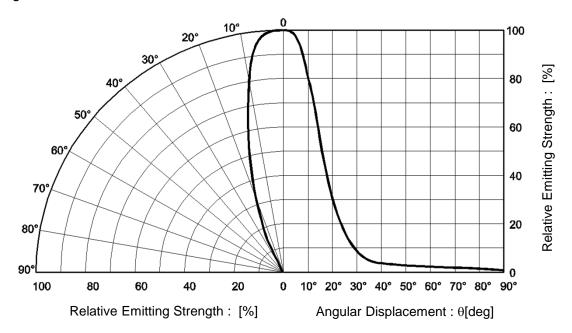


Fig.6 Directional Pattern



Notes				
1)	The information contained herein is subject to change without notice.			
2)	Before you use our Products, please contact our sales representative and verify the latest specifica- tions.			
3)	Although ROHM is continuously working to improve product reliability and quality, semicon- ductors can break down and malfunction due to various factors. Therefore, in order to prevent personal injury or fire arising from failure, please take safety measures such as complying with the derating characteristics, implementing redundant and fire prevention designs, and utilizing backups and fail-safe procedures. ROHM shall have no responsibility for any damages arising out of the use of our Poducts beyond the rating specified by ROHM.			
4)	Examples of application circuits, circuit constants and any other information contained herein are provided only to illustrate the standard usage and operations of the Products. The peripheral conditions must be taken into account when designing circuits for mass production.			
5)	The technical information specified herein is intended only to show the typical functions of and examples of application circuits for the Products. ROHM does not grant you, explicitly or implicitly, any license to use or exercise intellectual property or other rights held by ROHM or any other parties. ROHM shall have no responsibility whatsoever for any dispute arising out of the use of such technical information.			
6)	The Products are intended for use in general electronic equipment (i.e. AV/OA devices, communi- cation, consumer systems, gaming/entertainment sets) as well as the applications indicated in this document.			
7)	The Products specified in this document are not designed to be radiation tolerant.			
8)	For use of our Products in applications requiring a high degree of reliability (as exemplified below), please contact and consult with a ROHM representative : transportation equipment (i.e. cars, ships, trains), primary communication equipment, traffic lights, fire/crime prevention, safety equipment, medical systems, servers, solar cells, and power transmission systems.			
9)	Do not use our Products in applications requiring extremely high reliability, such as aerospace equipment, nuclear power control systems, and submarine repeaters.			
10)	ROHM shall have no responsibility for any damages or injury arising from non-compliance with the recommended usage conditions and specifications contained herein.			
11)	ROHM has used reasonable care to ensure the accuracy of the information contained in this document. However, ROHM does not warrants that such information is error-free, and ROHM shall have no responsibility for any damages arising from any inaccuracy or misprint of such information.			
12)	Please use the Products in accordance with any applicable environmental laws and regulations, such as the RoHS Directive. For more details, including RoHS compatibility, please contact a ROHM sales office. ROHM shall have no responsibility for any damages or losses resulting non-compliance with any applicable laws or regulations.			
13)	When providing our Products and technologies contained in this document to other countries, you must abide by the procedures and provisions stipulated in all applicable export laws and regulations, including without limitation the US Export Administration Regulations and the Foreign Exchange and Foreign Trade Act.			
14)	This document, in part or in whole, may not be reprinted or reproduced without prior consent of ROHM.			



Thank you for your accessing to ROHM product informations. More detail product informations and catalogs are available, please contact us.

ROHM Customer Support System

http://www.rohm.com/contact/



SIR-341ST3F - Web Page

Distribution Inventory

Part Number	SIR-341ST3F
Package	DIP
Unit Quantity	2000
Minimum Package Quantity	2000
Packing Type	Bulk
Constitution Materials List	inquiry
RoHS	Yes