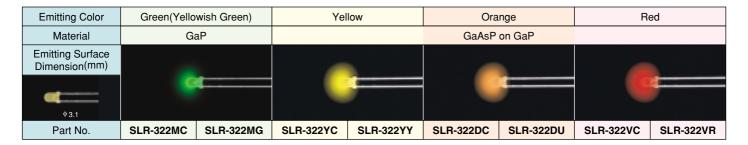
♦3.1(T-1) Flat Disc Type Standard Type





SLR-322 Series



■ Absolute Maximum Ratings (Ta=25°C)

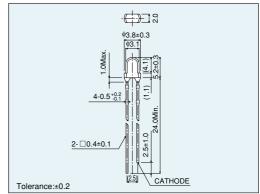
Part No.	Emitting color	Power dissipation Pp (mW)	Forward current IF (mA)	Peak forward current *IFP (mA)	Reverse voltage V _R (V)	Operating temperature Topr (°C)	Storage temperature Tstg (°C)	
SLR-322MC	Green	75	25					
SLR-322MG	(Yellowish Green)	73	23					
SLR-322YC	Yellow						-30 to +100	
SLR-322YY	reliow			60	3	-25 to +85		
SLR-322DC	Orongo	60	20	60	3	-23 (0 +63		
SLR-322DU	Orange							
SLR-322VC	Red							
SLR-322VR	nea							

^{*:}Duty ≤ 1/5, pulse width ≤ 1 ms.

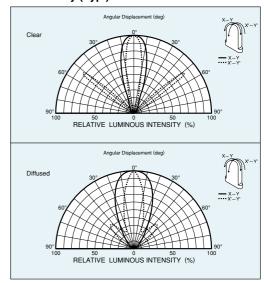
■ Electrical Optical Characteristics (Ta=25°C)

Part No.	Resin Color	Forward voltage V _F		Reverse current In		Light wavelength Peak Half-wave λρ Δλ			Brightness Iv		
		Typ. (V)	lF (mA)	Max. (μA)	VR (V)	Typ. (nm)	Typ. (nm)	lF (mA)	Min. (mcd)	Typ. (mcd)	IF (mA)
SLR-322MC	Transparent Colored	2.1				563			9.0	25	
SLR-322MG	Diffused Colored										
SLR-322YC	Transparent Colored		10	10	3	585	40	10	3.6	10	
SLR-322YY	Diffused Colored										10
SLR-322DC	Transparent Colored	2.0	10	10	3	610			5.6	16	10
SLR-322DU	Diffused Colored								2.2	6.3	
SLR-322VC	Transparent Colored					0.50			5.6	16	
SLR-322VR	Diffused Colored					650			3.6	10	

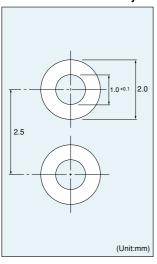
■ Dimensions (Unit:mm)



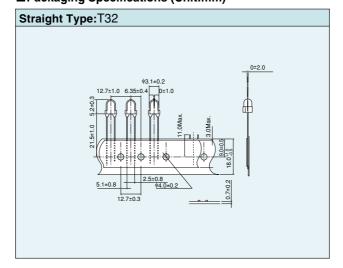
■ Directivity (Typ.)

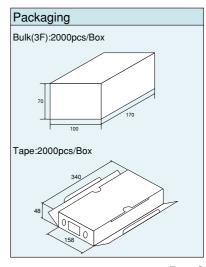


■ Recommended Pad Layout



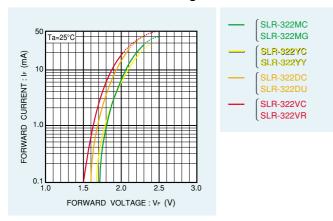
■Packaging Specifications (Unit:mm)





■Electrical Characteristic Curves

Forward Current - Forward Voltage



SLR-322MC

SLR-322MG

SLR-322YC

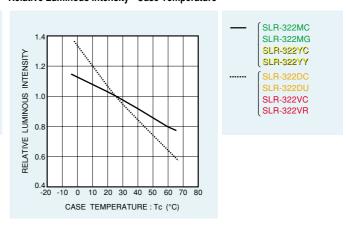
SLR-322YY

SLR-322DU

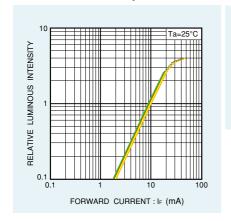
SLR-322VC

SLR-322VR

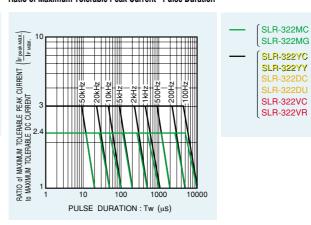
Relative Luminous Intensity - Case Temperature



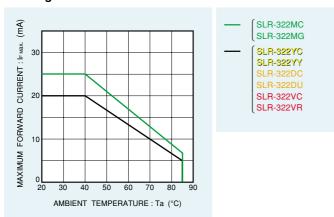
Relative Luminous Intensity - Forward Current



Ratio of Maximum Tolerable Peak Current - Pulse Duration



Derating



Notes

- No technical content pages of this document may be reproduced in any form or transmitted by any
 means without prior permission of ROHM CO.,LTD.
- The contents described herein are subject to change without notice. The specifications for the
 product described in this document are for reference only. Upon actual use, therefore, please request
 that specifications to be separately delivered.
- Application circuit diagrams and circuit constants contained herein are shown as examples of standard use and operation. Please pay careful attention to the peripheral conditions when designing circuits and deciding upon circuit constants in the set.
- Any data, including, but not limited to application circuit diagrams information, described herein are intended only as illustrations of such devices and not as the specifications for such devices. ROHM CO.,LTD. disclaims any warranty that any use of such devices shall be free from infringement of any third party's intellectual property rights or other proprietary rights, and further, assumes no liability of whatsoever nature in the event of any such infringement, or arising from or connected with or related to the use of such devices.
- Upon the sale of any such devices, other than for buyer's right to use such devices itself, resell or
 otherwise dispose of the same, no express or implied right or license to practice or commercially
 exploit any intellectual property rights or other proprietary rights owned or controlled by
- ROHM CO., LTD. is granted to any such buyer.
- Products listed in this document are no antiradiation design.

The products listed in this document are designed to be used with ordinary electronic equipment or devices (such as audio visual equipment, office-automation equipment, communications devices, electrical appliances and electronic toys).

Should you intend to use these products with equipment or devices which require an extremely high level of reliability and the malfunction of with would directly endanger human life (such as medical instruments, transportation equipment, aerospace machinery, nuclear-reactor controllers, fuel controllers and other safety devices), please be sure to consult with our sales representative in advance.

About Export Control Order in Japan

Products described herein are the objects of controlled goods in Annex 1 (Item 16) of Export Trade Control Order in Japan.

In case of export from Japan, please confirm if it applies to "objective" criteria or an "informed" (by MITI clause) on the basis of "catch all controls for Non-Proliferation of Weapons of Mass Destruction.

