

STTH60W03C

Turbo 2 ultrafast high voltage rectifier

Datasheet - production data

Features

- Ultrafast switching
- Low reverse recovery current
- Low thermal resistance
- Reduces switching losses
- ECOPACK®2 compliant component

Description

The STTH60W03C uses ST Turbo 2 300 V technology. It is especially suited to be used for DC/DC and DC/AC converters in secondary stage of MIG/MMA/TIG welding machine. Housed in ST's TO-247, this device offers high power integration for all welding machines and industrial applications.




Table 1. Device summary

Symbol	Value
I _{F(AV)}	2 x 30 A
V_{RRM}	300 V
t _{rr} (typ)	25 ns
Tj	175 °C
V _F (typ)	0.94 V

Characteristics STTH60W03C

1 Characteristics

Table 2. Absolute ratings (limiting values, at 25 °C, unless otherwise specified)

Symbol	Paramete	Value	Unit			
V_{RRM}	Repetitive peak reverse voltage	300	V			
I _{F(RMS)}	RMS forward current			50	Α	
1	Average forward current \$ 0.5		Per diode	30	Α	
'F(AV)	$F_{(AV)}$ Average forward current, $\delta = 0.5$	T _c = 95 °C	Per device	60	^	
I _{FSM}	Surge non repetitive forward current	280	Α			
T _{stg}	Storage temperature range	-65 to + 175	° C			
T _j	Maximum operating junction temperation	+ 175	° C			

Table 3. Thermal resistance

Symbol	Parameter	Value	Unit	
D	Junction to case	Per diode	1.5	°C / W
R _{th(j-c)}		Total	0.9	°C / W
R _{th(c)}	Coupling		0.3	°C / W

When diodes 1 and 2 are used simultaneously:

 $Tj_{(diode\ 1)} = P_{(diode\ 1)}\ x\ R_{th(j\text{-}c)}(Per\ diode) + P_{(diode\ 2)}\ x\ R_{th}(c)$

Table 4. Static electrical characteristics

Symbol	Parameter	Test conditions		Min.	Тур	Max.	Unit
I _R ⁽¹⁾	Payaraa laakaga aurrant	T _j = 25 °C	V V			20	
'R`′	I _R (1) Reverse leakage current	T _j = 125° C	$V_R = V_{RRM}$		20	200	μΑ
	V (2)	T _j = 25° C	I _F = 30 A			1.45	
V _F ⁽²⁾		T _j = 150 °C			0.94	1.15	V
V _F Y Folward	Forward voltage drop	T _j = 25° C	I _F = 60 A			1.7	V
		T _j = 150° C			1.18	1.45	

^{1.} Pulse test: tp = 5 ms, δ < 2%

To evaluate the conduction losses use the following equation:

$$P = 0.85 \text{ x } I_{F(AV)} + 0.01 I_{F(RMS)}^{2}$$

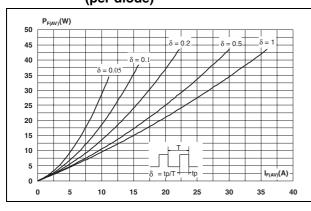
^{2.} Pulse test: tp = 380 μ s, δ < 2%

STTH60W03C Characteristics

Table 5. Dynamic electrical characteristics

Symbol	Parameter	Test conditions			Тур	Max.	Unit
I _{RM}	Reverse recovery current				7	9	Α
Q _{RR}	Reverse recovery charge	T _j = 125 °C	$I_F = 30 \text{ A}, V_R = 200 \text{ V}$ $dI_F/dt = -200 \text{ A/}\mu\text{s}$		180		nC
S _{factor}	Softness factor		dip/dt = 2007#po		0.3		
t _{rr}	Reverse recovery time	T _j = 25 °C	$I_F = 1 \text{ A}, V_R = 30 \text{ V}$ $dI_F/dt = -100 \text{ A/}\mu\text{s}$		25	35	ns
t _{fr}	Forward recovery time	T _i = 25 °C	I _F = 30 A, V _{FR} = 1.5 V			180	ns
V _{FP}	Forward recovery voltage	1 = 25 0	$dI_F/dt = 200 A/\mu s$		2.0	3.0	V

Figure 1. Average forward power dissipation Figure 2. Forward voltage drop versus versus average forward current (per diode) forward current (per diode)



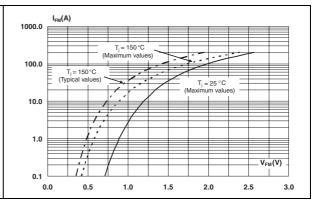
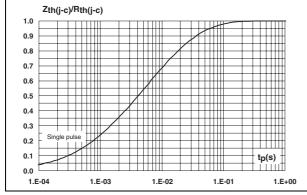
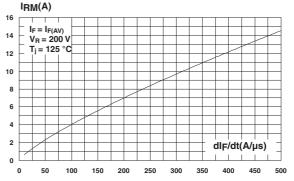


Figure 3. Relative variation of thermal impedance junction to case versus pulse duration

Figure 4. Peak reverse recovery current versus dl_F/dt (typical values, per diode)





Characteristics STTH60W03C

Figure 5. Reverse recovery time versus dl_F/dt Figure 6. Reverse recovery charges versus dl_F/dt (typical values, per diode)

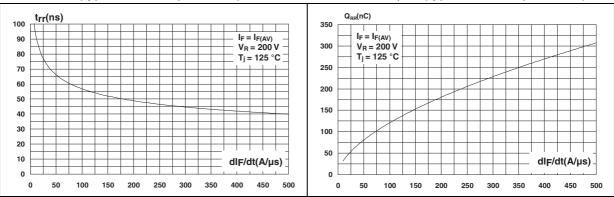
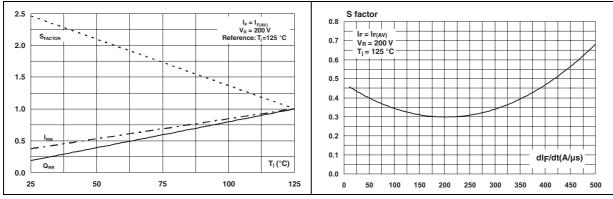


Figure 7. Relative variations of dynamic parameters versus junction temperature

Figure 8. Reverse recovery softness factor versus dl_F/dt (typical values, per diode)



4/8 Doc ID 023144 Rev 1

STTH60W03C Characteristics

Figure 9. Forward recovery time versus dl_F/dt Figure 10. Transient peak forward voltage (typical values, per diode)

Transient peak forward voltage versus dl_F/dt (typical values, per diode)

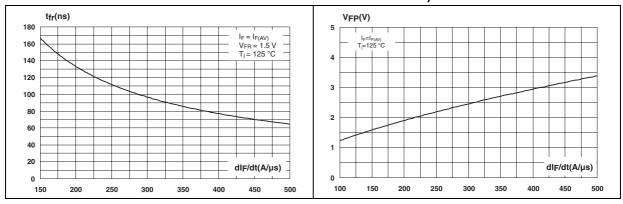
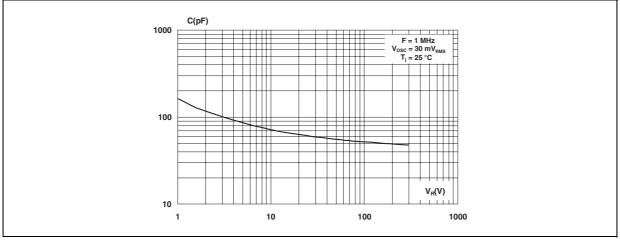


Figure 11. Junction capacitance versus reverse voltage applied (typical values, per diode)

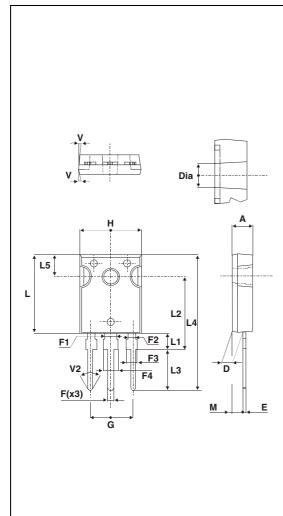


2 Package information

- Epoxy meets UL94, V0
- Cooling method: by conduction (C)
- Recommended torque value: 0.55 N⋅m (1.0 N⋅m maximum)

In order to meet environmental requirements, ST offers these devices in different grades of ECOPACK[®] packages, depending on their level of environmental compliance. ECOPACK[®] specifications, grade definitions and product status are available at: www.st.com. ECOPACK[®] is an ST trademark.

Table 6. TO-247 dimensions



	Dimensions			
Ref.	Millimeters		Inc	hes
	Min.	Max.	Min.	Max.
Α	4.85	5.15	0.191	0.203
D	2.20	2.60	0.086	0.102
Е	0.40	0.80	0.015	0.031
F	1.00	1.40	0.039	0.055
F1	3.00	typ.	0.118	3 typ.
F2	2.00	typ.	0.078	3 typ.
F3	2.00	2.40	0.078	0.094
F4	3.00	3.40	0.118	0.133
G	10.90	0 typ.	0.429 typ.	
Н	15.45	15.75	0.608	0.620
L	19.85	20.15	0.781	0.793
L1	3.70	4.30	0.145	0.169
L2	18.50	0 typ.	0.728 typ.	
L3	14.20	14.80	0.559	0.582
L4	34.60 typ.		1.362	2 typ.
L5	5.50 typ.		0.216	6 typ.
М	2.00	3.00	0.078	0.118
V	5° typ.		5° typ.	
V2	60° typ.		60°	typ.
Dia.	3.55	3.65	0.139	0.143

3 Ordering information

Table 7. Ordering information

Ordering type	Marking	Package	Weight	Base qty	Delivery mode
STTH60W03CW	STTH60W03CW	TO-247	4.46 g	50	Tube

4 Revision history

Table 8. Document revision history

Date	Revision	Changes
07-June-2012	1	First issue.

Please Read Carefully:

Information in this document is provided solely in connection with ST products. STMicroelectronics NV and its subsidiaries ("ST") reserve the right to make changes, corrections, modifications or improvements, to this document, and the products and services described herein at any time, without notice.

All ST products are sold pursuant to ST's terms and conditions of sale.

Purchasers are solely responsible for the choice, selection and use of the ST products and services described herein, and ST assumes no liability whatsoever relating to the choice, selection or use of the ST products and services described herein.

No license, express or implied, by estoppel or otherwise, to any intellectual property rights is granted under this document. If any part of this document refers to any third party products or services it shall not be deemed a license grant by ST for the use of such third party products or services, or any intellectual property contained therein or considered as a warranty covering the use in any manner whatsoever of such third party products or services or any intellectual property contained therein.

UNLESS OTHERWISE SET FORTH IN ST'S TERMS AND CONDITIONS OF SALE ST DISCLAIMS ANY EXPRESS OR IMPLIED WARRANTY WITH RESPECT TO THE USE AND/OR SALE OF ST PRODUCTS INCLUDING WITHOUT LIMITATION IMPLIED WARRANTIES OF MERCHANTABILITY, FITNESS FOR A PARTICULAR PURPOSE (AND THEIR EQUIVALENTS UNDER THE LAWS OF ANY JURISDICTION), OR INFRINGEMENT OF ANY PATENT, COPYRIGHT OR OTHER INTELLECTUAL PROPERTY RIGHT.

UNLESS EXPRESSLY APPROVED IN WRITING BY TWO AUTHORIZED ST REPRESENTATIVES, ST PRODUCTS ARE NOT RECOMMENDED, AUTHORIZED OR WARRANTED FOR USE IN MILITARY, AIR CRAFT, SPACE, LIFE SAVING, OR LIFE SUSTAINING APPLICATIONS, NOR IN PRODUCTS OR SYSTEMS WHERE FAILURE OR MALFUNCTION MAY RESULT IN PERSONAL INJURY, DEATH, OR SEVERE PROPERTY OR ENVIRONMENTAL DAMAGE. ST PRODUCTS WHICH ARE NOT SPECIFIED AS "AUTOMOTIVE GRADE" MAY ONLY BE USED IN AUTOMOTIVE APPLICATIONS AT USER'S OWN RISK.

Resale of ST products with provisions different from the statements and/or technical features set forth in this document shall immediately void any warranty granted by ST for the ST product or service described herein and shall not create or extend in any manner whatsoever, any liability of ST.

ST and the ST logo are trademarks or registered trademarks of ST in various countries.

Information in this document supersedes and replaces all information previously supplied.

The ST logo is a registered trademark of STMicroelectronics. All other names are the property of their respective owners.

© 2012 STMicroelectronics - All rights reserved

STMicroelectronics group of companies

Australia - Belgium - Brazil - Canada - China - Czech Republic - Finland - France - Germany - Hong Kong - India - Israel - Italy - Japan - Malaysia - Malta - Morocco - Philippines - Singapore - Spain - Sweden - Switzerland - United Kingdom - United States of America

www.st.com

477