
Weller[®]

Performance by Design



COOPER Hand Tools

Content

Microprocessor-controlled soldering	Page
Lead free soldering with Weller tools	3
WD 1 / WD 1000 / WD 2	4
Technical data WD 1	6
Scope of supply WD 1	6
Scope of supply WD 1000	6
Accessories WD 1/ WD 1000	6
Technical data WD 2 Dual output soldering station	7
Scope of supply WD 2	7
Accessories WD 2	7
Multifunction soldering stations	
WD 1M und WD 2M for Micro soldering tools	8
Technical data WD 1M	10
Scope of supply WD 1M	10
Scope of supply WD 1000M	10
Technical data WD 2M	11
Scope of supply WD 2M	11
Purchase Order Proposal: WD 2M power unit	11

Micro soldering pencil	Page
WMRP soldering pencil for RT soldering tips	12
RT series soldering tips	12
Micro Desoldering Tweezers	
WMRT Micro Desoldering Tweezers for WD 1M, WD 2M	13
Scope of supply WMRT	13
Plug-in adjusted Soldering Tip Set for WMRT	13
Weller flexibility	
Soldering tools	14
Survey of tools and stations	16
LT soldering tips	17

Lead Free Soldering with Weller Tools

Why Lead Free?

Based on the global ambitions of pollution prevention, started from July, 1st 2006, the European Community laws request to use only lead free tin for soldering.

Why Weller?

Weller has a long experience with lead free solder. Our customers in Japan and China are successfully working with Weller soldering equipment and lead free solder since many years. The Weller Silver Line technique has proven its quality and performance. Your company should benefit as well from our knowledge and experience.





Particularities of Lead Free Solder

New alloys are needed and in general the melting point is increasing (217°C to 227°C). Compared to lead containing solder, lead free solder joints appear dull and are additionally temperature sensitive during hardening.

An increase of process temperature should be avoided due to longer cooling times may cause micro cracks. Soldering with higher temperatures can result in black layers on the tip which make them unwettable and cause early fallout (charred flux, oxidized tin, tin-iron-fusion). Thus, new materials like lead free alloys demand new tools.

Requirements on Hand-Operated Solder Tools

Due to higher melting points, working with lead free solder requires:

- Tools with better thermal conductivity, to bring the heat lossless to the tip of the iron.
- Optimised tip selection. More short and thick tips are preferable to transfer the needed heat into the solder joint without increasing the process temperature. Thermal stress on components and PCBs are reduced and the solder tip is prevented from damage (lifetime, wettability).

Cost reduction of wear parts.



Hints for Soldering

- Select the working temperature as low as possible.
- Make sure to realize an extensive heat transmission between tip and solder joint thru a well wetted tip.
- Soldering in an inert gas environment increases the flow behaviour and reduces the need of flux; don't use more flux as needed.
- Work with soldering tools that offer high power and a perfect thermal transfer.
- Use an intelligent soldering station with optimised temperature control and setback function to reduce the tip temperature in case of no use.
- Preheat the boards with heating plates before repairing to reduce the soldering time.
- It is recommendable to make sufficient tests and to set-up a detailed flow chart in which steps the changeover to lead free era takes place.
- Clean the tip with the Weller WDC Dry Cleaner.
- Add sufficient tin to the tip before placing the iron into the stand.
- Unwettable tips are reactivated with Weller Tip-Activator.
- Apply as less force as possible onto the tip.
- Black layers of oxidized tips can be softly removed with steel or aluminium wool.

Microprocessor-controlled Soldering WD 1 / WD 1000 / WD 2

The microprocessor-controlled soldering station WD 1 / WD 1000 is part of a generation of devices which were developed for industrial production technology, including repair and laboratory areas.

The microprocessor-controlled soldering station WD 2 has dual ports. A modern ergonomic design is characteristic for these new Weller stations.





Operation simplicity

- The big LCD display gives clear information and allows simple handling.
- Three fixed temperatures can be assigned with the temperature buttons.
 You can set the temperatures value as desired.
- The antistatic design of the safety rest of the WD 1000 has got four different settings.
- You can extend the functional diversity of this unit with a USB interface for ISO application for calibration, configuration and precise measured values.

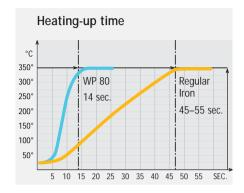
Functionality

The following settings are possible without any accessory unit: custom-designed calibration function, programmable temperature decrease (setback), interlock functions and remote ID for ISO applications.

Quality standard

The manufacturing is based at strictest quality requirements, those guarantee a perfect function of the equipment. Various potential balancing options and an antistatic design of the control unit and soldering tools add to the high quality standard.





Automatic tool recognition

The soldering tools themselves are recognised automatically by the new Weller stations and the corresponding control parameter assigned. This means that recalibration can usually be avoided.

Additional function of WD 2

The WD 2 has the ability to control two 80 W soldering irons at the same time or one soldering iron of 150 W.

Temperature accuracy

Top temperature accuracy and optimised, dynamic temperature behaviour when under stress is achieved by fast and precise measured value recording in the closed control loop.

 Digital control electronics and highquality sensor and heat transmission technology in the soldering tool guarantee precise temperature control behaviour at the soldering tip.



Control unit WD 1

Technical data WD 1

Dimensions: 134 x 108 x 147 mm (I x w x h)

Mains voltage: 230 V / 50 Hz

Power input: 95 W

Protection class: I (control unit)

Temperature control: $150^{\circ}F - 850^{\circ}F (50^{\circ}C - 450^{\circ}C)$

Temperature accuracy: $\pm 17^{\circ}F (\pm 9^{\circ}C)$

Temperature stability: $\pm 9^{\circ}F (\pm 5^{\circ}C)$

Leak resistance of soldering tip: $< 2 \Omega$

(Tip to ground)

Leak voltage of soldering tip: < 2 mV

(Tip to ground)



Scope of supply WD 1

- 005 34 006 99 WD 1 Control unit 80 W, 230 V
- Mains cable
- Operation instruction
- Safety information
- Potential balance plug

Performace by Design



Accessories WD 1 / WD 1000:

005 33 131 99	MPR 80 Soldering iron set
005 33 113 99	LR 82 Soldering iron set
005 29 179 99	WMP Soldering iron set
005 33 133 99	WTA 50 Desoldering set
005 27 028 99	WHP 80 Pre-heating plate
WPHT	WPHT Switching holder (WMP)
WPH 81 T	WPH 81 T switching holder (WP 80)
005 31 185 99	USB Extension module

Scope of supply WD 1000 Soldering Station

O05 34 026 99 WD 1000

consists of:

005 34 006 99 WD 1 Control unit 80 W, 230 V

005 29 180 99 WP 80 Soldering iron with soldering

tip LT B

The new WP 80 persuades with its short tip-to-grip design, being of big advantage for work under microscopes. The distance from grip to the tip is only 40 mm.

005 15 121 99

WDH 10 Comfort safety rest

The antistatic design of the comfort safety rest has got four different settings. The funnel insert for the soldering iron can be moved to an ergonomically favourable position without the use of tools. Areas have been provided on the rear side for depositing the soldering tip. The pedestal plate of the rest contains a sponge insert for cleaning the soldering tips.

- Mains cable
- Operation instruction
- Safety information
- Potential balance plug

Dual output control unit WD 2

Technical data WD 2 Dual output soldering station

Dimensions:	134 x 108 x 147 mm (I x w x h)
Mains voltage:	230 V / 50 Hz
Power input:	160 W
Protection class:	I (control unit)
Temperature control:	150°F – 850°F (50°C – 450°C)
Temperature accuracy:	±17°F (± 9°C)
Temperature stability:	±9°F (± 5°C)
Leak resistance of soldering tip:	< 2 Ω
(Tip to ground)	
Leak voltage of soldering tip:	< 2 mV
(Tip to ground)	



Scope of supply WD 2

- 005 34 046 99 WD 2 Dual output control unit 160 W, 230 V
- Mains cable
- Operation instruction
- Safety information
- Potential balance plug

New Dimension in Hand Soldering

Accessories WD 2

005 29 181 99	WP 80 Soldering iron set
005 33 131 99	MPR 80 Soldering iron set
005 33 113 99	LR 82 Soldering iron set
005 33 135 99	WSP 150 Soldering iron set
005 29 179 99	WMP Soldering iron set
005 33 133 99	WTA 50 Desoldering set
005 27 028 99	WHP 80 Pre-heating plate
WPHT	WPHT Switching holder (WMP)
005 15 144 99	WPH 81T Switching holder (WP 80)
005 27 040 99	WSB 80 Solder bath
005 27 042 99	WSB 150 Solder bath
005 31 185 99	USB Extension module



Multifunction soldering stations WD 1M and WD 2M with High Speed Regulation for Micro soldering tools





The Weller WD 1M and WD 2M Multifunction devices are designed for special soldering tasks in the industrial manufacturing and repair service. The WD 2M control unit has dual outputs. The USB interface allows various ISO applications and the control of the station via external PC.

High Speed Regulation

Characteristic for the electronic soldering stations WD 1M and WD 2M is the additionally included High Speed Regulation. The High Speed Regulation enables the use of the micro tools WMRP and WMRT. In addition further Weller standard tools are applicable.

Operation simplicity

- The big LCD display allows clear information and simple handling.
- Three fixed temperatures can be assigned with the temperature buttons. You can set the temperature value as desired.

Functionality

The following settings are possible without any accessory unit: custom-designed calibration function, programmable temperature decrease (setback), interlock functions and remote ID for ISO applications.





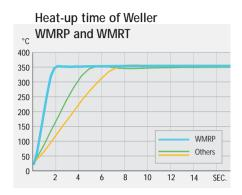
USB interface in series

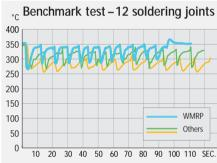
The devices are in series equipped with a USB interface. The USB Interface allows exact data logging and various ISO applications.

 There is the possibility of control of the station via external PC.

The software is available free of charge.







Automatic tool recognition

The soldering tools themselves are recognised automatically by the WD 1M and WD 2M stations and the corresponding control parameter assigned. This means that recalibration can usually be avoided.

Additional function of WD 2M

A simultaneous use of 2 soldering tools up to 80 Watt is possible with the WD 2M. When using a soldering tool with 150W, the second channel will automatically be switched OFF.



Control unit WD 1M



Scope of supply WD 1M

WD 1M Control unit 80 W, 230 V for Micro soldering iron WMRP und Micro desoldering tweezers WMRT with USB-interface

- Mains cable
- Operation instruction
- Safety information
- Potential balance plug
- USB cord
- Software CD

Soldering tools have to be ordered separately

Technical data WD 1M

Dimensions:	134 x 108 x 147 mm (I x w x h)
Mains voltage:	230 V / 50 Hz
Power input:	95 W
Protection class:	I (control unit)
Temperature control:	150°F – 850°F (50°C – 450°C)
Temperature accuracy:	±17°F (± 9°C)
Temperature stability:	±9°F (± 5°C)
Leak resistance of soldering tip:	< 2 Ω
(Tip to ground)	
Leak voltage of soldering tip:	< 2 mV
(Tip to ground)	
potential-free plug (factory set l	nard grounded)

Performace by Design

Scope of supply WD 1000M Soldering Station

005 34 086 99 WD 1000M consits of:

005 34 066 99 WD 1M Control unit

005 29 171 99 WMRP Soldering pencil without tip

005 15 145 99 WMRH Safety rest

005 44 603 99 RT 3 soldering tip (see page 12)



Dual output control unit WD 2M



Scope of supply WD 2M

005 34 106 99 WD 2M, 2 Channel Power Unit digital 160 W, 230 V for Micro soldering iron WMRP und Micro desoldering tweezers WMRT with USB-interface

- Mains cable
- Potential balance plug
- Operation instruction
- Safety information
- USB cord
- Software CD

Soldering Tools to be ordered separately

Technical data WD 2M

Dimensions:	134 x 108 x 147 mm (l x w x h)
Mains voltage:	230 V / 50/60 Hz
Power input:	160 W
Protection class:	I (control unit), III (soldering iron)
Temperature control:	150°F – 850°F (50°C – 450°C)
Temperature accuracy:	±17°F (± 9°C)
Temperature stability:	±9°F (± 5°C)
Leak resistance of soldering tip:	< 2 Ω
(Tip to ground)	
Leak voltage of soldering tip:	< 2 mV
(Tip to ground)	

potential-free plug (factory set hard grounded)



New Dimension in Hand Soldering



RT soldering tips for WMRP soldering pencil

The RT soldering tips have an extremely short heat-up time (2 – 6 Sec). All component parts of the system, such as the sensor and heating element, are designed for optimum heat transfer. This ensures absolute efficiency in the utilization of the power provided by the supply unit. The recovery time is minimized. Changing soldering tips is quick, easy, and most importantly, requires no tools.



The soldering tips of the RT-series are suitable for microrepair tasks under microscopes or soldering works with lead free solder, where a fast heat transfer is required. Changing soldering tips is quick,

easy and most importantly, requires no tools. Just pull out the old one, push in the new one and continue soldering. Thanks to its short heat-up time, the soldering pencil is ready to use again right away!

	Model	Description	Width A	Thickness B	Order No.
	RT 1	Needle tip	-	-	005 44 601 99
	RT 2	Point tip	Ø 0,4 mm	_	005 44 602 99
B	RT 3	Chisel shape, straight	1,3 mm	0,4 mm	005 44 603 99
B	RT 4	Chisel shape, straight	1,5 mm	0,4 mm	005 44 604 99
A COLLEGE OF THE COLL	RT 5	Chisel shape, bent, 30°	0,8 mm	0,4 mm	005 44 605 99
A	RT 6	Round shape, beveled, 45°	Ø 1,2 mm	-	005 44 606 99
A \$50	RT 7	Knife tip, 45°	2,2 mm	-	005 44 607 99
B	RT 8	Chisel shape	2,2 mm	0,4 mm	005 44 608 99
B	RT 9	Chisel shape	Ø 0,8 mm	0,4 mm	005 44 609 99
A B	RT 10	Gull wing	1,2 mm	2,0 mm	005 44 610 99
B	RT 11	Chisel shape	3,6 mm	0,9 mm	005 44 611 99

WMRT Micro Desoldering Tweezers for WD 1M, WD 2M

The new WMRT desoldering tweezers enable with their twin parallel adjusted tiplets a significant precise de- and soldering of very small SMD components. The high speed regulation of the stations WD 1M, WD 2M drives these tweezers. Placed in the rest WMRTH the tips are automatically switched off for increasing endurance.

Order No. 005 13 174 99 WMRT Micro Desoldering Tweezers without RTW2 Tir



Order No. 005 44 652 99 RTW2 tip for the Micro Desoldering Tweezers

Scope of supply WMRT

005 13 173 99 WMRT consists of:

005 13 174 99 WMRT micro tweezers without Tip set

005 44 652 99 RTW 2 Tip set

005 15 146 99 WMRTH Stop+Go stand for WMRT



Plug-in adjusted Soldering Tip Set for WMRT Stop and Go stand



	Model	Description	Dimensions	Order No.
O O h	RTW 1	Tip set	Ø 0,4 mm 45°	005 44 651 99
0,4	RTW 2	Tip set	0,7 x 0,4 mm 45°	005 44 652 99
0.7	RTW 3	Tip set	3 x 1,0 mm 45°	005 44 653 99
0.7	RTW 4	Tip set	6 x 1,0 mm 45°	005 44 654 99

Weller flexibility

Refer to the matrix on page 16 to make your choice of connecting tools for the stations.

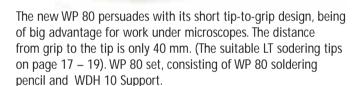
LR 82 Antistatic soldering iron

LR 82 set consists of: 005 33 113 99 005 26 152 99 LR 82 Soldering iron 80 W, 24 V with soldering tip HT 2 005 15 027 99 KH 27 Safety rest



An 80 W/24 V soldering iron for high mass soldering. Dual sensor, electronically temperature controlled. LR 82 set, consisting of LR 82 Antistatic soldering iron, KH 27 Support for iron.

WP 80 Micro soldering pencil



WSP 150 Soldering iron

The WSP 150, 150 W/24 V, soldering iron was specially developed for soldering tasks with extremely high heat requirements. The 150 W heater power combined with optimal transfer of heat to the soldering iron bit guarantee the high performance capability of the soldering iron. WSP 150 set, consisting of WSP 150 Soldering iron, KH 27 Support for iron.

MPR 80 Antistatic Peritronic soldering pencil

MPR 80 set consists of: 005 33 131 99 005 29 163 99 MPR 80 Soldering iron 80 W, 24 V
Peritronic with soldering tip LT B
005 15 033 99 KH 25P Safety rest



An 80 W Antistatic Peritronic soldering pencil that gives all-round vision when making intricate connections. Antistatic cord and handle. Electronically temperature controlled. Consists of MPR 80 Antistatic and KH 25P Support.

WMP Micro soldering pencil



The 65 W micro pencil is up to the task with superior performance for both heat-up and thermal efficiency. Suitable to handle all micro components and fine pitch tasks. The WMP provides an extremely short tip-to-grip distance. The heater is integrated into the handle. When the tip wear out the heating element goes on. WMP set consisting of WMP micro soldering pencil and WPHM holder for WMP.

WMRP soldering pencil for RT soldering tips

WMRP set 005 29 183 99 005 29 171 99 WMRP Soldering pencil for RT soldering tips 005 15 145 99 WMRH rest with stop+go function RT3 soldering tip 40 W

The RT soldering tips have an extremely short heat-up time. All component parts of the system, such as the sensor and heating element, are designed for optimum heat transfer. This ensures absolute efficiency in the utilization of the power provided by the supply unit. The recovery time is minimized. Changing soldering tips is quick, easy, and, most importantly, requires no tools. WMRP set, consisting of WMRP soldering pencil, RT 3 soldering tip and WMRH Safety rest.



WST 20 Thermal wire stripper with support

WST 20 005 25 030 99



The WST 20, 50 W/24 V, copes with all known thermoelastic plastics. Adjustable for a stripping length of up to 30 mm. Additional blades available for stripping flat cables and shrinking.

WST 82 Thermal wire stripper with support

WST 82 005 25 031 99

The WST 82 is the 80 W equipment of the WST 20. Adjustable for a stripping length up to 30 mm. Additional blades available for stripping flat cables and shrinking.

WTA 50 Tweezers

WTA 50 005 33 133 99



These tweezers are used to desolder SMD components. The tweezers have two moveable heating elements. WTA 50 set, consisting of WTA 50 Tweezers, AK 51 Support for Tweezers.

WSB 80 Solder bath

WSB 80 005 27 040 99



The WSB 80 is a very useful rework preparation tool. The solder bath is temperature controlled continuously from 50°C to 450°C via an existing 80 W power source. The solder bath can be used to tin wire ends and clean leads of all extraneous solder particles in preparation for reworking. (Usable for lead free solder.)

WHP 80 (80 W/24 V) Preheating plate

WHP 80 005 27 028 99



With a heating surface of 80 x 50 mm, it preheats IC boards prior to micro rework.

WSB 150 Solder bath

WSB 150 005 27 042 99



The WSB 150 solder bath is optimally suited to tin coating and preparation of soldering components. It has a temperature range of 50°C–550°C with heat output of 150 W, making the WSB solder bath an ideal accessory to the Weller WSD 150 soldering station. To guard against dripping solder residue, the solder bath is placed in a V2A tray, supplied as an optional extra. (Usable for lead free solder.)

Survey

Refer to the matrix to make your choice of connecting tools to the stations.

Tool	Station	standard tip	WD 1000	WD 1	WD 2	WD 1M	WD 2M
	WP 80	LTB					
-	WMRP Soldering pencil for RT soldering tips	RT3				-	
-	WMRT Micro Desoldering Tweezers	RTW2					
	WMP Micro soldering pencil	NT1					
1	MPR 80 Antistatic peritronic soldering pencil	LTB					
_	LR 82 Soldering iron	HT2	-				
	WSP 150 Soldering iron	LHTF					
Notice	WTA 50 Tweezers	WTA1	-				
-	WST 20 Thermal wire stripper with support						
- amunu	WHP 80 Preheating plate						
	WSB 80 Solder bath						
	WSB 150 Solder bath						•
	FE 80 Soldering iron	HT2					
	FE 75 Soldering iron set	LTB	•		•	•	



LT Soldering Tips

Soldering Tips for WP 80, WSP 80, FE 75 and MPR 80

		Model	Description	Width A	Thickness B	max. Length L	Order No.
L		Chisel					
_	——————————————————————————————————————	LT H	Chisel	0,8 mm	0,4 mm	13,5 mm	005 44 437 99
		LT A	Chisel	1,6 mm	0,7 mm	13,5 mm	005 44 403 00
		LT B	Chisel	2,4 mm	0,8 mm	13,5 mm	005 44 405 00
		LT C	Chisel	3,2 mm	0,8 mm	13,5 mm	005 44 407 00
		LT D	Chisel	4,6 mm	0,8 mm	13,5 mm	005 44 409 00
		Chical laws					
		Chisel long					
		LT K	Chisel long	1,2 mm	0,4 mm	21,0 mm	005 44 413 00
		LT L	Chisel long	2,0 mm	1,0 mm	21,0 mm	005 44 414 00
		LT M	Chisel long	3,2 mm	1,2 mm	21,0 mm	005 44 415 00
		Chisel bent 3	80°				
*(LT HX	Chisel bent 30°	0,8 mm	0,4 mm	18,0 mm	005 44 420 99
*		LT ALX	Chisel bent 30°	1,6 mm	0,7 mm	18,0 mm	005 44 443 00
Part .	<u>Ψ</u>	LT BX	Chisel bent 30°	2,4 mm	0,8 mm	18,0 mm	005 44 442 00
_	_	Chisel bent 3	80°				
		LT AX	Chisel bent 30°	1,6 mm	0,8 mm	13,5 mm	005 44 427 00
\							
		Round slim					
a——		LT 1S	Round slim	Ø 0,2 mm		15,0 mm	005 44 436 99
		LT 1SA	Round slim	Ø 0,5 mm		16,0 mm	005 44 488 99
		Round					
	- <u>A</u> -	LT 1	Round	Ø 0,25 mm		14,0 mm	005 44 435 99
		LT 1A	Round	Ø 0,5 mm		14,0 mm	005 44 489 99
		LT AS	Round	Ø 1,6 mm		13,5 mm	005 44 404 00
		LT CS	Round	Ø 3,2 mm		13,5 mm	005 44 411 00
		Round slim b	ent 30°				
		LT 1SLX	Round slim bent 30°	Ø 2,0 mm	Ø 0,4 mm	20,5 mm	005 44 426 99

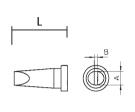
LT Soldering Tips

Soldering Tips for WP 80, WSP 80, FE 75 and MPR 80

	Model	Description	Width A	Thickness B	max. Length L	Order No.
L _	Round b	ent 30°				
	LT 4X	Round bent 30°	Ø 1,2 mm	0,4 mm	16,5 mm	005 44 428 00
	LT 1X	Round bent 30°	Ø 0,4 mm		12,5 mm	005 44 425 99
	Round s	loped 45° slim				
	LT 4	Round sloped 45° slim	Ø 1,2 mm		15,0 mm	005 44 421 00
	Round s	loped 45°				
	LT F	Round sloped 45°	Ø 1,2 mm		13,5 mm	005 44 408 00
	Round s	loped 45° long				
_ <u>A</u>	LT BB	Round sloped 45° long	2,4 mm	4,0 mm	18,0 mm	005 44 444 00
	LT CC	Round sloped 45° long	3,2 mm	6,0 mm	18,0 mm	005 44 445 00
					-1-	
	Concial	long				
	LT 1L	Concial long	Ø 0,2 mm		26,4 mm	005 44 423 99
	LT S	Concial long	Ø 0,4 mm		21,0 mm	005 44 406 99
	Conical	long bent				
	LT 1LX	Conical long bent	Ø 0,2 mm		26,4 mm	005 44 424 99
A						
	Gull wir	ng 45°				
	LT GW	Gull wing 45°	Ø 2,3 mm	3,2 mm	18,8 mm	005 44 410 00
	LIOW	oun wing to	2 2,0 11111	0,2 11111	10,0 11111	000 11 110 00
	Measuri	na tin				
			~ ~ F		40.0	005 44 447 00
	LI Meas	uring tip for thermo element	Ø 0,5 mm		13,0 mm	005 44 416 00
	Screw in	·				
	LT Screw	in tip with M4 outside thread			8,0 mm	005 44 449 99



Soldering Tips for high melting solder WP 80, WSP 80, FE 75 and MPR 80



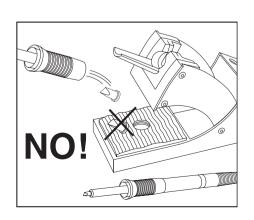
430 99
431 99
432 99
483 00

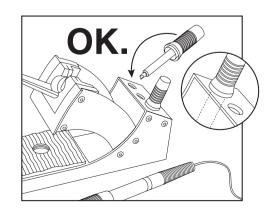
[•] HPB solder = solder with high consumption of lead for special high melting applications

Barrel for soldering iron WP 80 for quick exchange of hot soldering tips

Order No.: 005 87 448 46 barrel long 55 mm

Order No.: 005 87 448 45 barrel short 40 mm







Hot Air



Fume Extraction



BGA/QFP Repair



Desoldering & Rework Stations



Soldering Stations



Erem

For more information please contact us

Distributed by:		



Campbell® Caulk Master® Crescent® Diamond® Erem® Kahnetics® Lufkin® Nicholson® Plumb® H.K.Porter® Weller® Wire-Wrap® Wiss® Xcelite®

Weller is a registered trademark and registered design of Cooper Industries Inc.

Copper Tools GmbH Carl-Benz-Str. 2 74354 Besigheim Tel: (07143) 580-0 Fax: (07143) 580-108

Cooper Tools S.A.S 25 Rue Maurice Chevalier BP 46 77832 Ozoir-la-Ferrière Cedex Tel: (01) 60.18.55.40 Fax: (01) 64.40.33.05 G R E A T B R I T A I N
Cooper Tools
A Division of Cooper (GB) Ltd.
4th Floor Pennine House
Washington, Tyne & Wear
NE37 1LY
Tel: (0191) 419 7700
Fax: (0191) 417 9421

Cooper Italia S.r.I. Viale Europa 80 20090 Cusago (MI) Tel: (02) 9033101 Fax: (02) 90394231 S W I T Z E R L A N D **Erem S.A.** Rue de la Roselière 8 1400 Yverdon les Bains Tel: (024) 426 12 06 Fax: (024) 425 09 77