Tectonic

TEBM65C20F-4 Data Sheet

TEBM65C20F-4 Balanced Mode Radiator



Features

- Full range: 60Hz 20kHz
- Extremely wide directivity; 180°
- Nominal Impedance: 4 Ω
- Diameter: 108mm (max OD)
- Depth: 57mm
- Mass: 685g

Applications

- Home theatre systems
- Wireless speakers
- Sound bars
- Hi-Fi systems

Parameters

Description

The TEBM65C20F-4 Balanced-Mode Radiator (BMR) is an audio drive unit with an extended frequency response and wide directivity compared with a conventional drive unit. It combines the benefits of Tectonic bending-wave technology and pistonic modes of operation. It is ideally suited for compact audio applications that require a fullrange, high performance acoustic solution. It features an advanced ferrite motor system for low cost.

An 80hm version is also available.

Parameter	Description	min	typ	max	Units
Re	DC resistance	-10%	3.8	+10%	Ohms
L _e	Inductance (@ 10kHz)	-10%	0.03	+10%	mH
BL	Force factor	-10%	3.75	+10%	Tm
f _s	Resonant frequency	-20%	97	+20%	Hz
SPL	Sound Pressure Level @ 1W, 1m	79	81	82	dB
dDrv	Voice coil diameter	-	25.4	-	mm
M _{ms}	Moving mass	-10%	5.6	+10%	g
C _{ms}	Compliance	-12%	0.47	+12%	mmN ⁻¹
R _{ms}	Suspension Loss	-15%	0.51	-15%	Nsm⁻¹
X _{mech max}	Maximum coil excursion (p-p)	-	10.0	-	mm
Sd	Effective piston area	-	37.2	-	CM ²
V _{AS}	Equivalent volume	-	0.99	-	L
Q _{ms}	Mechanical quality factor	-15%	7.00	+15%	
Q _{es}	Electrical quality factor	-15%	0.94	+15%	
Q _{ts}	Total quality factor	-20%	0.83	+20%	

Operating conditions

Condition	Value	
Power handling (continuous, weighted pink noise)	30W	
Burst power handling (weighted pink noise)	>60W	
Operating temperature range	-20 to 55° C	
Audio frequency range	60Hz to 20kHz	

Measured Response – on axis SPL

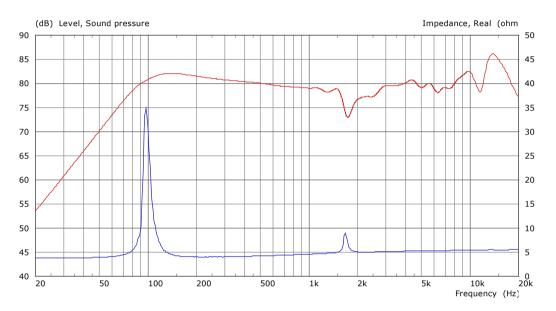
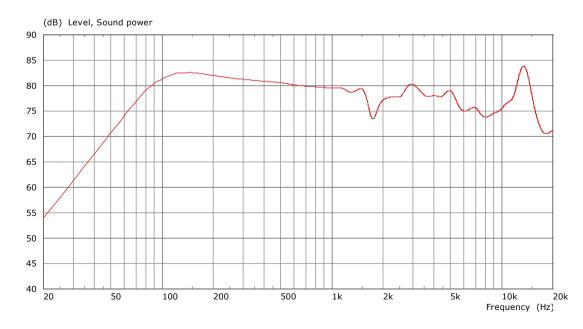
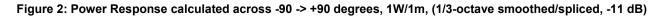


Figure 1: Red: on-axis SPL at 1W/1m (1/3-octave smoothed/spliced anechoic measurement) Blue: Impedance

Measured Response - adjusted power response over frontal hemisphere





Outline Drawing

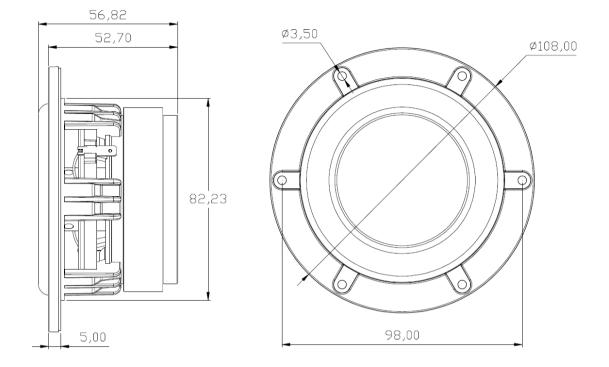


Figure 3: Nominal dimensions

Disclaimer: The information in this Data Sheet is subject to change without notification. Please see <u>www.tectonicaudiolabs.com</u> for Terms and Conditions of Sale