Multi-tube Holder

Series TM

Easy arrangement of tubing

Easy loading and firm holding of tube

Possible to separate options depending on number of connecting tubes

Use of flame resistance resin (V-0)



Applicable Tubing

Tube material	Nylon, Soft nylon, Polyurethane
Tube O.D.	ø4, ø6, ø8, ø10, ø12

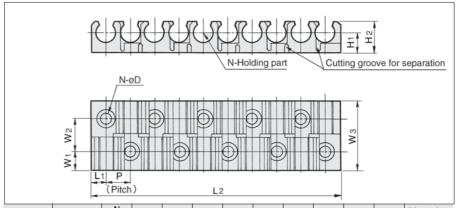
Model

Dowt No.	No. of connecting tubes (MAX.				
Part No.	6	8	12		
TM-04			•		
TM-06			•		
TM-08		•			
TM-10	•				
TM-12	•				
	TM-06 TM-08 TM-10	Part No. 6 TM-04 TM-06 TM-08 TM-10	Part No. 6 8 TM-04 TM-06 TM-08 TM-10		

Specifications

Ambient temperature	–20 to 60°C				
Material	Flame resistance polypropylene (UL-94 standard, V-0)				
Colour		Black			
	For mounting Cross recessed head countersunk tapping screw (Black zinc chromate treatment				
Accessories	Part No.	(Nominal X Length)	tubings		
	TM-04	2 X 6			
	TM-06	2.6 X 8			
	TM-08	2.0 / 0	4		
	TM-10	3 X 8			
	TM-12	5,70			

Multi-tube Holder/Dimensions




Tube O.D. (mm)	Model	N (No. of holding parts)		L1	L2	W1	W2	Wз	H1	H2	øD	Mounting screw Nominal X Length
4	TM-04	12	6	3.25	72.5	4.5	8	17	5	7.5	2.2	2 X 6
6	TM-06	12	7.5	4.5	91.5	5.5	10	21	6.5	10	2.8	2.6 X 8
8	TM-08	8	9.5	5.5	77.5	6	11	23	7.5	12	2.8	2.6 X 8
10	TM-10	6	12.5	7.5	77.5	6.5	12	25	8.8	14.3	3.2	3 X 8
12	TM-12	6	15	9	93	6.5	12	25	9.8	16.3	3.2	3 X 8

How to Use

Caution

①Cut the multi-tube holder depending on number of tubes to be connected.

<Cutting method>



- ②Install the multi-tube holder to equip-ment by use of the phillips head recessed, countersunk tapping screw.
- ③Lay the tube across the gripper and push on the tube.
- ④For removing the tubes, pull up the tubes from the gripper.

Multi-holder

Series TMA

Can be used to secure the KE□seriesexhaustvalvewith One-touch fitting

One-touch fitting can also be secured.

Union tee: KQT Elbow: KQL Straight: KQH

Depending on the number of holders required, they canbeseparatedasdesired (align the cutter with the cutting groove and cut the holder)



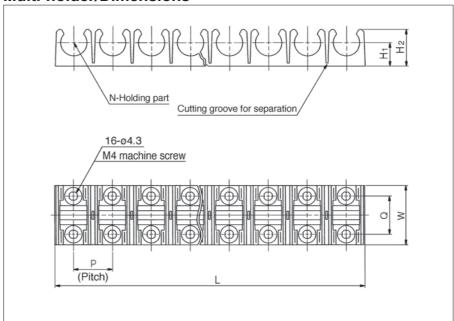
Specifications

Ambient temperature (°C)	−20 to 60°C
Material	Flame resistance polypropylene (UL-94 standard V-0)
Colour	Black

Model

model						
Model	Number of Applicable		Appli	cable one touch	fitting	
iviouei	tubes	exhaust valve	Union tee	Union elbow	Straight union	
TMA-04	10	-	KQT06-00A	KQL06-00A	KQH06-00A	
TMA-06	8	KEA06	KQT08-00A	KQL08-00A	KQH08-00A	
TIVIA-UO	0	KEB06	KQ100-00A	KGLU6-UUA	KUHU8-UUA	
		KEA08				
TMA-08	8	KEB08	KQT10-00A	KQL10-00A	KQH10-00A	
		KEC-02				
TMA-10	6	KEA10	KQT12-00A	KQL12-00A	KQH12-00A	
TIVIA-TU	0	KEB10	KQ112-00A	KGL12-00A	KQH12-00A	
		KEA12				
TMA-12	6	KEB12	_	_	_	
		KEC-03				

Multi-holder/Dimensions

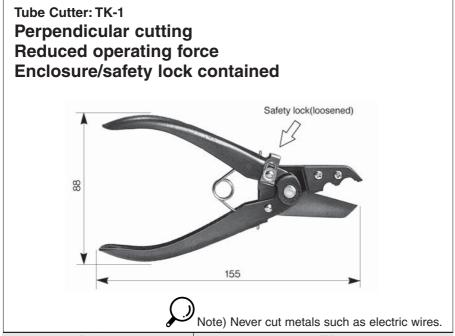


Tube O.D. (mm)	Model	Р	L	W	H1	H2	Q
4	TMA-04	16.1	160	26	10.2	15.5	17.5
6	TMA-06	19	151	28	11.4	17.9	18.6
8	TMA-08	21.7	172.5	31.8	12.6	20.3	18.6
10	TMA-10	25.4	151.2	35	15	24.3	22
12	TMA-12	28.1	167.3	37	16.2	26.7	22

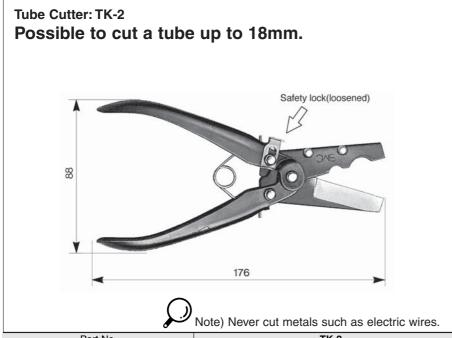
Accessories/Tools

Tube Cutter

Series TK



Part No.	TK-1
Tube material	Nylon, soft nylon, polyurethane, and other soft plastic tube
Tube O.D.	13mm or less
Weight	140g

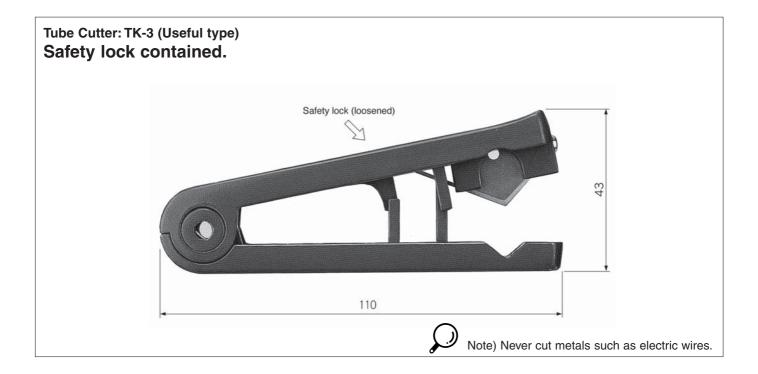


Part No.	TK-2
Tube material	Nylon, soft nylon, polyurethane, and other soft plastic tube
Tube O.D.	18mm or less
Weight	140g

Accessories/Tools

Tube Cutter

Series TK



Part No.	TK-3
Tube material	Nylon, soft nylon, polyurethane, and other soft plastic tube
Tube O.D.	12mm or less
Weight	32g

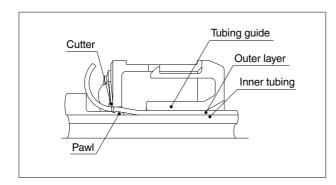
Double Layer Tubing Stripper

Series TKS

Allows easy stripping of the outer layer from double layer tubing.

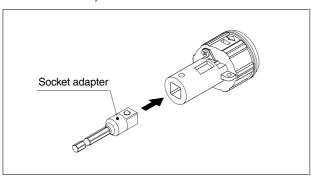
Able to strip without damaging the inner tubing

The outer tubing can be stripped without damaging the inner tubing because a pawl is inserted between the inner and outer tubing layers.



Can be attached to tools

Stripping work can be automated by attaching to an air driver, etc.



Variations

Model	Tip	Applicable tubing *	Dime	Weight			
iviodei	colour	Applicable lubing	D1	D2	L	g	
TKS-06	Orange	TRB0604, TRBU0604		16	- 58	45	
TKS-08	Yellow	TRB0806, TRBU0805	25	18	36	45	
TKS-10	Blue	TRB1075, TRBU1065	35	20	62	F0	
TKS-12	Green	TRB1209, TRBU1208	22		02	50	

* Inner tubing material/TRB: Nylon, TRBU: Polyurethane



⚠ Caution

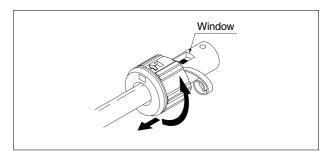
Do not use to strip covering materials from electrical wires, etc.

Adjustment of cutter and stripping length is unnecessary

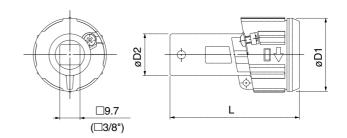
A constant stripping length is always possible due to the fixed cutter with angle that cuts until the tubing reaches the end surface inside the stripper.

Removal of stripped tubing is unnecessary

Since the stripped tubing is discharged to the outside, no additional labor is required to remove it.



 Even double layer polyurethane tubing (series TRBU) which is highly adhesive to the external layer can be stripped easily.





Accessories/Tools Tube Releasing Tool

Series TG

- For loading and unloading of tubes for One-touch fittings mounted in a narrow space or on manifolds.
- ●Easy one-hand operation
- •Available for two sizes of applicable tubes. Easy exchange with one hand.



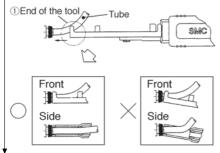
Part No.	Tube size		Tube material	Color	Weight
TG-1	Metric size	ø4, ø6	Nylon, Soft nylon,	Blue	224
TG-2	Inch size	ø 1/8", ø 1/4"	Polyurethane	Red	33g

How to Use

△ Caution

Process

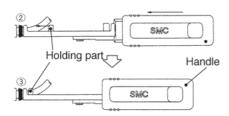
1) Put the end of tool into the release button parallel to the tube.



After inserting, grasp the handle tightly and insert the end of the tubing to the stroke end.

Note) Insert firmly to guard against accidental tube release.

3 After inserting end of tube, relax your grip on the tool. Returning force of spring releases the tube.



Size change

Push both sides at once to release. Reverse and fix at the same position as before. Applicable tube size is indicated on the back side.

