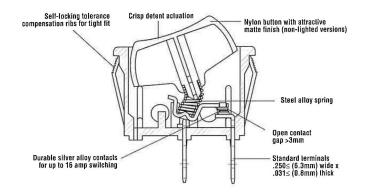
Single-Pole Rocker Switch **TR** Series





Features

- 16A switching in 1mm wide package •
- Lighted and non-lighted •
- Maintained action and momentary •
- Mechanical life: min. 10,000 operations •

Electrical Ratings						
			Electrical Life at Rated Load			
Switch Series	EN61058 Rating	UL1054 Rating	According to VDE (Min. Operations)	According to UL (Min. Operations)		
TR	16(4)A, 250V~, T85/55	16A, 125/250VAC; 1/4HP, 3/4HP 250VAC	10,000	6,000		

Electrical Specifications		Material Specifications	
Ratings:	16A, 125/250VAC; 1/4HP; 3/4HP 250VAC (cULus) 16(4)A, 250V~ T85/55 (VDE)	Actuator (non-lighted): (lighted): Base:	Nylon 66 94V-2 Polycarbonate Nylon 66 94V-2
Dielectric Strength:	1000VAC for 1 minute	Spring:	Steel Wire
Insulation Resistance:	100M ohms min at 500VDC	Contacts:	Silver Alloy
Initial Contact Resistance:	0.020 ohms max	Movable Arm:	Silver-Plated Copper Alloy
Temperature Range:	-20°C to + 85°C VDE	Terminals:	Tin-Plated Copper Alloy

RoHS Compliant UL File No: E23301

Specifications subject to change without notice.







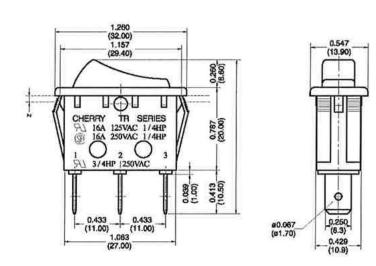


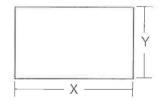




Single-Pole Rocker Switch

Dimensions inches (mm)



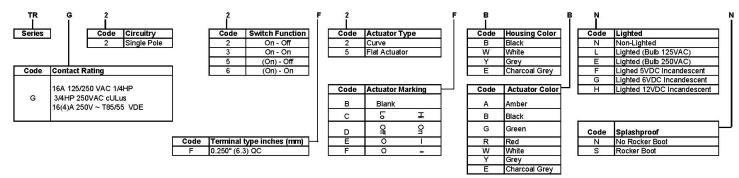


Z = Panel Thickness

Recommended Panel Cut-Out Dimensions Inches (mm)

Dim, Y
0.433 (11.00)
0.433 (11.00)
0,433 (11.00)

Ordering Information



Examples of Common Part Numbers and Descriptions inches (mm)



The manufacturer accepts no liability for errors or non-availability, and reserves the right to change specifications without prior notice.

Technical data relates to product specifications only. Features may differ from those described. Only drawings combined with product specifications shall be deemed binding.

© 2007 ZF Electronics Corporation Last Updated: 10/01/12

