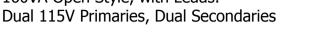
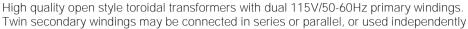
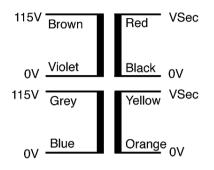


Toroidal Transformer Data Sheet

160VA Open Style, with Leads.







Primary 2x115V @ 50-60Hz Suitable for Series/Parallel connection

Secondary: 2 x Vsec @ 80VA Each Suitable for Series/Parallel connection



talema

RS Part No.	Nuvotem Part Number	Full Load Vsec [V]	Rated Current per Sec [A]	No Load Vsec [V]	DC Resistance [Ohms] @ 25'C	DEKRA Certificate
257-5130	91245-P2S2	2 x 12	6.667	2 x 13.26	2 x 0.0909	2161054.01
257-5146	91246-P2S2	2 x 15	5.333	2 x 16.63	2 x 0.1469	2161054.01
257-5168	91247-P2S2	2 x 18	4.444	2 x 19.79	2 x 0.1974	2161054.01
257-5174	91248-P2S2	2 x 25	3.200	2 x 27.31	2 x 0.3772	2161054.02
257-5180	91249-P2S2	2 x 30	2.667	2 x 32.86	2 x 0.5638	2161054.02
257-5196	91250-P2S2	2 x 55	1.455	2 x 60.17	2 x 1.8566	2161054.02

Primary Winding Input Voltage Range: Series: 207V-253V (230V±10%) @ 50/60Hz

Parallel: 103.5V-126.5V (115V±10%) @ 50/60Hz

DC Resistance @ 25'C = Approx 5 Ohms each

Losses Iron Losses 0.93 Watts approx

Copper Losses 18.0 Watts approx

Winding Wire (Primary & Secondary) Temperature Class Class H (180'C)

Insulation between input and output Class B (130'C) Connection lead insulation Class A (105'C)

Standards Approved to UL506 & UL5085 : File E215495

Approved to EN61558: DEKRA Certificates 2161054.01 and 2161054.02 (see table above)

Conforms to EN60065, VDE0550, BS415.

Physical Data Approximate Dimensions 105mm* Diameter

Height 42mm

* Measured away from leadout bulge; Allow extra 4mm at leads.

Approximate Weight 1.50 Kg

Terminations Solid copper conductors (extension of winding wire), Primary

insulated over their entire length with 105°C PVC tubing. Double-insulated over entire length with 105°C PVC tubing.

150mm Long, 10mm tinned ends.

Secondary Solid copper conductors (extension of winding wire),

insulated over their entire length with 105°C PVC tubing.

150mm Long, 10mm tinned ends.

Mounting Hardware Each transformer is supplied with a mounting kit, comprising:

Neoprene Insulating disc 2 pieces Dished Steel Washer 1 piece 1 piece Bolt M6x60mm Slotted Pan-Head Washer M6 Plain 1 piece Nut M6 Hex 1 piece