

Current Sense / Low Frequency Transformers

CSE184L


Description:

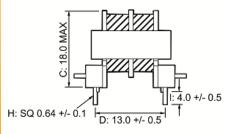
Triad's low frequency current sense transformers are designed to monitor current from 0.1 to 1 ampere at frequencies from 50 Hz to 400 Hz.

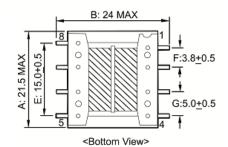
Electrical Specifications at 25° C:

Turns ratio: Primary to sense 1: 16.67 Suggested burden resistor: 60Ω Typical output: 110mV/Amp Primary DCR: 125 mΩ maximum Sense DCR: 23 Ω maximum Operating Temperature: -30°C to 95°C Storage Temperature: -50°C to 125°C Maximum input: 1Arms, 0-240VAC circuit Maximum output voltage: 4.0Vrms. Burden resistor value must be selected to not exceed this voltage.

Response Curve:







Construction:

These transformers are provided with Recognized Component electrical insulation system (OBJY2), Class 130 (B), designated "B3". Products are designed, built and 100% tested for a hi-pot of 2500V, winding to winding and 1250V, winding to core.

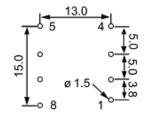
Agency Files:

UL file E50476 - Electrical Insulation Systems, Class "B3", 130C

RoHS Compliance: As of manufacturing date February 2005, all standard products meet the requirements of 2011/65/EU, known as the RoHS initiative.

*Upon printing, this document is considered "uncontrolled". Please contact Triad Magnetics website for the most current version. For soldering and washing information please see http://www.triadmagnetics.com/fag.html

web:www.TriadMagnetics.com Phone 951-277-0757	460 Harley Knox Blvd. Perris, California 92571	Publish Date: June 8, 2016
Fax 951-277-2757		



PC BOARD LAYOUT 2 8 SECONDARY PRIMARY - 5 з SCHEMATIC