

# ROHM USB Type-C Power Delivery

## Evaluation Board Manual

## BM92A56MWV-EVK-001

Ver.1.00 Date:03-Mar,2017



### Introduction

This board is dedicated to supplying power with USB Type-C Power Delivery, and voltage profile (PDO) is 5V, 9V, 12V, 15V, 20V.

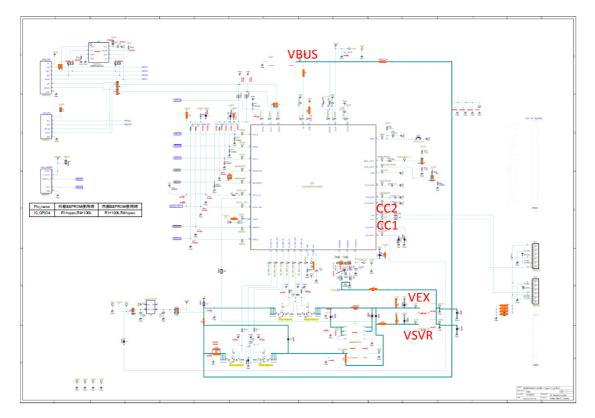
If you want to check the operation of Power Delivery, please prepare capable of receiving power USB Type-C Power Delivery device and USB Type-C dedicated cable.

Please use selling separately "BM92A12MWV-EVK-001 (20V)", "BM92A13MWV-EVK-001 (15V)" and "BM92A14MWV-EVK-001 (9V)" for capable of receiving power USB Type-C Power Delivery device.



Figure 1. Evaluation Board Photo





### **Evaluation Board Circuit and Pin Explanation**

Figure 2. Evaluation Board Circuit






Figure3. Evaluation Board Photo

- VEX pin : 5V voltage input pin. Although it is named VEX pin on the board, it is connected to the VSVR pin of the PDIC.
- VSVR pin : 5V or 9V or 12V or 15V or 20V voltage input pin. Although it is named VSVR pin on the board, it is connected to the VEX pin of the PDIC.
- CC1,CC2 pin : You can monitor the communication waveform (BMC waveform) with USB
   Power Delivery.
- VBUS pin : It is connected to VB pin of PDIC and VBUS pin of Type-C Receptacle. You can
  monitor the VBUS voltage to power the Sink side.



#### How to use and evaluate

1. Please input 5V to VEX pin and 5V or 9V or 12V or 15V or 20V to VSVR pin of this board.




Figure 4. Evaluation Board Photo

2. Please connect to capable of receiving power USB Type-C Power Delivery device with Type-C dedicated cable.

The following is a picture connected to the selling separately BM92A15MWV-EVK-001.



Figure 5. Device connection photo using Type-C cable



### Power Delivery Operating Waveform

When connecting this board (Source side) and power receiving device (Sink side) using Type-C dedicated cable, the Source side detects the Sink side and outputs 5V voltage to the VBUS pin. After outputting 5V voltage on the Source side, it communicates with the Type-C controller IC in the dedicated cable to acquire cable information.

After communicating with the cable on the Source side, the Source side transmits its own power profile information to the Sink side. (Source Capability)

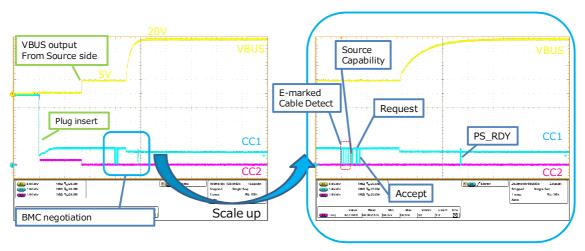
The Sink side requests an appropriate voltage from the power profile to the Source side. (Request)

In response to the Sink side voltage request, if the Source side is able to deal with it, notifies the Sink side that it acknowledged. (Accept)

The Source side outputs the requested voltage to the VBUS pin.

After outputting the required voltage, the Source side notifies the Sink side that the requested voltage has been output. (PS\_RDY)

After confirming the requested voltage, the Sink side turns on the FET switch on the VBUS line.



• 20V negotiation waveform (Board VSVR voltage:20V)

Figure6. Power Delivery negotiation waveform



### **Evaluation Board Layout**

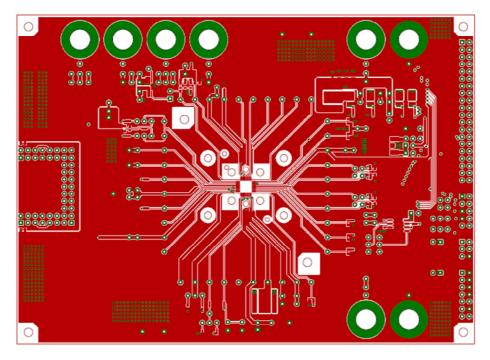


Figure7. Top Layer Layout




Figure8. Second Layer Layout



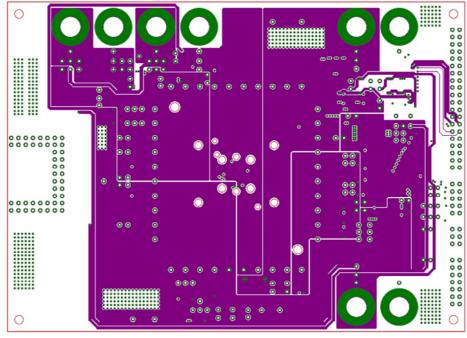


Figure9. Third Layer Layout

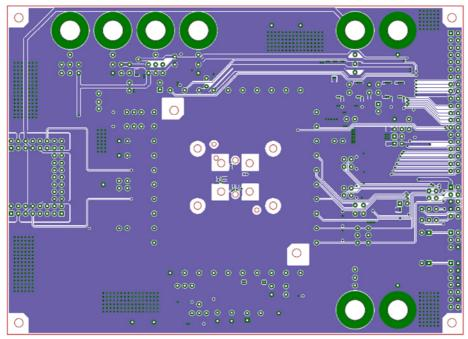


Figure10. Bottom Layer Layout

	Notes
1)	The information contained herein is subject to change without notice.
2)	Before you use our Products, please contact our sales representative and verify the latest specifica- tions :
3)	Although ROHM is continuously working to improve product reliability and quality, semicon- ductors can break down and malfunction due to various factors. Therefore, in order to prevent personal injury or fire arising from failure, please take safety measures such as complying with the derating characteristics, implementing redundant and fire prevention designs, and utilizing backups and fail-safe procedures. ROHM shall have no responsibility for any damages arising out of the use of our Poducts beyond the rating specified by ROHM.
4)	Examples of application circuits, circuit constants and any other information contained herein are provided only to illustrate the standard usage and operations of the Products. The peripheral conditions must be taken into account when designing circuits for mass production.
5)	The technical information specified herein is intended only to show the typical functions of and examples of application circuits for the Products. ROHM does not grant you, explicitly or implicitly, any license to use or exercise intellectual property or other rights held by ROHM or any other parties. ROHM shall have no responsibility whatsoever for any dispute arising out of the use of such technical information.
6)	The Products specified in this document are not designed to be radiation tolerant.
7)	For use of our Products in applications requiring a high degree of reliability (as exemplified below), please contact and consult with a ROHM representative : transportation equipment (i.e. cars, ships, trains), primary communication equipment, traffic lights, fire/crime prevention, safety equipment, medical systems, servers, solar cells, and power transmission systems.
8)	Do not use our Products in applications requiring extremely high reliability, such as aerospace equipment, nuclear power control systems, and submarine repeaters.
9)	ROHM shall have no responsibility for any damages or injury arising from non-compliance with the recommended usage conditions and specifications contained herein.
10)	ROHM has used reasonable care to ensure the accuracy of the information contained in this document. However, ROHM does not warrants that such information is error-free, and ROHM shall have no responsibility for any damages arising from any inaccuracy or misprint of such information.
11)	Please use the Products in accordance with any applicable environmental laws and regulations, such as the RoHS Directive. For more details, including RoHS compatibility, please contact a ROHM sales office. ROHM shall have no responsibility for any damages or losses resulting non-compliance with any applicable laws or regulations.
12)	When providing our Products and technologies contained in this document to other countries, you must abide by the procedures and provisions stipulated in all applicable export laws and regulations, including without limitation the US Export Administration Regulations and the Foreign Exchange and Foreign Trade Act.
13)	This document, in part or in whole, may not be reprinted or reproduced without prior consent of ROHM.



Thank you for your accessing to ROHM product informations. More detail product informations and catalogs are available, please contact us.

## ROHM Customer Support System

http://www.rohm.com/contact/